

BERKELEY CITY COUNCIL BUDGET & FINANCE COMMITTEE SPECIAL MEETING

Thursday, May 4, 2023 9:00 AM

2180 Milvia Street, 1st Floor – Cypress Room

Committee Members:

Mayor Jesse Arreguin, Councilmembers Rashi Kesarwani and Kate Harrison Alternate: Councilmember Sophie Hahn

This meeting will be conducted in a hybrid model with both in-person attendance and virtual participation. For in-person attendees, face coverings or masks that cover both the nose and the mouth are encouraged. If you are feeling sick, please do not attend the meeting in person.

Remote participation by the public is available through Zoom. To access the meeting remotely using the internet: Join from a PC, Mac, iPad, iPhone, or Android device: Use URL - <u>https://cityofberkeley-info.zoomgov.com/j/1613420519</u>. If you do not wish for your name to appear on the screen, then use the drop down menu and click on "rename" to rename yourself to be anonymous. To request to speak, use the "raise hand" icon on the screen. To join by phone: Dial **1-669-254-5252 or 1-833-568-8864 (Toll Free)** and Enter Meeting ID: **161 342 0519.** If you wish to comment during the public comment portion of the agenda, press *9 and wait to be recognized by the Chair.

To submit a written communication for the Committee's consideration and inclusion in the public record, email <u>policycommittee@berkeleyca.gov</u>.

Written communications submitted by mail or e-mail to the Budget & Finance Committee by 5:00 p.m. the Friday before the Committee meeting will be distributed to the members of the Committee in advance of the meeting and retained as part of the official record.

AGENDA

Roll Call

Public Comment on Non-Agenda Matters

Minutes for Approval

Draft minutes for the Committee's consideration and approval.

1. Minutes – April 20, 2023 (special) and April 27, 2023 (regular)

Committee Action Items

The public may comment on each item listed on the agenda for action as the item is taken up. The Chair will determine the number of persons interested in speaking on each item. Up to ten (10) speakers may speak for two minutes. If there are more than ten persons interested in speaking, the Chair may limit the public comment for all speakers to one minute per speaker.

Following review and discussion of the items listed below, the Committee may continue an item to a future committee meeting, or refer the item to the City Council.

 Measure T1 Funding Gap (Item contains supplemental material) From: City Manager Recommendation: Receive a presentation on Measure T1 Phase 2 Project funding recommendations and update on the City's capital improvement projects, and provide direction to staff. Financial Implications: See report Contact: Sharon Eriedrichsen, Budget Manager (510) 981-7000: Scott Ferris, Parks

Contact: Sharon Friedrichsen, Budget Manager, (510) 981-7000; Scott Ferris, Parks, Recreation and Waterfront, (510) 981-6700; Liam Garland, Public Works, (510) 981-6300

3. Second Amendment to the FY 2023 Annual Appropriations Ordinance (Item contains supplemental material)

From: City Manager

Recommendation: Receive a report on the City's second amendment to the FY 2023 Annual Appropriations Ordinance and provide comment to staff prior to the report being submitted for the May 9, 2023 Council meeting.

Financial Implications: See report

Contact: Sharon Friedrichsen, Budget Manager, (510) 981-7000

4. FY 2024 Mid-Biennial Budget Update (Item contains supplemental material) From: City Manager

Recommendation: Receive a presentation on the FY 2024 Mid-Biennial Budget Update and provide direction.

Financial Implications: See report

Contact: Sharon Friedrichsen, Budget Manager, (510) 981-7000

Committee Action Items

 Measure P FY 24 Mid-Biennial Update (Item contains supplemental material) From: City Manager Recommendation: Receive a presentation on recommended changes to the Measure P program budget for FY 2024 and provide direction. Financial Implications: See report Contact: Peter Radu, City Manager's Office, (510) 981-7000

Unscheduled Items

These items are not scheduled for discussion or action at this meeting. The Committee may schedule these items to the Action Calendar of a future Committee meeting.

6. Additional Allocation of Measure P Funding to "Step Up Housing" Project From: Councilmember Bartlett (Author), Councilmember Wengraf (Co-Sponsor), Councilmember Kesarwani (Co-Sponsor) Referred: August 3, 2022

Due: May 31, 2023

Recommendation: Adopt a resolution allocating an additional \$114,660 per year for 10 years, from Measure P transfer tax receipts to support the increased costs for the lease and operation of a new permanent supportive housing project for the unhoused at the Step-Up Housing Project at 1367 University Avenue. In addition, refer to the next meeting of the Budget and Finance Policy Committee to confirm the availability of requested funding.

On August 3, 2022, the City Council adopted Resolution No. 70,491-N.S. as amended and referred to the Budget & Finance Committee to consider future General Fund needs for this project and confirm availability of funds for the operating budget.

Financial Implications: See report

Contact: Ben Bartlett, Councilmember, District 3, (510) 981-7130

7a. Recommendation for RV Lot and Waste Management on Streets for RVs From: Homeless Services Panel of Experts Referred: April 11, 2023

Due: September 26, 2023

Recommendation: The Homeless Services Panel of Experts recommends to Council that they refer to staff to expedite all efforts to identify a location for another RV lot(s) to take the place of the now closed SPARK lot at 742 Grayson and that the new lot identified require mandatory safety inspections and fire extinguishers to be provided. The Homeless Services Panel of Experts further recommends that Council refer to staff to develop a waste management plan to be implemented for RVs currently on the streets.

Financial Implications: See report

Contact: Josh Jacobs, Commission Secretary, (510) 981-5400

7b. Companion Report to Recommendation for RV Lot and Waste Management on Streets for RVs

From: City Manager Referred: April 11, 2023

Due: September 26, 2023

Recommendation: Refer the Homeless Services Panel of Experts' recommendation to identify and expedite a new safe RV parking location/program and develop a waste management plan for RVs on the streets to the Budget and Finance Policy Committee for consideration alongside all other homeless services priorities in the budget process.

Financial Implications: See report Contact: Peter Radu, City Manager's Office, (510) 981-7000

8a. Referral of two health educator positions to the COB FY 2024 budget process From: Peace and Justice Commission Referred: April 11, 2023

Due: September 26, 2023

Recommendation: Refer to the budget process a request for estimated \$150,000 annually, beginning in FY 2024 or as early as the AAO #2 process in spring 2023, for staffing, materials, and supplies to be able to more broadly and flexibly conduct health education, prevention, and outreach to reduce health disparities, as proposed by the Peace and Justice Commission.

Financial Implications: See report Contact: Okeya Vance-Dozier, Commission Secretary, (510) 981-7100

8b. Companion Report: Referral of two health educator positions to the COB FY 2024 budget process

From: City Manager

Referred: April 11, 2023

Due: September 26, 2023

Recommendation: Refer to the Peace and Justice Commission's request for \$150,000 annually for staffing, materials, and supplies for health education and outreach to the Budget and Finance Policy Committee for further deliberation. **Financial Implications:** None Contact: Peter Radu, City Manager's Office, (510) 981-7000

9. Investment Report Update - Investment Policies of Other Jurisdictions From: City Manager

Contact: Henry Oyekanmi, Finance, (510) 981-7300

10. COVID-19 Emergency Rental Assistance; Presentation from the Eviction Defense Center From: City Manager

Contact: Lisa Warhuus, Health, Housing, and Community Services, (510) 981-5400

11. Russell Street Residence Update

From: City Manager Recommendation: Receive a presentation on funding options to support the requisition of the Russell Streets Residence and provide direction to staff. **Financial Implications:** See report Contact: Lisa Warhuus, Health, Housing, and Community Services, (510) 981-5400

12. Accept the Risk Analysis for Long-Term Debt (Bonding Capacity) Report provided by Government Finance Officers Association (Item contains

supplemental material)

From: City Manager Referred: April 26, 2022

Due: May 31, 2023

Recommendation: Accept the report titled 'Risk-Based Analysis and Stress Test of Long-Term Debt Affordability' as provided by the Government Finance Officers Association (GFOA). This report is based on their research and development of a risk-modeling tool to address issuing long-term debt related to City of Berkeley Vision 2050.

On April 26, 2022, the City Council referred this item to the City Manager and Budget & Finance Committee to return to Council with recommendations or analysis on as many of the following items as possible by October 2022, if feasible. 1) Consideration of reserves policies for operational funds other than the General Fund; 2) Potential reduction of the maximum indebtedness rate from 15% of assessed property value down to 4-8% range; 3) A new policy to not incur indebtedness when interest rates go above 5% or a different specific threshold; 4) Tools for increased transparency for taxpayers; 5) Updated report and discussion of pension and healthcare costs; 6) Refer the full Report to the Budget & Finance Committee for consideration.

Financial Implications: None

Contact: Henry Oyekanmi, Finance, (510) 981-7300

Items for Future Agendas

• Requests by Committee Members to add items to future agendas

Adjournment

Written communications addressed to the Budget & Finance Committee and submitted to the City Clerk Department will be distributed to the Committee prior to the meeting.

This meeting will be conducted in accordance with the Brown Act, Government Code Section 54953 and applicable Executive Orders as issued by the Governor that are currently in effect. Members of the City Council who are not members of the standing committee may attend a standing committee meeting even if it results in a quorum being present, provided that the non-members only act as observers and do not participate in the meeting. If only one member of the Council who is not a member of the committee is present for the meeting, the member may participate in the meeting because less than a quorum of the full Council is present. Any member of the public may attend this meeting. Questions regarding this matter may be addressed to Mark Numainville, City Clerk, (510) 981-6900.



COMMUNICATION ACCESS INFORMATION:

This meeting is being held in a wheelchair accessible location. To request a disability-related accommodation(s) to participate in the meeting, including auxiliary aids or services, please contact the Disability Services specialist at (510) 981-6418 (V) or (510) 981-6347 (TDD) at

least three business days before the meeting date. Attendees at public meetings are reminded that other attendees may be sensitive to various scents, whether natural or manufactured, in products and materials. Please help the City respect these needs.

I hereby certify that the agenda for this meeting of the Standing Committee of the Berkeley City Council was posted at the display case located near the walkway in front of the Maudelle Shirek Building, 2134 Martin Luther King Jr. Way, as well as on the City's website, on Friday, April 28, 2023.

Mard Munining

Mark Numainville, City Clerk

Communications

Communications submitted to City Council Policy Committees are on file in the City Clerk Department at 2180 Milvia Street, 1st Floor, Berkeley, CA, and are available upon request by contacting the City Clerk Department at (510) 981-6908 or policycommittee@berkeleyca.gov.

BERKELEY CITY COUNCIL BUDGET & FINANCE COMMITTEE SPECIAL MEETING MINUTES

Thursday, April 20, 2023 10:00 AM

2180 Milvia Street, 6th Floor - Redwood Room

Claremont Conference Room (CR 112), 375 Beale Street, 1st Floor, San Francisco, CA 94105 - Teleconference Location

Committee Members:

Mayor Jesse Arreguin, Councilmembers Rashi Kesarwani and Kate Harrison Alternate: Councilmember Sophie Hahn

This meeting will be conducted in a hybrid model with both in-person attendance and virtual participation. For in-person attendees, face coverings or masks that cover both the nose and the mouth are encouraged. If you are feeling sick, please do not attend the meeting in person.

Remote participation by the public is available through Zoom. To access the meeting remotely using the internet: Join from a PC, Mac, iPad, iPhone, or Android device: Use URL - <u>https://cityofberkeley-info.zoomgov.com/j/1605536147</u>. If you do not wish for your name to appear on the screen, then use the drop down menu and click on "rename" to rename yourself to be anonymous. To request to speak, use the "raise hand" icon on the screen. To join by phone: Dial **1-669-254-5252 or 1-833-568-8864 (Toll Free)** and Enter Meeting ID: **160 553 6147.** If you wish to comment during the public comment portion of the agenda, press *9 and wait to be recognized by the Chair.

To submit a written communication for the Committee's consideration and inclusion in the public record, email <u>policycommittee@cityofberkeley.info</u>.

Written communications submitted by mail or e-mail to the Budget & Finance Committee by 5:00 p.m. the Friday before the Committee meeting will be distributed to the members of the Committee in advance of the meeting and retained as part of the official record.

MINUTES

Roll Call: 10:03 a.m.

Present: Harrison, Arreguín

Absent: Kesarwani

Councilmember Kesarwani arrived at 10:06 a.m.

Public Comment on Non-Agenda Matters: 4 speakers

Minutes for Approval

Draft minutes for the Committee's consideration and approval.

1. Minutes - March 9, 2023

Action: M/S/C (Harrison/Kesarwani) to approve the March 9, 2023 minutes. **Vote:** All Ayes.

Committee Action Items

The public may comment on each item listed on the agenda for action as the item is taken up. The Chair will determine the number of persons interested in speaking on each item. Up to ten (10) speakers may speak for two minutes. If there are more than ten persons interested in speaking, the Chair may limit the public comment for all speakers to one minute per speaker.

Following review and discussion of the items listed below, the Committee may continue an item to a future committee meeting, or refer the item to the City Council.

2. Measure T1 Phase 2 Projects From: City Manager

Recommendation: Receive a presentation on Measure T1 Phase 2 Project funding recommendations and update on the City's capital improvement projects, and provide direction to staff.

Financial Implications: See report

Contact: Scott Ferris, Parks, Recreation and Waterfront, (510) 981-6700 Sharon Friedrichsen, Budget Manager, (510) 981-7000 **Action:** 10 speakers. Presentation made. Discussion held. Item continued to a special meeting on May 4.

3. Second Amendment to the FY 2023 Annual Appropriations Ordinance From: City Manager

Recommendation: Receive a report on the recommended amendments to the FY 2023 Annual Appropriations Ordinance and provide direction. **Financial Implications:** See report Contact: Sharon Friedrichsen, Budget Manager, (510) 981-7000 **Action:** Item continued to a special meeting on May 4.

Committee Action Items

4. Recommendation on Climate, Building Electrification, and Sustainable Transportation Budget Priorities for Fiscal Year 2023 and 2024 From: Energy Commission Referred: November 3, 2022

Due: April 25, 2023 Recommendation: The Energy

Recommendation: The Energy Commission recommends that the Berkeley City Council prioritize and include in the City's budget for the Fiscal Years Ending (FYE) 2023 and 2024 several staff positions, pilot projects, investments in electric vehicles and charging infrastructure, and other measures to ensure that the City's budget is aligned with and provides adequate and needed funding to implement the City's adopted Climate Action Plan, Electric Mobility Roadmap, Building Emissions Saving Ordinance, 2019 ban on gas in new construction, and the Existing Buildings Electrification Strategy.

Financial Implications: See report Contact: Billi Romain, Commission Secretary, (510) 981-7400 **Action:** No action taken.

Unscheduled Items

These items are not scheduled for discussion or action at this meeting. The Committee may schedule these items to the Action Calendar of a future Committee meeting.

5. Investment Report Update - Investment Policies of Other Jurisdictions From: City Manager

Contact: Henry Oyekanmi, Finance, (510) 981-7300

6. Accept the Risk Analysis for Long-Term Debt (Bonding Capacity) Report provided by Government Finance Officers Association From: City Manager Referred: April 26, 2022

Due: May 31, 2023

Recommendation: Accept the report titled 'Risk-Based Analysis and Stress Test of Long-Term Debt Affordability' as provided by the Government Finance Officers Association (GFOA). This report is based on their research and development of a risk-modeling tool to address issuing long-term debt related to City of Berkeley Vision 2050.

On April 26, 2022, the City Council referred this item to the City Manager and Budget & Finance Committee to return to Council with recommendations or analysis on as many of the following items as possible by October 2022, if feasible. 1) Consideration of reserves policies for operational funds other than the General Fund; 2) Potential reduction of the maximum indebtedness rate from 15% of assessed property value down to 4-8% range; 3) A new policy to not incur indebtedness when interest rates go above 5% or a different specific threshold; 4) Tools for increased transparency for taxpayers; 5) Updated report and discussion of pension and healthcare costs; 6) Refer the full Report to the Budget & Finance Committee for consideration.

Financial Implications: None

Contact: Henry Oyekanmi, Finance, (510) 981-7300

7. Additional Allocation of Measure P Funding to "Step Up Housing" Project From: Councilmember Bartlett (Author), Councilmember Wengraf (Co-Sponsor), Councilmember Kesarwani (Co-Sponsor) Referred: August 3, 2022

Referred: August 3, 20

Due: May 31, 2023

Recommendation: Adopt a resolution allocating an additional \$114,660 per year for 10 years, from Measure P transfer tax receipts to support the increased costs for the lease and operation of a new permanent supportive housing project for the unhoused at the Step-Up Housing Project at 1367 University Avenue. In addition, refer to the next meeting of the Budget and Finance Policy Committee to confirm the availability of requested funding.

On August 3, 2022, the City Council adopted Resolution No. 70,491-N.S. as amended and referred to the Budget & Finance Committee to consider future General Fund needs for this project and confirm availability of funds for the operating budget.

Financial Implications: See report

Contact: Ben Bartlett, Councilmember, District 3, (510) 981-7130

8. Fire Department Vacancy and Overtime From: City Manager

Contact: David Sprague, Fire, (510) 981-3473

9a. Recommendation for RV Lot and Waste Management on Streets for RVs From: Homeless Services Panel of Experts Referred: April 11, 2023

Due: September 26, 2023

Recommendation: The Homeless Services Panel of Experts recommends to Council that they refer to staff to expedite all efforts to identify a location for another RV lot(s) to take the place of the now closed SPARK lot at 742 Grayson and that the new lot identified require mandatory safety inspections and fire extinguishers to be provided. The Homeless Services Panel of Experts further recommends that Council refer to staff to develop a waste management plan to be implemented for RVs currently on the streets.

Financial Implications: See report Contact: Josh Jacobs, Commission Secretary, (510) 981-5400

9b. Companion Report to Recommendation for RV Lot and Waste Management on Streets for RVs

From: City Manager Referred: April 11, 2023 Due: September 26, 2023

Recommendation: Refer the Homeless Services Panel of Experts' recommendation to identify and expedite a new safe RV parking location/program and develop a waste management plan for RVs on the streets to the Budget and Finance Policy Committee for consideration alongside all other homeless services priorities in the budget process.

Financial Implications: See report Contact: Peter Radu, City Manager's Office, (510) 981-7000

10a. Referral of two health educator positions to the COB FY 2024 budget process From: Peace and Justice Commission

Referred: April 11, 2023

Due: September 26, 2023

Recommendation: Refer to the budget process a request for estimated \$150,000 annually, beginning in FY 2024 or as early as the AAO #2 process in spring 2023, for staffing, materials, and supplies to be able to more broadly and flexibly conduct health education, prevention, and outreach to reduce health disparities, as proposed by the Peace and Justice Commission.

Financial Implications: See report

Contact: Okeya Vance-Dozier, Commission Secretary, (510) 981-7100

10b. Companion Report: Referral of two health educator positions to the COB FY 2024 budget process From: City Manager Referred: April 11, 2023 Due: September 26, 2023 Recommendation: Refer to the Peace and Justice Commission's request for \$150,000 annually for staffing, materials, and supplies for health education and outreach to the Budget and Finance Policy Committee for further deliberation. Financial Implications: None Contact: Peter Radu, City Manager's Office, (510) 981-7000

Items for Future Agendas

• None

Adjournment

Action: M/S/C (Kesarwani/Harrison) to adjourn the meeting. Vote: Ayes – Kesarwani, Harrison; Noes - None; Abstain - None; Absent – Arreguín.

Adjourned at 12:08 pm.

I hereby certify that the foregoing is a true and correct record of the Budget & Finance Committee meeting held on April 20, 2023.

Sarah K. Bunting, Assistant City Clerk

BERKELEY CITY COUNCIL BUDGET & FINANCE COMMITTEE REGULAR MEETING MINUTES

Thursday, April 27, 2023 10:00 AM

2180 Milvia Street, 6th Floor - Redwood Room

Committee Members:

Mayor Jesse Arreguin, Councilmembers Rashi Kesarwani and Kate Harrison Alternate: Councilmember Sophie Hahn

This meeting will be conducted in a hybrid model with both in-person attendance and virtual participation. For in-person attendees, face coverings or masks that cover both the nose and the mouth are encouraged. If you are feeling sick, please do not attend the meeting in person.

Remote participation by the public is available through Zoom. To access the meeting remotely using the internet: Join from a PC, Mac, iPad, iPhone, or Android device: Use URL https://cityofberkeley-info.zoomgov.com/j/1613406627. If you do not wish for your name to appear on the screen, then use the drop down menu and click on "rename" to rename yourself to be anonymous. To request to speak, use the "raise hand" icon on the screen. To join by phone: Dial 1-669-254-5252 1-833-568-8864 Free) or (Toll and Enter Meeting ID: 161 340 6627. If you wish to comment during the public comment portion of the agenda, press *9 and wait to be recognized by the Chair.

To submit a written communication for the Committee's consideration and inclusion in the public record, email <u>policycommittee@cityofberkeley.info</u>.

Written communications submitted by mail or e-mail to the Budget & Finance Committee by 5:00 p.m. the Friday before the Committee meeting will be distributed to the members of the Committee in advance of the meeting and retained as part of the official record.

MINUTES

Roll Call: 10:04 a.m.

Present: Kesarwani, Harrison, Arreguín

Public Comment on Non-Agenda Matters: 4 speakers

Committee Action Items

The public may comment on each item listed on the agenda for action as the item is taken up. The Chair will determine the number of persons interested in speaking on each item. Up to ten (10) speakers may speak for two minutes. If there are more than ten persons interested in speaking, the Chair may limit the public comment for all speakers to one minute per speaker.

Following review and discussion of the items listed below, the Committee may continue an item to a future committee meeting, or refer the item to the City Council.

 Fire Department Vacancy and Overtime From: City Manager Recommendation: Receive a presentation on Fire Department vacancy and overtime and provide direction. Financial Implications: See report Contact: David Sprague, Fire, (510) 981-3473 Action: 2 speakers. Presentation made and discussion held.

2. Health, Housing, and Community Services (HHCS) Staffing Proposal From: City Manager

Recommendation: Receive a presentation on a proposed HHSC staffing reorganization and provide direction.

Financial Implications: See report

Contact: Lisa Warhuus, Health, Housing, and Community Services, (510) 981-5400 **Action:** 3 speakers. Presentation made and discussion held. M/S/C (Arreguín/Harrison) Supporting the allocation of \$463,242 in the General Fund to implement Phases 1 and 2 of the HHCS/HCS staffing study recommendations and looking at Measure U1 as one of the revenue sources. **Vote:** All Ayes.

3. Measure P FY 24 Mid-Biennial Update

From: City Manager

Recommendation: Receive a presentation on recommended changes to the Measure P program budget for FY 2024 and provide direction. **Financial Implications:** See report Contact: Peter Radu, City Manager's Office, (510) 981-7000 **Action:** Item continued to a special meeting on May 4.

Committee Action Items

- FY 2024 Mid-Biennial Budget Update From: City Manager Recommendation: Receive a presentation on the FY 2024 Mid-Biennial Budget Update and provide direction. Financial Implications: See report Contact: Sharon Friedrichsen, Budget Manager, (510) 981-7000 Action: Item continued to a special meeting on May 4.
- 5. Accept the Risk Analysis for Long-Term Debt (Bonding Capacity) Report provided by Government Finance Officers Association From: City Manager Referred: April 26, 2022

Due: May 31, 2023

Recommendation: Accept the report titled 'Risk-Based Analysis and Stress Test of Long-Term Debt Affordability' as provided by the Government Finance Officers Association (GFOA). This report is based on their research and development of a risk-modeling tool to address issuing long-term debt related to City of Berkeley Vision 2050.

On April 26, 2022, the City Council referred this item to the City Manager and Budget & Finance Committee to return to Council with recommendations or analysis on as many of the following items as possible by October 2022, if feasible. 1) Consideration of reserves policies for operational funds other than the General Fund; 2) Potential reduction of the maximum indebtedness rate from 15% of assessed property value down to 4-8% range; 3) A new policy to not incur indebtedness when interest rates go above 5% or a different specific threshold; 4) Tools for increased transparency for taxpayers; 5) Updated report and discussion of pension and healthcare costs; 6) Refer the full Report to the Budget & Finance Committee for consideration.

Financial Implications: None

Contact: Henry Oyekanmi, Finance, (510) 981-7300 **Action:** Item continued to a future meeting.

These items are not scheduled for discussion or action at this meeting. The Committee may schedule these items to the Action Calendar of a future Committee meeting.

6. Additional Allocation of Measure P Funding to "Step Up Housing" Project From: Councilmember Bartlett (Author), Councilmember Wengraf (Co-Sponsor), Councilmember Kesarwani (Co-Sponsor) Referred: August 3, 2022

Due: May 31, 2023

Recommendation: Adopt a resolution allocating an additional \$114,660 per year for 10 years, from Measure P transfer tax receipts to support the increased costs for the lease and operation of a new permanent supportive housing project for the unhoused at the Step-Up Housing Project at 1367 University Avenue. In addition, refer to the next meeting of the Budget and Finance Policy Committee to confirm the availability of requested funding.

On August 3, 2022, the City Council adopted Resolution No. 70,491-N.S. as amended and referred to the Budget & Finance Committee to consider future General Fund needs for this project and confirm availability of funds for the operating budget.

Financial Implications: See report

Contact: Ben Bartlett, Councilmember, District 3, (510) 981-7130

7a. Recommendation for RV Lot and Waste Management on Streets for RVs From: Homeless Services Panel of Experts Referred: April 11, 2023

Due: September 26, 2023

Recommendation: The Homeless Services Panel of Experts recommends to Council that they refer to staff to expedite all efforts to identify a location for another RV lot(s) to take the place of the now closed SPARK lot at 742 Grayson and that the new lot identified require mandatory safety inspections and fire extinguishers to be provided. The Homeless Services Panel of Experts further recommends that Council refer to staff to develop a waste management plan to be implemented for RVs currently on the streets.

Financial Implications: See report

Contact: Josh Jacobs, Commission Secretary, (510) 981-5400

7b. Companion Report to Recommendation for RV Lot and Waste Management on Streets for RVs

From: City Manager Referred: April 11, 2023

Due: September 26, 2023

Recommendation: Refer the Homeless Services Panel of Experts' recommendation to identify and expedite a new safe RV parking location/program and develop a waste management plan for RVs on the streets to the Budget and Finance Policy Committee for consideration alongside all other homeless services priorities in the budget process.

Financial Implications: See report Contact: Peter Radu, City Manager's Office, (510) 981-7000

8a. Referral of two health educator positions to the COB FY 2024 budget process From: Peace and Justice Commission Referred: April 11, 2023

Due: September 26, 2023

Recommendation: Refer to the budget process a request for estimated \$150,000 annually, beginning in FY 2024 or as early as the AAO #2 process in spring 2023, for staffing, materials, and supplies to be able to more broadly and flexibly conduct health education, prevention, and outreach to reduce health disparities, as proposed by the Peace and Justice Commission.

Financial Implications: See report Contact: Okeya Vance-Dozier, Commission Secretary, (510) 981-7100

8b. Companion Report: Referral of two health educator positions to the COB FY 2024 budget process

From: City Manager

Referred: April 11, 2023 Due: September 26, 2023

Recommendation: Refer to the Peace and Justice Commission's request for \$150,000 annually for staffing, materials, and supplies for health education and outreach to the Budget and Finance Policy Committee for further deliberation. **Financial Implications:** None

Contact: Peter Radu, City Manager's Office, (510) 981-7000

9. Investment Report Update - Investment Policies of Other Jurisdictions From: City Manager

Contact: Henry Oyekanmi, Finance, (510) 981-7300

10. Measure T1 Phase 2 Projects (Item contains supplemental materials) From: City Manager

Recommendation: Receive a presentation on Measure T1 Phase 2 Project funding recommendations and update on the City's capital improvement projects, and provide direction to staff.

Financial Implications: See report

Contact: Scott Ferris, Parks, Recreation and Waterfront, (510) 981-6700 Sharon Friedrichsen, Budget Manager, (510) 981-7000

Second Amendment to the FY 2023 Annual Appropriations Ordinance (Item contains supplemental materials)
 From: City Manager
 Recommendation: Receive a report on the recommended amendments to the FY 2023 Annual Appropriations Ordinance and provide direction.
 Financial Implications: See report
 Contact: Sharon Friedrichsen, Budget Manager, (510) 981-7000

Items for Future Agendas

• None

Adjournment

Action: M/S/C (Arreguín/Kesarwani) to adjourn the meeting. Vote: All Ayes.

Adjourned at 12:24 pm.

I hereby certify that the foregoing is a true and correct record of the Budget & Finance Committee meeting held on April 27, 2023.

Sarah K. Bunting, Assistant City Clerk



Office of the City Manager

To:City Council Budget and Finance Policy CommitteeFrom:Dee Williams-Ridley, City ManagerDate:April 20, 2023

- Submitted by: Sharon Friedrichsen, Budget Manager Scott Ferris, Director, Parks Recreation & Waterfront Liam Garland, Director, Public Works
- Subject: Measure T1 Funding Gap

INTRODUCTION

The purpose of this memo is to help City Council identify funding for the \$5.362M or \$9.062M gap for Measure T1 projects. Included in this document are discussions of existing capital projects funded by General Fund (GF) and T1, borrowing options, GF excess equity, public liability fund and the Capital Improvement Project (CIP) fund. Staff made City Council aware of this gap on January 31, 2023 and City Council referred it to the Budget and Finance Commission.

T1 FUNDING GAP

This T1 funding gap exists because of significant construction cost increases over the last two years and unanticipated costs to the African American Holistic Resource Center (AAHRC), Civic Center Upper Plaza Improvements – Turtle Island Monument (TIM) and the North Berkeley Senior Center (NBSC) projects (see Attachment 1). These increases and unanticipated costs are discussed below.

Construction Cost Increases (\$981,750)

Construction costs have increased 26% over the last two years (2020 – 2022). These increases have required staff to reduce design and construction scopes and identify other funding sources where possible in order to complete many T1 phase 2 (T1P2) projects. Examples of these issues can be seen in the Willard Clubhouse replacement project and the new Ohlone ages 2-5 and 5-12 Playgrounds and Mural Garden project. Less than 16 months ago, the Willard Clubhouse preferred conceptual design was reduced by more than 30% in order to complete the total project with the original T1 budget allocation of \$7M. The construction contract at Ohlone Park, which was recently awarded at City Council in December of 2022, needed an additional \$200,000 (or 10% additional project funding) of PRW CIP funds in order to proceed.

Unfortunately, eight T1P2 projects cannot be reduced in scope, and in fact, need an additional 15% in funding in order to produce a baseline project. This list includes four public restrooms, Marina Docks D&E replacement, the 1947 Center St. building improvements, and two projects at the Corporation Yard. In total, an additional \$981,750 is needed to complete these projects.

North Berkeley Senior Center (NBSC): \$350K

This \$11.086M project is currently in the close-out phase and has approximately \$350,000 of existing costs that are over and above the existing project budget (T1, FEMA grant and CIP funds). These costs include construction and legal fees incurred to-date.

<u>Civic Center Park Upper Plaza Improvements - Turtle Island Monument: \$880K</u> In March of 2023, this project received approval from the Landmarks Preservation Commission. This approval will result in the issuance of a Structural Alteration Permit and construction in FY24. With construction cost increases and the recent scope changes that include additional indigenous art, water and lighting elements, the cost of the overall project has increased to \$2.5M, without the artwork. It is anticipated that the artwork, which is estimated to be in the \$500,000 range, will be funded by the Civic Arts Commission budget. This project is funded by T1, a Clean California grant, Civic Arts and Parks Tax. This project could be reduced by \$300,000 if the stonework in the upper plaza were only partially replaced.

African American Holistic Service Center (AAHRC: \$3.15M- \$6.85M)

The AAHRC currently has \$8.25M in total project funding (comprised of \$7M T1, \$225K GF and \$1M in a federal earmark). Until last year, this funding would have been enough to complete the renovation of the 4,000 square foot city-owned building at 1890 Alcatraz Street. With increasing construction costs and the completion of a recent engineering assessment of the building and site (structural and geotechnical) which found significant structural problems¹, City staff recommended that this building be replaced. At the January 31, 2023 meeting, City Council acted to eliminate the option of renovating the existing structure at 1890 Adeline, leaving only the size of building to be determined. A 4,000 square foot building will cost an additional \$3.15M and a 6,000 square foot building will cost an additional \$3.15M and a 6,000 square foot building will cost an additional \$6.85M.

The 6,000 square foot building will allow for a community room and additional therapy rooms and a youth space that will be used to help reduce the effects of racism. The project architect cannot proceed with the design phase until direction on this issue can be provided.

¹Problems identified include inadequate shear capacity, diaphragm discontinuities, insufficient anchorage and cross ties, and expansive and unknown subsurface soils.

CITY COUNCIL BUDGET & FINANCE POLICY COMMITTEE COMMENTS AND QUESTIONS FROM APRIL 20 MEETING

In response to this report presented at the April 20, 2023 City Council Budget and Finance Policy Committee meeting, Councilmembers asked multiple questions about potential funding sources and existing projects. Staff have provided additional clarification and information on these questions below.

1. Is it feasible to borrow from the Workers' Compensation Fund? The Workers' Compensation Fund is currently projected to have an annual operating surplus of \$3 million. However, increases in expenses, especially for judgments and settlements, which are difficult to predict, could quickly erode the projected surplus. In addition to supporting the annual operating costs associated with the fund, it is important to maintain a fund balance that would be able to cover the cost of the City's estimated liabilities.

The City began its self-insured workers' compensation program on March 1, 1975. The City's self-insured retention (SIR) has varied between \$100,000 and \$1,000,000 prior to 2004/05 and is currently unlimited. Every two years, the City has an actuarial review conducted to determine the outstanding liabilities and determine the rates to use for budgeting and payroll purposes to fund the program annually. The recent actuarial study by Bickmore Actuarial showed the City's estimated outstanding liabilities, as of June 30, 2023, at an 80% confidence level to be at \$46.3 million for the workers' compensation program. The City's Workers' Compensation Fund ended FY 2022 with a fund balance of \$51.7 million, meaning that the City is currently able to fund its estimated liabilities in its Workers' Compensation Program. However, just in 2021, the City's estimated liabilities were \$42.4 million and the fund balance was \$41.5 million, falling short of covering liabilities. This also illustrates that liabilities increased by \$3.9 million within 2 years. Further, it should be noted that the City does still have an outstanding loan balance of \$813,779 due to the WC fund from the Premier Cru purchase.

While currently the City's Workers' Compensation liabilities do not exceed fund assets, this is a relatively recent accomplishment for this fund, and a trend that would be advisable to strive to maintain moving forward. As described above, the fund's assets vs. liabilities saw a notable shift of several million within just a few years, and so maintaining a healthy balance is key to ensuring that the City does not need to rely on the General Fund to cover the cost of one more significant claims. Currently the City has 374 workers compensation claims, which remain to be settled or will continue to require funds for those with future medical expenses. Further, similar to general liability claims, it is very difficult to predict future settlement amounts. For all of these reasons, it is not advisable to borrow from the WC fund.

- 2. Is it feasible to use Sewer Fund interest to fund public restrooms? No. Per BMC 17.04.030.A, interest earned on the Sanitary Sewer Operation, Maintenance and Replacement Fund and all its accounts shall remain in the fund and its accounts.
- 3. Is it feasible to use the "unassigned portion of the General Fund balance in the City's Investment Portfolio?

The \$78 million in the investment report is a single entry of assets without the corresponding liability attached to it. It is not a fund balance or unassigned funds. As of 6/30/2022, the investment report includes all the assigned expenditures that have not been spent but are being invested in pool cash until they are ready to be expensed. For instance, there is a balance of \$40 million that is part of the general operating monies that is supposed to be utilized to pay the TRAN\$ that will be due in July (TRAN\$ is the Tax and Revenue Anticipation Notes that the City issued in order to pre-pay the CALPERs Unfunded Liabilities portion of our pension cost, which was \$47.5 million last year). There is also \$38 million of short-term funds needed for general operations that is part of that balance. There are no General Fund unassigned funds sitting in the investment portfolio.

4. Is it feasible for the T1 funding gap to be considered for stability or catastrophic reserve funding?

While Council has the authority to determine whether to utilize the reserve for this purpose, staff recommends adherence to the definitions contained within the policy as indicated below. A strict interpretation for using the reserves helps to maintain funding when it is needed for the type of scenarios envisioned by the policy.

A **Stability Reserve** will be maintained to mitigate loss of service delivery and financial risks associated with unexpected revenue shortfalls during a single fiscal year or during a prolonged recessionary period. The purpose of the Stability Reserve is to provide fiscal stability in response to unexpected downturns or revenue shortfalls, and not to serve as a funding source for new programs or projects.

A **Catastrophic Reserve** will be maintained for the purpose of sustaining General Fund operations in the case of a public emergency such as a natural disaster or other catastrophic event. The Catastrophic Reserve will be used to respond to extreme, onetime events, such as earthquakes, fires, floods, civil unrest, and terrorist attacks. The Catastrophic Reserve will not be accessed to meet operational shortfalls or to fund new programs or projects.

Most recently, Council borrowed from the stability and catastrophic reserves to sustain operations and mitigate the loss of service delivery in light of a public health emergency, the COVID-19 pandemic, and the related loss of revenue. Previously, Council borrowed from the catastrophic reserve to rebuild Tuolumne Camp after a natural disaster, the Rim Fire. The T1 shortfall is largely due to increased construction costs. However, other City capital projects that are not funded by T1 are facing the same challenge. In addition, many departments are facing budgetary pressures as the cost of providing services are increasing from the impact of inflation and other supply chain issues. While this situation is influenced by the current state of the economy, it is not the scenario, such as a recessionary period, contemplated by the reserves policy.

5. Is the Streetlight Fund available for funding the Ohlone Lighting project or a portion of it?

No. The proposed lighting locations in Ohlone Park do not benefit City right of way sufficiently to justify the use of Streetlight Fund as a funding source.

6. Given staff vacancies, especially in the Public Works Engineering Division, what is the capacity to implement projects in Attachment 3? The table below lists the 11 currently-funded projects that are likely to be delayed to FY25 or beyond due to staffing issues. In total, they include \$1,884,283 in remaining General Fund and CIP Fund (shown in bold below).

The postponement of the remaining two restrooms in the Restrooms in the Right of Way project reduces the needed T1 allocation for FY24 from \$2,211,750 to \$2,076,750 and increases the FY25 need by \$135,000.

Project	Dept	Budget	Amount Remaining
BerkDOT	PŴ	\$184,283 (Gen Fund)	\$184,283 (Gen Fund)
Convert 62nd Street Between King Street, and Adeline Street into a cul de sac	PW	\$300,000 (CIP Fund)	\$300,000 (CIP Fund)
Implement State Law AB 43 for Reduced Speed Limits on High- Injury Commercial Corridors	PW	\$50,000 (CIP Fund)	\$50,000 (CIP Fund)
Business Licensing System Replacement	Finance, IT	\$500,000 (CIP Fund)	\$500,000 (CIP Fund)
Paperless Contract Workflow System	Clerk, Finance, IT	\$400,000 (CIP Fund)	\$400,000 (CIP Fund)
Property Tax Assessment System Replacement	Finance, IT	\$450,000 (CIP Fund)	\$450,000 (CIP Fund)
Restrooms in the ROW (2)	PW	\$1,200,000 (Meas T1)	\$1,100,000 (Meas T1)
Emergency Power Supply Solar Batteries	PW	\$500,000 (Meas T1)	\$500,000 (Meas T1)
Fire Station #6 Improvements	PW	\$1,213,235 (Meas T1)	\$986,835 (Meas T1)

- 7. How much of T1 funding of Hopkins Street was for paving? The estimated total budget for the Hopkins Street project is \$11.5M. The Engineering Division estimates that 65% of the Hopkins proposed budget—or \$7.5M of the estimated \$11.5M—is dedicated to paving, associated concrete work, and utility adjustments. The T1 streets contribution of \$6.75M would cover a large portion of that paving cost.
- 8. What is the actual cost of the Cameras in the Right-of-Way Project? The initial General Fund allocation for this project was \$1,293,889. Ten locations have been identified by City Council for these cameras. Public Works will install the first set of cameras at 1 of the 10 intersections within the next several months. A revised budget of \$650,000 may be sufficient funding for cameras at all 10 locations given current cost estimates, but staff will be in a better position to assess this after completion of the first intersection in September of 2023.
- 9. Options 1, 2 and 3 contain \$240K of FY22 Excess Equity, yet there is a balance is \$467K. Please clarify.

Staff only recommend spending \$240K of FY22 Excess Equity towards the T1 funding gap in case additional funding is needed for potential unanticipated needs.

CITY COUNCIL'S JANUARY 31 DIRECTION

The City Manager was directed to:

- 1. Fully fund the replacement of the African American Holistic Resource Center.
- 2. Fully fund the Civic Center Upper Plaza Improvements Turtle Island Monument project.
- 3. Use the following criteria and return to the City Council with options for how to close the project funding gap: a. Prioritize projects that are public facing and public serving; b. Prioritize projects that have matching funds; and c. Prioritize projects that are in significant progress in the planning stage.
- 4. Look at all funding options including grants, General Fund excess equity, and any additional funding sources to close the funding gap, including potentially deferring projects that do not meet the outlined criteria.
- 5. Present the funding recommendations, and provide an update on the City's capital improvement projects, to the Budget & Finance Committee for consideration prior to returning to the full City Council.
- 6. Provide recommendations for the replacement of the African American Holistic Resource Center that reflect a 4,000 square foot project and a 6,000 square foot project.

POSSIBLE SOLUTIONS TO T1 FUNDING GAP

The solutions to the Measure T1 Phase Two (T1P2) overage could involve finding new funding, or reducing phase of a project (e.g., design but not construction), or deleting

certain projects from the <u>T1P2 list</u>. Per the <u>T1 Operations Manual</u> (Section 4.5), such changes require consultation with the two Measure T1 lead commissions and action by City Council. After discussing this gap in their March meeting, the Parks, Recreation and Waterfront Commission took action during the April 12, 2023 meeting to suggest options for alternative funding (see Attachment 2). The Transportation and Infrastructure Commission discussed this item at their January and February 2023 meetings and did not take any action.

Halfway through Measure T1 Phase 1, a similar funding gap arose because extra projects were added to the original T1 list and there was a similar surge in construction costs. The T1 lead commissions both recommended that City Council proceed with the projects and allocate the needed \$5.3M to finish all projects. Ultimately, this gap was borrowed from unallocated Phase 2 T1 Bond funds. A similar solution for the current gap is not possible because all Measure T1 bond funding has now been fully allocated.

In the January 31, 2023 City Council meeting, Council gave direction to staff to return with a list of all currently funded CIP projects; to evaluate these projects on whether they were public facing, public serving, contained matching or leveraged funds and if significant planning has occurred; to consider any other possible funding sources for this gap. Below is a discussion of these alternatives:

Defer Existing CIP Projects with General Funding (up to \$1.7M)

Attachments 3a, 3b and 3c contain all current capital projects funded with T1, GF or CIP funds. Of these projects, staff are recommending the following four projects, totaling \$1.7M, for possible deferral:

- \$400,000 FY24 PRW CIP Fund Allocation- This allocation is designated for replacing Cedar Rose 2-5 and 5-12 Play Structures. The design for this work is underway and construction funding for 1 of the 2 play structures is already available in FY24 Parks Tax funding. Funding for the second structure could be reallocated in FY26 PRW CIP from GF or Parks Tax.
- 2. \$650,000 50% of FY23 GF Allocation for Cameras in the Public Right of Way. This \$1,293,889 project was the result of a referral by Councilmember Taplin. Ten locations have been identified by City Council. The acquisition and use policies will be up for City Council adoption in May. Should those policies be approved, this remaining budget will ensure staff can implement cameras at least half of these intersections and potentially more. Should further budget be required, staff would return to City Council to make that request.
- \$300,000 FY23 CIP Fund Allocation for 62nd Street Conversion to Cul De Sac. This project was the result of a referral by Councilmember Bartlett. Work on this project has not been started.
- 4. \$350,000 FY23 CIP Fund Allocation for Dredging of South Sailing Basin. This funding was the result of a referral by Councilmember Robinson. Work on this project has not been started.

None of these General Funded projects have reached the threshold of "significant planning occurred" and 3 out of 4 of these projects do not have other funding sources.

<u>Defer, Reduce or Eliminate Existing CIP Projects with T1 Funding (up to \$11.175M)</u> Attachment 4 contains a list of all current T1 projects and notes and information about each project's status. City staff is recommending the following 6 projects for possible deferral, reduction or elimination.

- 1. \$6.75M Street Paving Improvements This T1 funding has been assigned to the Hopkins Street project and while significant planning and public process has occurred, this project has been delayed indefinitely. These funds could be used to help close the T1 funding gap. All of the allocation is unspent.
- 2. \$2.8M Tom Bates Community Space and Restroom While the \$390,000 of T1P1 funding has been invested in establishing a sewer line in front of the Tom Bates Sports Complex and costs for conceptual design, the project has not reached the "significant planning threshold." PRW staff has been working on and will submit a \$3M grant to augment additional work on site that uses this \$2.8M as a match.
- \$1.5M 1947 Center Street Improvements This project would improve the HVAC system throughout the 1947 Center Street building. \$300,000 of the original \$1.8M has already been allocated for design.
- 4. \$680,000 Ohlone Lighting Project This project is still in the planning phase and has \$680k remaining of the \$700k budgeted.
- 5. \$445,000 Cesar Chavez Park Restroom This project has just started preliminary design, and significant planning has not yet occurred. If reduced, a portable toilet will remain in the same location until future funding is located.
- 6. \$500,000 North Berkeley Senior Center: Emergency Power Supply Solar Batteries – This project has not yet started.

Use of FY24 Streets Funding

The FY23 & 24 Biennial Budget includes \$7M for streets in FY23 (not including an additional \$1M for the Southside Streets project) and \$11M for streets in FY24. Should City Council reduce FY24 General Funds for street maintenance, Public Works would begin deleting street segments proposed to be paved in summer 2024. A reduction in streets funding may contradict the City Council's July 26, 2022 policy, *Adequate General Fund Contribution for Street Maintenance to Prevent Deterioration of Pavement Condition*.

Use of General Fund FY22 Excess Equity

The FY22 Excess Equity calculation resulted in a balance of \$4M, of which \$1.5 million was allocated to reserves consistent with City policy. Of the remaining balance of \$2.5M, approximately \$1.5M was allocated as part of the AAO#1 for various projects and programs, including \$1M to the Southside Complete Streets. The current FY22 Excess Equity balance is \$986,000; however, approximately \$746,000 of the balance is recommended to be allocated toward FY23 expenses as part of the forthcoming AAO#2, resulting in a balance of \$240,000.

Use of General Fund Reserves

On January 24, 2017, the City Council adopted Resolution No. 67,821-N.S., establishing the City's Council's Policy for the General Fund Reserves. The T1 funding gap shortfall does not meet the criteria established within the policy to access either the Stability Reserve or the Catastrophic Reserve.

Use of Public Liability Fund

The public liability fund is intended to cover costs related to damage, loss, or injury that results from the routine operations of the City that is not covered by the City's insurance policies and programs. The budget for FY23 and 24 is \$3.9M annually and funded by an annual transfer from the General Fund. The fund is projected to end FY23 with a shortfall of approximately \$600,000.

Use of CIP Fund

The FY23 Adopted ending available cash balance is approximately \$3 million. Given the nature of capital improvement projects, funding is often appropriated in one fiscal year, but not fully spent in that year, and more often, takes multiple years to be fully spent. If there are no salary savings associated with the personnel that are charged to the CIP fund and all funded projects were completed within the fiscal year, the ending available cash balance for FY 24 is anticipated to be approximately -\$700,000. Absent any project deferments or deletions of capital projects, the CIP Fund is not a viable option for filling the current T1 funding gap.

OPTIONS TO SOLVE T1 FUNDING GAP

Measure T1 project staff have worked hard to reduce scope or find additional funding from existing Public Works (PW) and Parks, Recreation and Waterfront (PRW) Capital funds in FY23 - FY25, but staff have determined that 11 projects cannot be completed without additional funding, (see Attachment 1). The funding needed for "construction cost only increases (8 projects)", the NBSC and the Civic Center Park Upper Plaza Improvements – Turtle Island Monument totals \$2,211,750 and is needed in FY24. The remaining funding for the AAHRC (\$3.15M or \$6.85M) is not needed until FY25.

Option 1

Identify the \$2,211,750 needed for FY24 and commit to either the 4,000 or 6,000 square foot AAHRC and allocate the needed funding (\$3.15M or \$6.85M) in FY25. Staff need knowledge of the size of the AAHRC now in order to proceed with design. Changing that commitment would lead to waste of up to \$1M in design work over the next year. Option 1 can be accomplished by doing one of the following:

a. Use funding from FY22 Excess Equity (\$240K), reassign \$400K of T1 street funds, and defer the following projects (totaling \$1.58M) to the FY25 budget process:

\$400K of PRW FY24 GF CIP for Cedar Rose Playgrounds \$680K of T1 for Ohlone Lighting \$500K of T1 for NBSC Solar Battery Storage 0r...

b. Reassign \$2,211,750 of T1 Street Funds.

Option 2

Identify all \$9,062,000 in funding needed for the shortfall in all 11 T1 projects, including the 6,000 square foot AAHRC. Option 2 can be accomplished by doing the following:

a. Use funding from FY22 Excess Equity (\$240K), reassign \$6.75M of T1 street funds, and defer the following projects (totaling \$2.072M) to the FY25 budget process:

\$400K of PRW FY24 GF CIP for Cedar Rose Playgrounds \$522K of 40% of FY23 GF for Cameras in the Public Right of Way \$300K of FY23 CIP Funds for 62nd Street Conversion to Cul De Sac \$350k of FY23 CIP Fund Allocation for Dredging of South Sailing Basin \$500K of T1 funding for NBSC Solar Battery Storage

Or...

b. Use FY22 Excess Equity (\$240K), reassign \$1.197M of T1 street funds and defer the following projects (totaling \$7.625M) to the FY25 budget process: \$2.8M of T1 funding for Tom Bates Restroom and community space \$1.5M of T1 funding for 1947 Center Street HVAC Improvements \$400K of PRW FY24 GF CIP for Cedar Rose Playgrounds \$650K of 50% of FY23 GF for Cameras in the Public Right of Way \$300K of FY23 CIP Funds for 62nd Street Conversion to Cul De Sac \$350K of FY23 CIP Fund Allocation for Dredging of South Sailing Basin \$500K of T1 funding for NBSC Solar Battery Storage \$680K of T1 Funding for Ohlone Lighting Project \$445K of T1 Funding for Cesar Chavez Restroom

Option 3

Identify all \$5,361,750 in funding needed for the shortfall in all 11 T1 projects, including the 4,000 square foot AAHRC. Option 3 can be accomplished by doing the following:

a. Reassign \$5.361M of T1 street funds

0r...

b. Use FY22 Excess Equity (\$240K), reallocate \$321,750 of T1 Streets funds, and defer the following projects (totaling \$4.8M) to the FY25 budget process:
 \$2.8M of T1 funding for Tom Bates Restroom and Community Space
 \$1.5M of T1 funding for 1947 Center Street Improvements
 \$500K of T1 funding for NBSC Solar Battery Storage

Attachments:

1 – T1 Summary of Additional Needs
2 – Parks, Recreation & Waterfront Commission Communication on T1 Funding Gap
3a – Current PRW Capital Projects
3b –Current PW Capital Projects
3c – Current Other Capital Projects
4 – Current T1 Projects

Page 12 of 46

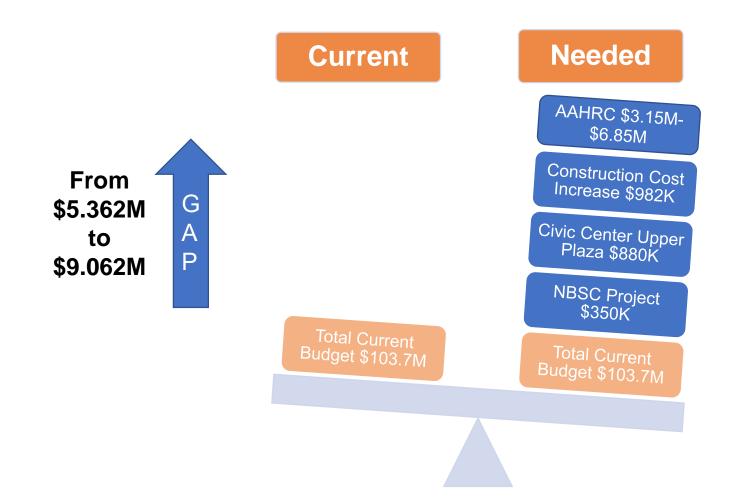
Measure T1 Funding Gap Recommendations

Budget and Finance Policy Committee 20 April 2023



- Review T1 funding gap
- Discussion of non-CIP funding sources
- Discussion of current CIP projects and funding sources
- Options for Council action

MEASURE T1 FUNDING GAP

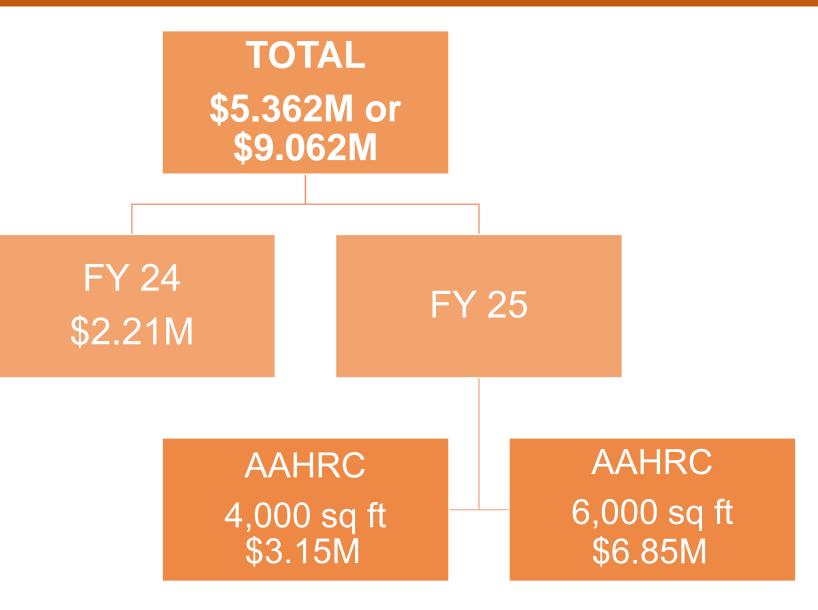


COUNCIL DIRECTION

Council Jan 31, 2023 Direction:

- Fully Fund African American Holistic Resource Center & the Upper Civic Center Plaza Improvements - Turtle Island Monument
- Use criteria to develop funding options
 - Public-facing
 - Public-serving
 - Leveraging funds
 - Significant planning
- Funding options grants, excess equity, other funding sources and project deferral
- Recommendations for AAHRC based on size

TIMING OF FUNDING NEED



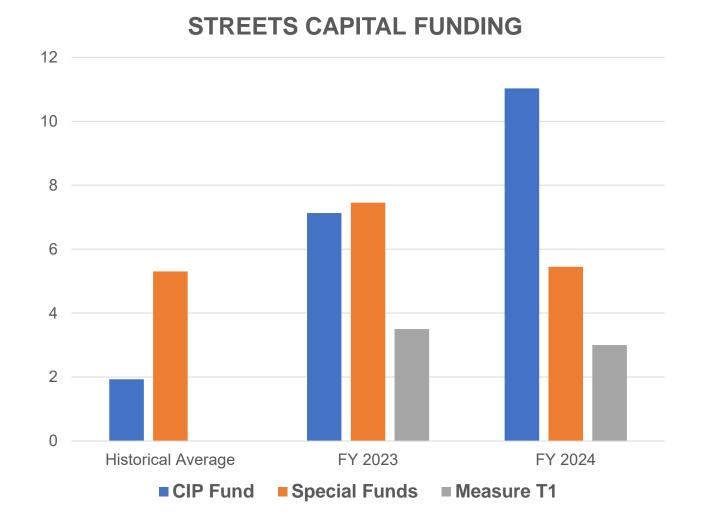
Page 17 of 46

ALTERNATIVE FUNDING SOURCES

- Use of FY 2024 Streets Funding
- Use of General Fund FY 2022 Excess Equity
- Use of General Fund Reserves
- Use of Public Liability Fund
- Use of CIP Fund

STREETS FUNDING SOURCES

- Historically, CIP Streets Funding consisted of the following recurring baseline funding sources and averaged \$7.00 million annually.
 - \$1.93 million CIP Fund
 - \$2.00 million SB1
 - \$2.70 million Measure BB LS&R
 - \$450k State Transportation Tax
 - \$155k Measure F
- Due to Measure T1, an increase in 1x CIP Fund allocation, and overall increase from the baseline funding sources, the FY 2023 Adopted Budget is \$18.03 million and FY 2024 Adopted Budget is \$19.48 million.



GENERAL FUND ** XCESS EQUITY

Use of Excess Equity in the AAO#1 & AAO#2:

- \$67.8K for Employer of Choice Initiative
- \$230K for Labor Standards Enforcement &
 \$50K for Fair Work Week Ordinance Outreach
- \$100K for Harriet Tubman Terrace Tenant \$150K for La Peña Cultural Center Capital Grant; \$50K for Strawberry Creek Lodge Food Program & \$6K for Berkeley Junior Jackets Field Use
- \$50K for MLK and Addison Intersection Imprvmt & \$1.0 million for Southside Complete Streets
- \$1.5 million for additional GF Reserves
- \$100K for Homeless Outreach Coordinator
- \$376K for November 2022 Election; \$200K for Tree work for storm damage; \$70K for Police staffing assessment & \$120K for mailings and outreach for eviction moratorium

Recommendation for Measure T1 Projects Funding Gap = \$240K

GENERAL FUND EXCESS EQUITY CALCULATION (EXCLUDES MEA	SURE P)	
FY 2022 Beginning Balance	\$	19,806,333
FY 2022 Revenues	\$	263,936,692
FY 2022 Expenditures	\$	(236,342,638)
Available Balance	\$	47,400,387
Less:		
FY 2022 G. F. Encumbrances Restricted (AAO #1)	\$	(8,980,951)
FY 2022 G.F. Carryover (AAO #1)	\$	(5,936,110)
FY 2023 Other Adjustments (AAO #1)	\$	(2,309,412)
	\$	(17,226,473)
Available Balance After AAO #1 Items	\$	30,173,914
Excess Property Transfer Tax to Balance FY 23 & 24 Operating Budget	\$	(17,268,170)
Excess Property Transfer Tax to Replenish Reserves	\$	(1,500,000)
Excess Property Transfer Tax Available for Capital	\$	(8,569,573)
	\$	(27,337,743)
Available Balance After Pre-Funding of Excess Property Transfer Tax	\$	2,836,171
Additional Allocation to Reserves (part of AAO#2)\$	1,522,439
Excess Equity Balance	\$	1,313,732
Less other AAO#2 Items	\$	845,831
Net Available Excess Equity Balance	\$	467.901

GENERAL FUND RESERVES

- T1 funding gap does not meet criteria based on policy.
- However, Council has the option to reduce the \$4M in pre-funding of reserves included as part of the FY 24 Adopted Budget.
- Option would delay the repayment of the \$10M borrowed from the reserves during the pandemic.

- On January 24, 2017, the City Council adopted Resolution No. 67, 821-N.S., establishing the City's Council's Policy for the General Fund Reserves.
- A Stability Reserve will be maintained to mitigate loss of service delivery and financial risks associated with unexpected revenue shortfalls during a single fiscal year or during a prolonged recessionary period. The purpose of the Stability Reserve is to provide fiscal stability in response to unexpected downturns or revenue shortfalls, and not to serve as a funding source for new programs or projects.
- A Catastrophic Reserve will be maintained for the purpose of sustaining General Fund operations in the case of a public emergency such as a natural disaster or other catastrophic event. The Catastrophic Reserve will be used to respond to extreme, onetime events, such as earthquakes, fires, floods, civil unrest, and terrorist attacks. The Catastrophic Reserve will not be accessed to meet operational shortfalls or to fund new programs or projects.

PUBLIC LIABIT FUND

- Purpose to cover costs related to damage, loss, or injury that results from the routine operations of the City that is not covered by the City's insurance
- Funded by General Fund
- Projected deficit in FY 23

	FY 2023	FY 2023	FY 2024	FY 2025	FY 2026
	Adopted	Revised	Adopted	Projected	Projected
Beginning Balance	696,664	696,664	133,993	404,188	384,894
Revenues	3,895,888	3,895,888	3,895,888	3,895,888	3,895,888
Program (Transfer In from GF. 491011)	3,895,888	3,895,888	3,895,888	3,895,888	3,895,888
Transfer from General Fund					
Expenditures	3,797,298	4,458,559	3,811,342	3,880,569	3,951,180
Personnel	335,963	335,963	350,007	350,007	350,007
Non-Personnel	3,461,335	4,122,596	3,461,335	3,530,562	3,601,173
Annual Surplus/Shortfall	98,590	-562,671	84,546	15,319	-55,292
Ending Balance	795,254	133,993	218,539	419,507	329,602

Page 22 of 46

PRELIMINARY CIP FUND FIVE-YEAR PROJECTION

		-			FY 2027 Projected*
BEGINNING AVAILABLE CASH BALANCE	\$8,165,917	\$3,154,520	(\$739,349)	(\$3,069,806)	(\$5,398,143)
TRANSFER FROM FUND 011 (ANNUAL BASELINE TRANSFER)	\$4,950,905	\$4,950,905	\$4,950,905	\$4,950,905	\$4,950,905
TRANSFER FROM FUND 011 (EXCESS PROPERTY TRANSFER TAX)	\$14,050,000	\$13,420,000	\$0	\$0	\$0
TOTAL REVENUES	\$19,000,905	\$18,370,905	\$4,950,905	\$4,950,905	\$4,950,905
PERSONNEL - ZERO COLA	\$2,269,652	\$2,317,067	\$2,317,067	\$2,317,067	\$2,317,067
NON-PERSONNEL	\$21,742,650	\$19,947,707	\$4,964,295	\$4,962,175	\$4,962,175
TOTAL EXPENDITURES	\$24,012,302	\$22,264,774	\$7,281,362	\$7,279,242	\$7,279,242
ANNUAL SURPLUS/(DEFICIT)	(\$5,011,397)	(\$3,893,869)	(\$2,330,457)	(\$2,328,337)	(\$2,328,337)
ENDING AVAILABLE CASH BALANCE	\$3,154,520	(\$739,349)	(\$3,069,806)	(\$5,398,143)	(\$7,726,480)

*FY 2025 and outward years projections shows a return to baseline revenue and baseline expenditures.

REVIEW OF FUNDED CAPITAL PROJECTS

Review of all Capital Projects in Attachments 3a, 3b and 3c:

- 1. Council Criteria from 1/31 Meeting
 - Public-Facing
 - Public-Serving
 - Leveraging Funds
 - Significant Planning
- 2. Project Progress
- 3. Identified Funding Spent to Date
- 4. Funding Source

POSSIBLE PROJECTS TO DEFER TO FY25 OR BEYOND

General or CIP Funded Projects representing up to \$1.7M

• \$400,000 – FY24 PRW CIP Fund Allocation

This allocation is designated for replacing Cedar Rose 2-5 and 5-12 Play Structures. The design for this work is underway and construction funding for 1 of the 2 play structures is already available in FY24 Parks Tax funding.

 \$650,000 – 50% of FY23 GF Allocation for Cameras in the Public ROW

This \$1,293,889 project was the result of a referral by Councilmember Taplin. Ten locations have been identified by City Council. The acquisition and use policies will be up for City Council adoption in May. The remaining budget will ensure staff can implement cameras at least half of these intersections and potentially more. Should further budget be required, staff would return to City Council to make that request.

\$300,000 – FY23 CIP Fund for 62nd Street Conversion to Cul De Sac.

This project was the result of a referral by Councilmember Bartlett. Work on this project has not been started.

• \$350,000 – FY23 CIP Fund for Dredging of South Sailing Basin.

This funding was the result of a referral by Councilmember Robinson. Work on this project has not been started.

T1 Funded Projects representing up to \$12.675M

• \$6.75M- Street Paving Improvements

This T1 funding has been assigned to the Hopkins Street project and while significant planning and public process has occurred, this project has been delayed indefinitely..

\$2.8M- Tom Bates Community Space and Restroom

While the \$390,000 of T1P1 funding has been invested in establishing a sewer line in front of the Tom Bates Sports Complex and doing conceptual design, the project has not reached the "significant planning threshold." PRW staff will submit a \$3M grant to augment additional work on site that uses this \$2.8M as a match.

\$1.5M- 1947 Center Street Improvements

This project would improve the HVAC system throughout the 1947 Center Street building. \$300,000 of the original \$1.8M has already been allocated for design.

• \$680,000- Ohlone Lighting Project

This project is still in the planning phase and has \$680k remaining of the \$700k budgeted.

• \$445,000- Cesar Chavez Park Restroom

This project has just started preliminary design, and significant planning has not yet occurred. If reduced, a portable toilet will remain in the same location until future funding is located.

\$500,000- North Berkeley Senior Center: Emergency Power Supply Solar Batteries

This project has not yet started.

OPTION 1

Option 1 – Identify the \$2,211,750 needed for FY24 and commit to either the 4,000 or 6,000 square foot AAHRC and allocate the needed funding (\$3.15M or \$6.85M) in FY25.

Option 1a	Option 1b
 Use funding from FY22 Excess Equity (\$240K) 	• Reassign \$2,211,750 of T1 street funds.
 Reassign \$400K of T1 street funds 	
 Defer the following projects (totaling \$1.58M) to the FY25 budget process: 	
 \$400K of PRW FY24 GF CIP for Cedar Rose Playgrounds 	
 \$680K of T1 for Ohlone Lighting 	
 \$500K of T1 for NBSC Solar Battery Storage 	

OPTION 2

Page 26 of 46

Option 2 – Identify all \$9,062,000 in funding needed for the shortfall in all 11 T1 projects, including the 6,000 square foot AAHRC.

Option 2a

- Use funding from FY22 Excess Equity (\$240K)
- Reassign \$6.75M of T1 street funds
- Defer the following projects (totaling \$2.072M) to the FY25 budget process:
 - \$400K of PRW FY24 GF CIP for Cedar Rose Playgrounds
 - \$522K of 40% of FY23 GF for Cameras in the Public Right of Way
 - \$300K of FY23 CIP Funds for 62nd Street Conversion to Cul De Sac
 - \$350k of FY23 CIP Fund Allocation for Dredging of South Sailing Basin
 - \$500K of T1 funding for NBSC Solar Battery Storage

Option 2b

- Use funding from FY22 Excess Equity (\$240K)
- Reassign \$1.197M of T1 street funds
- Defer the following projects (totaling \$7.625M) to the FY25 budget process:
 - \$2.8M of T1 funding for Tom Bates Restroom and community space
 - \$1.5M of T1 funding for 1947 Center Street HVAC Improvements
 - \$400K of PRW FY24 GF CIP for Cedar Rose Playgrounds
 - \$650K of 50% of FY23 GF for Cameras in the Public Right of Way
 - \$300K of FY23 CIP Funds for 62nd Street Conversion to Cul De Sac
 - \$350K of FY23 CIP Fund Allocation for Dredging of South Sailing Basin
 - \$500K of T1 funding for NBSC Solar Battery Storage
 - \$680K of T1 Funding for Ohlone Lighting Project
 - \$445K of T1 Funding for Cesar Chavez Restroom

OPTION 3

Page 27 of 46

Option 3 – Identify all \$5,361,750 in funding needed for the shortfall in all 11 T1 projects, including the 4,000 square foot AAHRC.

Option 3a

• Reassign \$5.361M of T1 street funds

Option 3b

- Use FY22 Excess Equity (\$240K)
- Reallocate \$321,750 of T1 streets funds
- Defer the following projects (totaling \$4.8M) to the FY25 budget process:
 - \$2.8M of T1 funding for Tom Bates Restroom and Community Space
 - \$1.5M of T1 funding for 1947 Center Street Improvements
 - \$500K of T1 funding for NBSC Solar Battery Storage

NEXT STEPS

- Budget and Finance Policy Committee to discuss staff presentation and options during the April 20, 2023 meeting
- Budget and Finance Policy Committee to provide direction on closing the fund gap to complete Measure T1 Projects during the April 20, 2023 meeting
- City Manager to return to the full City Council at one of the May 2023 meetings with recommendations for how to close the project funding gap (after direction from the Budget and Finance Policy Committee)



Office of the City Manager

To:City Council Budget and Finance Policy CommitteeFrom:Dee Williams-Ridley, City ManagerDate:April 20, 2023

- Submitted by: Sharon Friedrichsen, Budget Manager Scott Ferris, Director, Parks Recreation & Waterfront Liam Garland, Director, Public Works
- Subject: Measure T1 Funding Gap

INTRODUCTION

The purpose of this memo is to help City Council identify funding for the \$5.362M or \$9.062M gap for Measure T1 projects. Included in this document are discussions of existing capital projects funded by General Fund (GF) and T1, borrowing options, GF excess equity, public liability fund and the Capital Improvement Project (CIP) fund. Staff made City Council aware of this gap on <u>January 31, 2023</u> and City Council referred it to the Budget and Finance Commission.

T1 FUNDING GAP

This T1 funding gap exists because of significant construction cost increases over the last two years and unanticipated costs to the African American Holistic Resource Center (AAHRC), Civic Center Upper Plaza Improvements – Turtle Island Monument (TIM) and the North Berkeley Senior Center (NBSC) projects (see Attachment 1). These increases and unanticipated costs are discussed below.

Construction Cost Increases (\$981,750)

Construction costs have increased 26% over the last two years (2020 – 2022). These increases have required staff to reduce design and construction scopes and identify other funding sources where possible in order to complete many T1 phase 2 (T1P2) projects. Examples of these issues can be seen in the Willard Clubhouse replacement project and the new Ohlone ages 2-5 and 5-12 Playgrounds and Mural Garden project. Less than 16 months ago, the Willard Clubhouse preferred conceptual design was reduced by more than 30% in order to complete the total project with the original T1 budget allocation of \$7M. The construction contract at Ohlone Park, which was recently awarded at City Council in December of 2022, needed an additional \$200,000 (or 10% additional project funding) of PRW CIP funds in order to proceed.

Unfortunately, eight T1P2 projects cannot be reduced in scope, and in fact, need an additional 15% in funding in order to produce a baseline project. This list includes four public restrooms, Marina Docks D&E replacement, the 1947 Center St. building improvements, and two projects at the Corporation Yard. In total, an additional \$981,750 is needed to complete these projects.

North Berkeley Senior Center (NBSC): \$350K

This \$11.086M project is currently in the close-out phase and has approximately \$350,000 of existing costs that are over and above the existing project budget (T1, FEMA grant and CIP funds). These costs include construction and legal fees incurred to-date.

<u>Civic Center Park Upper Plaza Improvements - Turtle Island Monument: \$880K</u> In March of 2023, this project received approval from the Landmarks Preservation Commission. This approval will result in the issuance of a Structural Alteration Permit and construction in FY24. With construction cost increases and the recent scope changes that include additional indigenous art, water and lighting elements, the cost of the overall project has increased to \$2.5M, without the artwork. It is anticipated that the artwork, which is estimated to be in the \$500,000 range, will be funded by the Civic Arts Commission budget. This project is funded by T1, a Clean California grant, Civic Arts and Parks Tax. This project could be reduced by \$300,000 if the stonework in the upper plaza were only partially replaced.

African American Holistic Service Center (AAHRC: \$3.15M- \$6.85M)

The AAHRC currently has \$8.25M in total project funding (comprised of \$7M T1, \$225K GF and \$1M in a federal earmark). Until last year, this funding would have been enough to complete the renovation of the 4,000 square foot city-owned building at 1890 Alcatraz Street. With increasing construction costs and the completion of a recent engineering assessment of the building and site (structural and geotechnical) which found significant structural problems¹, City staff recommended that this building be replaced. At the January 31, 2023 meeting, City Council acted to eliminate the option of renovating the existing structure at 1890 Adeline, leaving only the size of building to be determined. A 4,000 square foot building will cost an additional \$3.15M and a 6,000 square foot building will cost an additional \$3.15M and a 6,000 square foot building will cost an additional \$6.85M.

The 6,000 square foot building will allow for a community room and additional therapy rooms and a youth space that will be used to help reduce the effects of racism. The project architect cannot proceed with the design phase until direction on this issue can be provided.

CITY COUNCIL'S JANUARY 31 DIRECTION

The City Manager was directed to:

¹Problems identified include inadequate shear capacity, diaphragm discontinuities, insufficient anchorage and cross ties, and expansive and unknown subsurface soils.

- 1. Fully fund the replacement of the African American Holistic Resource Center.
- 2. Fully fund the Civic Center Upper Plaza Improvements Turtle Island Monument project.
- 3. Use the following criteria and return to the City Council with options for how to close the project funding gap: a. Prioritize projects that are public facing and public serving; b. Prioritize projects that have matching funds; and c. Prioritize projects that are in significant progress in the planning stage.
- 4. Look at all funding options including grants, General Fund excess equity, and any additional funding sources to close the funding gap, including potentially deferring projects that do not meet the outlined criteria.
- 5. Present the funding recommendations, and provide an update on the City's capital improvement projects, to the Budget & Finance Committee for consideration prior to returning to the full City Council.
- 6. Provide recommendations for the replacement of the African American Holistic Resource Center that reflect a 4,000 square foot project and a 6,000 square foot project.

POSSIBLE SOLUTIONS TO T1 FUNDING GAP

The solutions to the Measure T1 Phase Two (T1P2) overage could involve finding new funding, or reducing phase of a project (e.g., design but not construction), or deleting certain projects from the <u>T1P2 list</u>. Per the <u>T1 Operations Manual</u> (Section 4.5), such changes require consultation with the two Measure T1 lead commissions and action by City Council. After discussing this gap in their March meeting, the Parks, Recreation and Waterfront Commission took action during the April 12, 2023 meeting to suggest options for alternative funding (see Attachment 2). The Transportation and Infrastructure Commission discussed this item at their January and February 2023 meetings and did not take any action.

Halfway through Measure T1 Phase 1, a similar funding gap arose because extra projects were added to the original T1 list and there was a similar surge in construction costs. The T1 lead commissions both recommended that City Council proceed with the projects and allocate the needed \$5.3M to finish all projects. Ultimately, this gap was borrowed from unallocated Phase 2 T1 Bond funds. A similar solution for the current gap is not possible because all Measure T1 bond funding has now been fully allocated.

In the January 31, 2023 City Council meeting, Council gave direction to staff to return with a list of all currently funded CIP projects; to evaluate these projects on whether they were public facing, public serving, contained matching or leveraged funds and if significant planning has occurred; to consider any other possible funding sources for this gap. Below is a discussion of these alternatives:

Defer Existing CIP Projects with General Funding (up to \$1.7M)

Attachments 3a, 3b and 3c contain all current capital projects funded with T1, GF or CIP funds. Of these projects, staff are recommending the following four projects, totaling \$1.7M, for possible deferral:

- \$400,000 FY24 PRW CIP Fund Allocation- This allocation is designated for replacing Cedar Rose 2-5 and 5-12 Play Structures. The design for this work is underway and construction funding for 1 of the 2 play structures is already available in FY24 Parks Tax funding. Funding for the second structure could be reallocated in FY26 PRW CIP from GF or Parks Tax.
- 2. \$650,000 50% of FY23 GF Allocation for Cameras in the Public Right of Way. This \$1,293,889 project was the result of a referral by Councilmember Taplin. Ten locations have been identified by City Council. The acquisition and use policies will be up for City Council adoption in May. Should those policies be approved, this remaining budget will ensure staff can implement cameras at least half of these intersections and potentially more. Should further budget be required, staff would return to City Council to make that request.
- \$300,000 FY23 CIP Fund Allocation for 62nd Street Conversion to Cul De Sac. This project was the result of a referral by Councilmember Bartlett. Work on this project has not been started.
- 4. \$350,000 FY23 CIP Fund Allocation for Dredging of South Sailing Basin. This funding was the result of a referral by Councilmember Robinson. Work on this project has not been started.

None of these General Funded projects have reached the threshold of "significant planning occurred" and 3 out of 4 of these projects do not have other funding sources.

<u>Defer, Reduce or Eliminate Existing CIP Projects with T1 Funding (up to \$11.175M)</u> Attachment 4 contains a list of all current T1 projects and notes and information about each project's status. City staff is recommending the following 6 projects for possible deferral, reduction or elimination.

- 1. \$6.75M Street Paving Improvements This T1 funding has been assigned to the Hopkins Street project and while significant planning and public process has occurred, this project has been delayed indefinitely. These funds could be used to help close the T1 funding gap. All of the allocation is unspent.
- 2. \$2.8M Tom Bates Community Space and Restroom While the \$390,000 of T1P1 funding has been invested in establishing a sewer line in front of the Tom Bates Sports Complex and costs for conceptual design, the project has not reached the "significant planning threshold." PRW staff has been working on and will submit a \$3M grant to augment additional work on site that uses this \$2.8M as a match.
- \$1.5M 1947 Center Street Improvements This project would improve the HVAC system throughout the 1947 Center Street building. \$300,000 of the original \$1.8M has already been allocated for design.
- 4. \$680,000 Ohlone Lighting Project This project is still in the planning phase and has \$680k remaining of the \$700k budgeted.

- \$445,000 Cesar Chavez Park Restroom This project has just started preliminary design, and significant planning has not yet occurred. If reduced, a portable toilet will remain in the same location until future funding is located.
- 6. \$500,000 North Berkeley Senior Center: Emergency Power Supply Solar Batteries This project has not yet started.

Use of FY24 Streets Funding

The FY23 & 24 Biennial Budget includes \$7M for streets in FY23 (not including an additional \$1M for the Southside Streets project) and \$11M for streets in FY24. Should City Council reduce FY24 General Funds for street maintenance, Public Works would begin deleting street segments proposed to be paved in summer 2024. A reduction in streets funding may contradict the City Council's July 26, 2022 policy, *Adequate General Fund Contribution for Street Maintenance to Prevent Deterioration of Pavement Condition*.

Use of General Fund FY22 Excess Equity

The FY22 Excess Equity calculation resulted in a balance of \$4M, of which \$1.5 million was allocated to reserves consistent with City policy. Of the remaining balance of \$2.5M, approximately \$1.5M was allocated as part of the AAO#1 for various projects and programs, including \$1M to the Southside Complete Streets. The current FY22 Excess Equity balance is \$986,000; however, approximately \$746,000 of the balance is recommended to be allocated toward FY23 expenses as part of the forthcoming AAO#2, resulting in a balance of \$240,000.

Use of General Fund Reserves

On January 24, 2017, the City Council adopted Resolution No. 67,821-N.S., establishing the City's Council's Policy for the General Fund Reserves. The T1 funding gap shortfall does not meet the criteria established within the policy to access either the Stability Reserve or the Catastrophic Reserve.

Use of Public Liability Fund

The public liability fund is intended to cover costs related to damage, loss, or injury that results from the routine operations of the City that is not covered by the City's insurance policies and programs. The budget for FY23 and 24 is \$3.9M annually and funded by an annual transfer from the General Fund. The fund is projected to end FY23 with a shortfall of approximately \$600,000.

Use of CIP Fund

The FY23 Adopted ending available cash balance is approximately \$3 million. Given the nature of capital improvement projects, funding is often appropriated in one fiscal year, but not fully spent in that year, and more often, takes multiple years to be fully spent. If there are no salary savings associated with the personnel that are charged to the CIP fund and all funded projects were completed within the fiscal year, the ending available cash balance for FY 24 is anticipated to be approximately -\$700,000. Absent any project deferments or deletions of capital projects, the CIP Fund is not a viable option for filling the current T1 funding gap.

OPTIONS TO SOLVE T1 FUNDING GAP

Measure T1 project staff have worked hard to reduce scope or find additional funding from existing Public Works (PW) and Parks, Recreation and Waterfront (PRW) Capital funds in FY23 - FY25, but staff have determined that 11 projects cannot be completed without additional funding, (see Attachment 1). The funding needed for "construction cost only increases (8 projects)", the NBSC and the Civic Center Park Upper Plaza Improvements – Turtle Island Monument totals \$2,211,750 and is needed in FY24. The remaining funding for the AAHRC (\$3.15M or \$6.85M) is not needed until FY25.

Option 1

Identify the \$2,211,750 needed for FY24 and commit to either the 4,000 or 6,000 square foot AAHRC and allocate the needed funding (\$3.15M or \$6.85M) in FY25. Staff need knowledge of the size of the AAHRC now in order to proceed with design. Changing that commitment would lead to waste of up to \$1M in design work over the next year. Option 1 can be accomplished by doing one of the following:

a. Use funding from FY22 Excess Equity (\$240K), reassign \$400K of T1 street funds, and defer the following projects (totaling \$1.58M) to the FY25 budget process:

\$400K of PRW FY24 GF CIP for Cedar Rose Playgrounds \$680K of T1 for Ohlone Lighting \$500K of T1 for NBSC Solar Battery Storage

Or...

b. Reassign \$2,211,750 of T1 Street Funds.

Option 2

Identify all \$9,062,000 in funding needed for the shortfall in all 11 T1 projects, including the 6,000 square foot AAHRC. Option 2 can be accomplished by doing the following:

a. Use funding from FY22 Excess Equity (\$240K), reassign \$6.75M of T1 street funds, and defer the following projects (totaling \$2.072M) to the FY25 budget process:

\$400K of PRW FY24 GF CIP for Cedar Rose Playgrounds \$522K of 40% of FY23 GF for Cameras in the Public Right of Way \$300K of FY23 CIP Funds for 62nd Street Conversion to Cul De Sac \$350k of FY23 CIP Fund Allocation for Dredging of South Sailing Basin \$500K of T1 funding for NBSC Solar Battery Storage

Or...

 b. Use FY22 Excess Equity (\$240K), reassign \$1.197M of T1 street funds and defer the following projects (totaling \$7.625M) to the FY25 budget process: \$2.8M of T1 funding for Tom Bates Restroom and community space \$1.5M of T1 funding for 1947 Center Street HVAC Improvements \$400K of PRW FY24 GF CIP for Cedar Rose Playgrounds \$650K of 50% of FY23 GF for Cameras in the Public Right of Way \$300K of FY23 CIP Funds for 62nd Street Conversion to Cul De Sac \$350K of FY23 CIP Fund Allocation for Dredging of South Sailing Basin \$500K of T1 funding for NBSC Solar Battery Storage \$680K of T1 Funding for Ohlone Lighting Project \$445K of T1 Funding for Cesar Chavez Restroom

Option 3

Identify all \$5,361,750 in funding needed for the shortfall in all 11 T1 projects, including the 4,000 square foot AAHRC. Option 3 can be accomplished by doing the following:

a. Reassign \$5.361M of T1 street funds

0r...

b. Use FY22 Excess Equity (\$240K), reallocate \$321,750 of T1 Streets funds, and defer the following projects (totaling \$4.8M) to the FY25 budget process:
 \$2.8M of T1 funding for Tom Bates Restroom and Community Space
 \$1.5M of T1 funding for 1947 Center Street Improvements
 \$500K of T1 funding for NBSC Solar Battery Storage

Attachments:

- 1 T1 Summary of Additional Needs
- 2 Parks, Recreation & Waterfront Commission Communication on T1 Funding Gap
- 3a Current PRW Capital Projects
- 3b Current PW Capital Projects
- 3c Current Other Capital Projects
- 4 Current T1 Projects

Measure T1 Funding Gap

April 2023

Projects Requiring Additional Escalation

Category	Project Name/Description	Budgeted	Leverages other funds	Completed / Bidding / Encumbered	In Design	Apply Escalation?	Addl 15% Escalation	Possible to Reduce Scope?	Additional Funding Required	Public-Facing	Matching Funds	Significant Planning has Occurred	Notes
	Restrooms in the ROW San Pablo/University	450,000			x	Yes	67,500	No	67,500	x			At 50% design, location being identified.
Non- Departmental Citywide Facilities		450,000			x	Yes	67,500	No	67,500	x		х	At 50% design, location being identified.
Buildings in Parks	Harrison Park - Restroom Renovation Ohlone Park - New Restroom	450,000 500,000			x	Yes Yes	67,500 75,000	No No	67,500 75,000	x		х	In conceptual design At 35% design, location and model determined.
Waterfront	Marina D and E Dock Replacement		\$5.5M DBAW loan (MF); \$1.5M State earmark		x	Yes	89,250	No	89,250		x	x	At 60% design.
Facilities	1947 Center Street Improvements	1,800,000			x	Yes	270,000	No	270,000	x			HVAC component is at 35% design; seismic assessment to start by June 2023.
	Corporation Yard - Green Room Lockers, Bathroom, Training Room, Floor, Cabinets - Building B	1,700,000		x	x	Yes	255,000	No	255,000				Design completed, project bidding.
	Corporation Yard - Storage Room - Roof Repair Bldg H Totals	600,000 \$ 6,545,000			х	Yes	90,000	No	90,000 \$ 981,750	Escalation Min	Need	x	At 50% design.

Projects Requiring Additional Escalation and Unanticipated Costs

Category	Project Name/Description	Budgeted	Leverages other funds	Completed /	In Design	Possible to	Additional Funding	Public-Facing	Matching Funds	Significant	Notes
				Bidding /		Reduce	Required			Planning has	
				Encumbered		Scope?				Occurred	
Care and Shelter and	North Berkeley Senior Center	8,848,332	\$363k PW CIP Fund	х		N/A	350,000	x	х	х	This \$350K is needed over
Non- Departmental			FY23; \$1.875M FEMA								and above allocated
Citywide Facilities			grant								funding
	African American Holistic Resource Center (4,000 sq ft)**	7,000,000	\$1M federal earmark; \$250k GF		×	No	3,150,000	x	x		4K sq ft building require additional \$3.15M to
	African American Holistic Resource Center (6,000 sq ft)***	7,000,000	\$1M federal earmark; \$250k GF		x	No	6,850,000	x	х		6K sq ft building require additional \$6.85M to
Parks	Civic Center Park Upper Plaza Improvements - Turtle Island Monument	300,000	\$596k Clean CA grant; \$750K Parks Tax; Art Funding from Civic Arts Fund		x	No	880,000	x	x		Landmark Commission approval received in March 2023
					•		\$ 4,380,000	**Additiona	l Funding Needed (AAHRC-4,000 sq	ft)
							\$ 8,080,000	***Addition	al Funding Needed	(AAHRC-6,000 s	q ft)

Total Funding Required		
	\$ 5,361,750	Total Funding Needed (AAHRC-4,000 sq ft)
	\$ 9,061,750	Total Funding Needed (AAHRC-6,000 sq ft)

ATTACHMENT 1

ATTACHMENT 2

MEMORANDUM

Date: April 12, 2023
 To: Honorable Mayor and Members of the Berkeley City Council, and the Budget & Finance Committee
 From: Parks, Recreation and Waterfront Commission

Subject: Measure T1 Phase 2 Shortfall Solution

Dear Mayor and Council Members,

The Parks, Recreation and Waterfront Commission (PRW) is committed to ensuring the success of the T1 Bond effort. We write now to share our recommendations on the current funding gap in Phase 2 T1 projects. These recommendations were an action item at the regular meeting of the PRW on April 12, 2023 and approved unanimously.

BACKGROUND

Working with the Public Works Commission we successfully advocated for the passage of the T1 Bond in 2016 and now want to ensure the best use of those funds, to address critical infrastructure needs, promote transparency, support the community, address inequities, and, of critical importance, **build long-lasting trust with Berkeley residents**. For example, to ensure the optimal allocation of T1 funds our commissions developed criteria on which to base selections for T1 projects. The original list of 7 criteria was defined in 2017 and used to prioritize Phase 1 projects. In 2020 those criteria were updated to include:

- Greatest Benefit
- Equity
- Health, Safety and Resilience
- Environmental Sustainability/Durability

Very importantly, we wanted to provide our residents with additional improvements in the areas of the city that have fewer parks, and in areas that have received less funding over the past decades. Addressing racial equity played a major part in formulating our final recommendations and we request that our focus on equity and our original project list remain a priority.

Those decisions were made before Covid-19, long before we witnessed the increased importance of our parks, open space, and a functioning infrastructure for the health and safety of our community. Providing our residents access to clean, accessible, and available facilities and open space is one of the most important duties we have before us.

CURRENT SITUATION

Staff have now identified a funding gap of \$4.5 to \$8.2M for the Phase 2 T1 projects. The City has faced T1 budgetary deficits in the past and found elegant solutions.

In 2019, the City faced a \$6.8 million funding gap between the cost of the approved T1 Phase 1 Projects and the available Phase 1 bond funds. This gap was caused by "an increase in energy upgrades included in the facility projects, and soaring escalation in construction costs."

Because delay would increase the project costs and the importance of leveraging the voter approved T1 funds, the Council approved

- * \$1.5 million in interest income and
- * the transfer of \$5.3 million from the General Fund (GF) to the T1 fund to close the funding gap.

With this additional funding, all of the Phase 1 projects were fully funded.

In 2023, the City again faces a large gap of \$4 – \$8M between the estimated cost of the approved Phase 2 Projects and the available bond funding. While some of the shortfall is caused by large increases in construction costs, requiring the T1 fund to pay back the \$5.3M GF transfer significantly decreased the bond funding available for Phase 2 T1 projects.

The Parks, Recreation and Waterfront Commission believes that all the approved T1 Phase 2 projects should be completed as they were recommended by both the Parks and Waterfront Commission and the Public Works Commission and approved by the City Council on Dec. 15, 2020. As discussed above, the projects in Phase 2 attempted to provide a more equitable distribution of facilities in the City, whereas Phase 1 projects were selected from existing shovel ready projects to meet the three-year bond spending requirement.

To solve the FY2023 funding cap, we ask the Council to come up with creative solutions that allow all approved projects to be complete. To facilitate finding a creative solution, we list several options for Council consideration.

Option 1. <u>Over the next five years, allocate the increase in General Fund interest income over the 2022</u> <u>baseline to the T1 Fund</u>. The recent FY 2023 Mid-Year Budget Update presented to the Council reported that the increase in interest income over the 2022 baseline was \$0.9M for the first six months. Due to the significantly higher interest rates in 2023, the annual increase in interest income for the full year is likely to be ~\$2M/yr. Since interest rates are projected to remain high for some time, the excess interest income over 5 years would fund all of the T1 Phase 2 projects, including the preferred 6,000 ft² AAHRC.

Option 2. Forgive the 2019 General Fund loan and transfer \$5.3 million back to the T1 account. As of June 30, 2022, the "unassigned" portion of the GF balance in the City's Investment Portfolio was \$75 million. Transfer of 7% of the "unassigned" funds to the T1 fund would allow the completion of all of the Phase 2 projects and the construction of new 4,000 ft² African American Holistic Research Center (AAHRC).

Option 3. To get us to the preferred 6,000 ft2 AAHRC, in addition to Option 2, <u>borrow an additional</u> <u>\$3.7M from the Workers Compensation Fund (WC), à la the Premier Cru building purchase of \$6.6M,</u> <u>and pay back the loan from the ten annual contributions from the GF capital equipment funds.</u> This would allow all Phase 2 Projects to be completed and the construction of a 6,000 ft² AAHRC. In FY 22, the WC fund revenues exceeded expenses by \$3M, increasing its "cash and cash equivalents, as of June 30, 2022, to over \$49M. **Option 4.** Assign the cost of connecting the proposed three public restrooms in the ROW at (a) <u>Telegraph/Channing, (b) San Pablo/University, and (c) Alcatraz/Adeline to the City's Sanitary Sewer</u> <u>Fund.</u> These three projects are estimated to cost \$1.35M of which 50% is due to connecting the public toilets to the City's sewer lines. In 2022 the City's Sanitary Sewer Fund had revenues of \$25.5M and expenses of \$16.7M, generating a surplus of \$8.8M, which increased its fund balance to \$35M. Since these public toilets will address a great scarcity of public toilets in Berkeley and the Sewer funds has ample monies, they should pay the \$0.7M cost of connecting the three new public restrooms to the sanitary sewer system. Implementing this policy of sharing the costs will facilitate the creation of more public restrooms.*

Option 4a. If the Sewer Fund is legally restricted from contributing to the cost of making a public restroom operational, then the <u>City should consider using some of the interest revenue from the Sewer</u> <u>Fund's large balance to fund these costs</u>.

Option 5. <u>Consider assigning the Hopkins Corridor Project T1 funds to help close the T1 Phase 2 funding gap, if these funds cannot be spent within the three-year window specified by the bond covenants.</u> Since the Hopkins Corridor Project has been indefinitely postponed, it may not be possible to reserve assigned T1 funds, since such funds have to be spent within 3 years of the bond tranche issue date. If the Hopkins project is delayed sufficiently, such that T1 funds cannot be used, the surplus funds could be used to close the T1 Phase 2 funding gap.

Authors: Gordon Wozniak, Erin Diehm and Claudia Kawczynska

Noted:

*We reached our conclusions after listening carefully to the public and other Commission commentary, that identified restrooms and play equipment as high priorities. As part of Phase 1 funding the City conducted a <u>Citywide</u> <u>Restroom Study</u> that helped to direct our selection of eight restrooms, three of which are located in the ROW requiring an additional expensive of sewer line hookups. <u>Public restrooms</u> are a vital community resource and a basic necessity.

Citywide Restroom Study: **Berkeley Wash Assessment,** Hyphae Design Laboratory (2020) https://berkeleyca.gov/sites/default/files/documents/Citywide%20Restroom%20Study%20and%20Executive%20Sum mary%20-%202020-10-06%20-%20Final.pdf

Public Restrooms a vital resource: "Why Are Public Restrooms Still So Rare", NY Times (March 22, 2023) https://www.nytimes.com/2023/03/22/business/public-restrooms-bathrooms-us-city.html

Page 40 of 46

ATTACHMENT 3A

Project Status	Capital Projects		Budget*		Construction				
	Grove Park 2-5 and 5-12 Playgrounds and Sport Field	T1- \$1.125M, G	irant- \$503K, CIP- \$603	к	Now				
	King Pool Tile, Electrical and Plaster	T1- \$350K, CIP	- \$190K		Now				
Projects in Construction or have been awarded	Ohlone 2-5, 5-12 Playgrounds, Mural Garden	T1- \$500K, CIP	- \$391K		Now				
	Waterfront: Marina Finger Docks- Phase 4	MF- \$550K			Now				
	Waterfront: Marina O and K Electrical Replacement	CIP- \$870K, MF	- \$883K		Now				
	Waterfront: Key Fob System	MF- \$100K			Now				
	Aquatic Park Dock Access/Parking Lot	PT- \$640K			Spring 2023				
	Aquatic Park – West Side Irrigation and Tree Planting	Grant- \$100K, E	Bayer- \$260K		Summer 2023				
Projects Bidding /Construction in Spring-Summe	Aquatic Park – Street and Landscaping renovation: Addison- Dreamland	PT- \$357K CIP	- \$55k		Spring 2023				
2023	Echo Lake Camp ADA- Phase 1	CIP- \$200K, Ca	mps Fund- \$705K		Summer 2023				
2023	Solano- Peralta Play Equipment/ Furniture	GF- \$50K, CIP-	\$80K		Summer 2023				
	Tuolumne Camp EV Charging Stations	Cat Res- \$350K			Spring 2023				
	Waterfront: Marina Pilling Replacements	T1- \$1.2M, CIP	- \$1.85M, MF- \$575K		Summer 2023				
Project Status	Capital Projects	Budget	Amount Spent to date Feb 2023	Amount Remaining	Anticipated Construction	Public- Facing	Public- Serving	Other Funding Besides T1	Significant Planning has Occurred
	African American Holistic Resource Center	T1- \$7M GF- \$250K Grant- \$1M		T1- \$6.95M GF- \$117K Grant- \$1M	FY25	х	x	x	

		1 I - Φ7 IVI	11- \$40K	1 I- \$0.75W				1 1	
	African American Holistic Resource Center	GF- \$250K	GF- \$133K	GF- \$117K	FY25	х	х	x	
		Grant- \$1M	Grant- \$0	Grant- \$1M				1 1	
	Cedar Rose 2-5, 5-12 Play Structures	CIP- \$400K	CIP- \$0	CIP- \$400K	FY24	х	x	х	
	Cedal Rose 2-5, 5-12 Flay Structures	PT- \$875K		PT- \$875K	F124	X	x	X	
	Civic Center Upper Plaza -Turtle Island Project Improvements	T1- \$300K	T1- \$84K	T1- \$216K	FY24	х	x	x	x
		Grant- \$592K	Grant- \$0	Grant- \$592K		^	^	^	^
	Harrison Park Restroom Renovation	T1- \$450K	T1 \$0	T1- \$450K	FY24	х	х		х
		T1- \$7M	T1- \$208K	T1- \$6.8M				1 1	
	MLK Jr. Youth Services Center/YAP Renovation	Grant- \$1.2M		Grants- \$1.9M	FY25	х	х	х	х
		Earmark- \$750k		Earmark- \$750K					
	Ohlone Park Lighting	T1- \$700k		T1- \$680k	FY25	х	х		х
	Ohlone Park Restroom	T1- \$500k	T1- \$20K	T1- \$480k	FY25	х	х		х
Construction Projects in Design/Planning	Santa Fe ROW: Convert 4 blocks to New Park	Grant- \$5M	Grant- \$278K	Grant- \$4.7M	FY25	х	х	х	х
	Tom Bates Restroom, Soccer Field, PB Courts	T1- \$3.2M	T1- \$390K	T1- \$2.8M	FY24-FY25	v	x		Y.
	Tom Bales Restroom, Soccer Field, PB Courts	CIP- \$1.5M	CIP- \$0	CIP- \$1.5M	FY24-FY25	х	x	х	х
	Waterfront: Cesar Chavez Park Restroom	T1- \$445K	T1- \$0	T1- \$445K	FY25	х	х		
	Waterfront: Cesar Chavez Perimeter Pathway	SCC Grant- \$2.1M	SCC Grant- \$0	SCC Grant- \$2.1M	FY26	х	х	х	
		T1- \$595K	T1- \$222K	T1- \$373K					
	Waterfront: DE Dock Replacement	MF- \$5.5M	MF- \$0	MF- \$5.5M	FY25		х	х	х
		SCC Grant- \$1.6M	SCC Grant- \$0	SCC Grant- \$1.6M				1 1	
	Waterfront: K Dock Restroom Renovation	T1- \$495K	T1- \$0	T1- \$495K	FY25	х	х		
		MF- \$300K	MF- \$42K	MF- \$258K	51/05				
	Waterfront- Dredging Main Channel	SSC Grant- \$7.4M	SSC Grant- \$0	SSC Grant- \$7.4M	FY25	х	х	х	х
	Waterfront South Cours West Darking Lat				5//25				
	Waterfront- South Cove West Parking Lot	SCC Grant - \$1M		SCC Grant- \$1M	FY25	х	х	х	х
	Willard Clubhouse and Restroom	T1- \$7M	T1- \$535K	T1- \$6.46M	FY24-FY25				
	Williard Clubhouse and Restroom	CIP- \$500K	CIP- \$0	CIP- \$500K	FY24-FY25	х	х	х	x
	Aquatic Park Dreamland-2-12 Play Structure***	CIP \$300k						1 1	
	Codornices Park 2-5 and 5-12 Play Structures***	PT \$200k						P	
	Glendale - Laloma Park 2-5 and 5-12 Play Structures***	CIP \$175k							
		PT- \$7K	PT- \$1K	PT- \$6K					
	James Kenney Park Skate Area	CIP- \$40K	CIP- \$17K	CIP- \$23K		х	х	х	х
Design/Planning Only Projects -Construction Not	John Hinkel Park Hut- Conceptual Design Only	PT- \$151K		PT- \$112K		х	х	х	х
Funded	Waterfront: Shorebird Park 2-12 Play Structure***	CIP \$200k							
	Waterfront: Bike Park - Conceptual Design	CIP- \$100K	CIP- \$51K	CIP- \$49K		х	х		х
	Waterfront- South Sailing Basin Dredging	CIP- \$350K		CIP- \$350K		Y Y	x		
		011 - 9330K		CIP- \$372K		^	^		
	Waterfront: Waterfront Specific Plan-BMASP	CIP- \$1.05MME- \$2	CIP- \$678K MF-\$2K			х	х	х	х
	Waterfront: Pier-Water Transportation EIR/Design	SCC Grant- \$2.9M		SCC Grant- \$2.9M		x	x	x	
	Waternont, Fier-Water Hanspulation EIR/Design	JOU GIAIL JZ.910	000 Giant- 30	JUC GIAIL JZ.9W		X	X	X	1

*Funding Sources Cat Res- Catastrophic Reserve CIP- Capital Improvement Fund GF- General Fund MF- Marina Fund PT- Parks Tax SCC Grant- State Coast Conservancy Grant T1- Measure T1, Phase 1 and 2

**in-kind contribution of \$4M from Berkeley Commons Project.

***funding re-allocated because of increase in construction costs for existing projects.

PW Capital Projects Not in Construction in Spring / Summer 2023

Page 41 of 46

					Anticipated		Public-	Matching	Significant
Project Status	Capital Projects		Budget		Construction	Public-Facing	Serving	Funds	Planning has
	Fire Station # Roof Upgrades	CIP-\$422,245			now		Х		Х
	Corp Yard Lift Pits- Building G	CIP-\$380,000			complete		Х		Х
	Fire Station #7 Fire Alarm CP Replacement	CIP-\$27,452			FY23		Х		Х
	Old City Hall & Veteran's Building Leak Repair	GF-\$68,000			complete	Х	Х		Х
	WBSC HVAC Evaluation	CIP-\$16,698			complete		Х		Х
	MHSC Roof Repair	CIP-\$44,744			FY24		Х		Х
	1947 Center Street Bottle Fill Stations	CIP-\$27,661			complete		Х		Х
	2180 Milvia Carpet Replacement-CCB Phase 2	CIP-\$185,283			complete		Х		Х
	Civic Center Door Card Readers	CIP-\$82,569			complete		Х		Х
	On Call HVAC Services	CIP-\$42,186			complete		Х		Х
	Retaining Wall- 1322 Glendale Ave	CIP-\$436,510			now	Х	Х		Х
	Street Rehab FY 2021	CIP- \$1,881,875 Meas BB- \$2,300.00	Meas F- \$155,000 Meas B- \$1,000,000	SB1- \$2,195,303	now	x	х	Х	x
	Street Rehab FY 2022	CIP- \$2,130,920 Meas BB- \$2,700,000	Meas F- \$155,000	SB1- \$2,195,303	now	×	х	х	x
	Wildcat Canyon Emergency Repairs	CIP-\$148,919				Х	Х	Х	Х
	Street Rehab FY 2023	CIP- \$2,131,875 Meas BB- \$2,980,000	Meas F- \$155,000 CIP (PAVING FUNDS)- \$3,250,000	SB1- \$2,195,303	now	x	Х	х	x
	FY20 Sidewalk Repair Program	CIP-\$974,402 Meas F- \$220,200	Meas BB- \$1,279,800 SB1-\$100,000	Private Party- \$250,000	now	x	х	х	х
	Sidewalk Shaving- FY2020	CIP- \$1,253,571 Meas F- \$47,548	SB1-\$399,800	Meas BB- \$420,000	now	x	х	х	x
	UUD Grizzly Peak #48	CIP-\$274,911	Streetlight- \$47,342	GF- \$949,256	now	х	х	х	х
Projects in Construction or have been awarded	MLK Jr. Way Vision Zero Quick Build	CIP-\$385,140	Meas F- \$215,000 Streetlight- \$129000	Meas BB- \$567,000 Meas BB- B&P- \$162,000	now	x	Х	х	x
	University Ave Bus Stop Improvements	CIP-\$200,000	Capital Grants- State-\$500,285		now	x	х	х	x
	Ashby/San Pablo Traffic Improvements	CIP-\$242,080	Meas F- \$27,198	Meas BB- \$825,422	now	x	х	х	x
	7th/ Anthony Traffic Signal Project	CIP-\$82,559	Meas BB- \$334,500		now	x	х	х	x
	Hopkins Street Corridor Project	CIP-\$150,000- Tier 1			now	x	х	х	х
	BerkDOT	GF-\$184,283			now		Х		Х
	Dwight and California Intersection Improvements	GF-\$399,998	Meas BB- \$348,478	CIP- \$50,000	now	х	х	х	х

PW Capital Projects Not in Construction in Spring / Summer 2023

Page 42 of 46

Project Status	Capital Projects		Budget		Anticipated Construction	Public-Facing	Public- Serving	Matching Funds	Significant Planning has
	Woolsey Street and Eton Ave Traffic Calming	CIP-\$38,743	Meas B- \$187,270		now	х	х	х	х
	Ashby-Newbury Traffic Calming	CIP-\$50,000	. ,		now	Х	Х	-	Х
	Southside Complete Streets	GF-\$1,000,000 CIP- (paving funds) \$4,987,860	Meas BB- \$1,082,800 UC-\$2,254,548	Capital Grants-Fed- \$9,335,000	now	x	Х	x	x
	T1 PH2 Pathway Repairs	GF-\$99,897 CIP-\$50,000	T1-\$200,000		now	Х	Х	х	х
	1947 Center Street	T1-\$1,800,000			now	х	Х	х	х
	PW Corp Yard Improvements-Green Building	T1-\$1,700,000			FY24		Х	х	Х
	PW Corp Yard Improvements-Deferred Maintenance	T1-\$350,000			FY25		Х	Х	Х
	PW Corp Yard Improvements-Building H	T1-\$600,000			FY24		Х	Х	Х
	Storm Drain Improvements-Marin/Spruce	T1-\$600,000			now	X	X	X	X
	T1 PH2 Sidewalks Maintenance and Safety Repair	T1-\$1,850,000			now	Х	X	Х	Х
	NBSC Upgrades- Kitchen & Data	CIP-\$202,683			FY24	Х	Х		X
	EV Charge Station	CIP-\$600,000	GF-\$1,750,000		FY 24		Х	Х	Х
	Purchase of Electric Bikes	GF-\$25,000			FY 23		Х	-	Х
	Street Rehabilitation PCI Improvement Project-FY23	CIP- \$5,000,000			now	х	х		x
	Street Rehabilitation PCI Improvement Project-FY24	CIP- \$9,100,000			Start of FY24	Х	Х		х
	Piedmont/Channing Traffic Circle	UC Settlement- \$250,000			end of FY23	х	х		х
ojects Bidding /Construction in Spring-Summer 2023	T1 Phase 2Hopkins Corridor Improvements	T1-\$6,750,000 Meas BB- \$2,160,000	Meas F- \$625,000 CIP (Tier 1)- \$150,000	CIP (Paving Funds)- \$2,977,000	TBD	x	Х	х	x
	Oxford & Telegraph/Channing Garage Restroom	T1-\$406,350			FY24	x	Х	х	x
	Restrooms in the ROW	T1-\$1,610,000			FY23-FY25	x	х	х	x
	PW Corp Yard Improvements-Wash Station	T1-\$200,000			FY24		X	Х	X
									Significant
Project Status	Capital Projects	Budget	Amount Spent to date Feb 2023	Amount Remaining		Public-Facing	Public- Serving	Matching Funds	Significan Planning ha Occurred
	Retaining Wall & Storm Drain Repair	CIP- \$335,000 Clean Storm- \$322,791	CIP- \$48,790 Clean Storm- \$30,000	CIP- \$286,210 Clean Storm- \$292,791 SB1- \$277,825	FY24	X	Х	х	x
	Cameras in Public Right of Way			GF-\$1,293,889	FY24	Х	Х		
	Bus Canopies/Bulbouts-Durant Complete Streets	GF-\$336,000			FY24	Х	Х		
	Convert 62nd Street Between King Street, and Adeline Street into a cul de sac	CIP-\$300,000			FY24	Х	Х	<u> </u>	
	Semi-Divert traffic bollards at the intersection of Newbury Street and Ashby Street	CIP-\$50,000			FY24	Х	Х		
	Implement State Law AB 43 for Reduced Speed Limits on High-Injury Commercial Corrido	CIP-\$50 000			FY24	Х	Х		Page

PW Capital Projects Not in Construction in Spring / Summer 2023

ATTACHMENT 3B

			Anticipated		Public-	Matching	Significant
Project Status	Capital Projects	Budget	Construction	Public-Facing	Serving	Funds	Planning ha
	ADA Transposition Plan Update Implementation - FY 23 Allocation	CIP-\$250,000	FY24	Х	Х		Х
	ADA Transposition Plan Update Implementation - FY 24 Allocation	CIP-\$500,000	FY25	Х	Х		Х
	Facilities Deferred Maintenance Investment (Increase in baseline) - FY 23 Allocation	CIP-\$250,000	FY24	Х	Х		Х
	Facilities Deferred Maintenance Investment (Increase in baseline) - FY 24 Allocation	CIP-\$500,000	FY25	Х	Х		Х
	Building Assessment	CIP-\$77,175	FY24		Х		Х
	Carpet Replacement	CIP-\$150,000	FY24		Х		Х
	Evidence Storage	CIP-\$36,750	FY24		Х		Х
	Public Safety Projects	CIP-\$150,000	FY24		Х		Х
	Roof Replacement	CIP-\$180,000	FY24		Х		Х
Projects in Design/Planning	Telegraph/Channing Elevator Upgrade	Off Street Parking- CIP-\$3,600,000 \$804,959	FY24	х	х	x	х
	EBCE Solar & Storage at Fire Station #3	CIP-\$600,000	FY24-FY25		Х		Х
	Old City Hall Temporary Fire Sprinklers	CIP-\$73,207	FY24		Х		Х
	PSB Cooling Redundancy	GF-\$209,190	FY25		Х		Х
	STAIR Center ADA	CIP-\$412,640	FY24	Х	Х		Х
	Civic Center Vision & Imp Plan Phase 2	GF-\$200,000	FY23	Х	Х		Х
	Corp Yard Comprehensive Plan	CIP-\$447,344	FY24		Х		Х
	PSB Bicycle Bunker Roof Repair	CIP-\$179,962	FY24		Х		Х
	Street Rehab FY 2024	CIP-\$2,127,562 Meas BB-\$2,980,00 Meas F-\$155.000 SB1-\$2.195.303	0 FY24	Х	Х	х	х
	Emergency Power Supply Solar Batteries	T1-\$400,000	FY25		Х		Х
	South Berkeley Senior Center	T1-\$3,000,000	FY25-26	Х	Х		Х
	Fire Station #2 Improvements	T1-\$1,536,765	FY24-25		х		х
	Fire Station #6 Improvements	T1-\$1,213,235	FY24-25		Х		х
	Bollard Conversion to Landscaping	T1-\$150,000	FY24		Х		Х
	Strawberry Creek Culverts Repairs	CIP-\$250,000 Meas M-\$926,720	FY24	Х	Х	Х	Х

ATTACHMENT 3C

Project Status	Capital Projects	Budget	Amount Spent to date Feb 2023	Amount Remaining	Anticipated Construction/ Implementation	Public- Facing	Public- Serving	Other Funding Besides T1 and GF	Significant Planning has Occurred
	Business Licensing System Replacement	CIP - \$500k	\$0	CIP - \$500k		Х	Х		
Construction Projects in	Jail Control Panel Replacement	CIP - \$500k	\$0	CIP - \$500k	FY 2024	Х	Х		Х
	Paperless Contract Workflow System	CIP - \$400k	\$0	CIP - \$400k	FY 2024		Х		Х
	Property Tax Assessment System Replacement	CIP - \$450k	\$0	CIP - \$450k		Х	Х		

ATTACHMENT 4

Measure T1 Phase 2 Proiect Status Matrix

<u>Updated:04/13/2023</u> Category	Project Name/Description	Budgeted	Leverages other funds	Completed / Bidding / Encumbered	In Design	Apply Escalation?	Addl 15% Escalation	Possible to Reduce Scope?	Additional Funding Required	Public-Facing	Matching Funds	Significant Planning has Occurred	Notes
Care and Shelter and Non- Departmental Citywide Facilities	MLK Jr. Youth Services Center	7,000,000	\$1.2M FEMA grant; \$750k federal earmark		x	Yes	1,050,000	Yes	-	x	x	x	Conceptual design complete, headed to ZAB in late Summer. Additional funding available in PRW CIP FY25.
	South Berkeley Senior Center	3,000,000	\$1.5M FEMA grant		x	Yes	450,000	Yes	-	x	x		Finalizing FEMA grant before design.
	African American Holistic Resource Center **	7,000,000	\$1M federal earmark; \$250k GF		x	Yes	1,050,000	No	See note*	x	x		4K and 6K sq ft building require additional \$3.15M and \$6.85M to complete.
	Restrooms in the ROW Telegraph/Channing	450,000	\$260k UC settlement	x		No		No	-	x	x	x	Project bidding.
	Restrooms in the ROW San Pablo/University	450,000			x	Yes	67,500	No	67,500	x		x	At 50% design, location being identified.
	Restrooms in the ROW Alcatraz/Adeline	450,000			x	Yes	67,500	No	67,500	x		x	At 50% design, location being identified.
Camps	Cazadero Dining Hall & ADA Improvements	400,000	\$800k from nonprofit tenant	x		No			-	-	-	-	Required by lease.
Buildings in Parks	Willard Clubhouse/Restroom Replacement	7,000,000	\$500k of PRW CIP FY24; \$175K Parks Tax		x	Yes	1,050,000	No		x	x	×	Scope already reduced. ZAB hearing scheduled in April.
	Tom Bates Restroom, Community Space, Soccer Field and PB Courts	2,900,000	\$1.5M of PRW CIP FY24; \$175K Parks Tax		x	Yes	435,000	Yes	-	x	x	x	At 35% design. \$3M Grant application pending for parking lot and other amenities
	Harrison Park - Restroom Renovation	450,000			x	Yes	67,500	No	67,500	x		x	In conceptual design
	Ohlone Park - New Restroom	500,000			x	Yes	75,000	No	75,000	x		×	At 35% design, location and model determined.
Parks - Play structures	Ohlone (Milvia) Ages 2-5, 5-12, Garden Mural, Exercise	500,000	\$558k Parks Tax	x		Yes	75,000	No	-	-	-	-	Contract awarded; gap covered by FY23 PRW CIP.
	John Hinkel Lower Ages 2-12, picnic, parking	408,510	\$565k Parks Tax + \$11k GF CIP	x		No			-	-	-	-	Completed
	Grove Park Ages play structures 2-5, 5-12 yrs old	700,000	\$762k Parks Tax; \$392k GF CIP; \$503k Prop 68	x		Yes	105,000	No	-	-	-	-	Contract awarded; Gap covered by FY23 PRW CIP
Parks	Aquatic Park Tide Tubes Clean out, Phase 1B	206,490		x		No				-	-	-	Completed
	Ohlone Park - Lighting	700,000			x	Yes	105,000	Yes		x		x	At 35% design. In public process
	Civic Center Park Upper Plaza Improvements - Turtle Island Monument	300,000	\$596k Clean CA grant; \$750K Parks Tax; Art Funding from Civic Arts Fund		x	Yes	45,000	No	See note*	x	х	x	LPC approval received March 2023. \$880k needed to complete additional scope.
Pools	King Pool Tile and Plaster Replacement	350.000	\$178k GF CIP	×		No						-	Completed
Waterfront	Marina Timber Piling Replacements	1,200,000		x		Yes	180,000	Yes		x	x	x	Project bidding.
	Marina D and E Dock Replacement	595,000	\$5.5M DBAW loan (MF); \$1.5M State earmark		x	Yes	89,250	No	89,250		x	x	At 60% design.
	Marina K Dock Restroom Renovation	495,000	Carmark		x	Yes	74,250	No		x			In pre-design phase.
	Cesar Chavez Park - New Restroom (on Spinnaker)	445,000			x	Yes	66,750	No		x			In pre-design phase.
Streets	T1 Streets Contribution to Annual Street Paving Improvements	6,750,000			x	Yes	1,012,500	Yes	-	x	x	x	At 65% design.
	Bollard Conversion to Landscaping	150,000	Stormwater Fund, Parks Tax Fund		х	Yes	22,500	Yes	-	x			Not yet started-finding locations
Sidewalks	Sidewalks Maintenance & Safety Repairs	1,850,000	\$250k (Multiple sources)	x		No		No		-	-	-	Project in construction.
Pathways	Pathway Repairs/Improvements	200,000	\$50k Annual Sidewalk Prg		x	No	30,000	No		x	x	x	At 35% design.
Storm	Storm Drain Imprv - Marin/Virginia/Spruce/Hinkel	600,000		x		No				-		-	Completed
Facilities	1947 Center Street Improvements	1,800,000			x	Yes	270,000	No	270,000	x		x	HVAC component is at 35% design; seismic assessment to start by June 2023.

Measure T1 Phase 2 Project Status Matrix

Pi	roject Name/Description	Budgeted	Leverages other funds	Completed / Bidding / Encumbered	In Design	Apply Escalation?	Addl 15% Escalation	Possible to Reduce Scope?	Additional Funding Required	Public-Facing	Matching Funds	Significant Planning has Occurred	Notes
Station #2		1,536,765	FY24 PW ADA funds		x	Yes	217,500	No			x	x	At 50% design. PW CIP fundin will fill gap
Station #6		1,213,235	FY24 PW ADA funds		x	Yes	181,985	No			x		At 35% design. PW CIP fundin will fill gap
poration Yar	d -Gate, Paving, Parking, Fuel Island	350,000			x	Yes	52,500	Yes					Not yet started.
poration Yar	d - Wash Station Compliance	200,000			х	Yes	30,000	No					Not yet started.
	d - Green Room Lockers, Bathroom, Floor, Cabinets - Building B	1,700,000		x	x	Yes	255,000	No	255,000			x	Design completed, project bidding.
ooration Yar	d - Storage Room - Roof Repair Bldg H	600,000			x	Yes	90,000	No	90,000			x	At 50% design.
egraph Chanr	ning Garage Restroom	300,000			x	No		No		x		x	At 90% Design. Additional funding not needed.
C-Emergenc	y Power Supply Solar Batteries	500,000			x	No		No					Additional funding not neede
als		53,250,000							981,750				Additional Funding Required
		650,000]						*Note:				
fing / FESS		7,100,000							880,000				Gap - CC Turtle Island
			7						350,000				Gap-NBSC
al Phase 2 Bu	udget	61,000,000							3,150,000				Gap-AAHRC 4,000 sq ft replacement
			1						5,361,750				Gap- Includes Escalation
OR KEY			4						000 000	1		1	our contrait the t
	are completed or bidding or encumbered								880,000				Gap - CC Turtle Island
	need escalation to complete								350,000				Gap-NBSC

Fiscal Year 2023 Second Amendment to Annual Appropriation Ordinance (AAO#2)

Budget and Finance Policy Committee 20 April 2023

FY23 AAO#2 ALL FUNDS SUMMARY

Fund Name	Recommended Carryover	Recommended Adjustments	
General Fund (011)	\$100,000	\$2,268,270	\$2,368,270
Capital Improvement Fund (501)	0	1,885	1,885
All Other Funds	103,685	25,266,940	25,370,625
Total	203,685	27,537,095	27,740,780

- General Fund for unanticipated operational expenses and technical adjustment from AAO#1
- Other funds carryover to pay final invoices and continue projects underway
- Other funds adjustments primarily related to Housing Trust fund projects; HHSC programs, including SCU; capital projects and debt service

RECOMMENDED GENERAL FUND ADJUSTMENTS

Adjustment	Department and Description	Funding Amount
Elections Cost	City Clerk for November 2022	\$375,831
Storm-Related Expenses	PRW for tree work related to storms	200,000
Eviction Moratorium Outreach	Rent Board for mailings on eviction moratorium	120,000
Staffing Assessment Augmentation	BPD for increased cost for staffing assessment related to Reimagining Public Safety	50,000
Subtotal		745,831
FY 22 Excess Equity Calculation to Reserves	Transfer FY 22 Excess Equity from AAO#1 to Reserves	1,522,439
Total New Adjustments		2,268,270
Homeless Outreach Coordinator	HHSC Carryover for Coordinator	100,000
Total Carryover+ Adjustments		2,368,270

Purpose:

- Review of Fiscal Year 2023 AAO#2 Adjustments
- Technical adjustments and no funding for new programs/projects

Next Steps:

First reading of AAO#2 at Council May 9 meeting

Questions and Responses



Office of the City Manager

Action Calendar

Date: April 20, 2023

To: Budget and Finance Policy Committee

From: Dee Williams-Ridley, City Manager

Submitted by: Sharon Friedrichsen, Budget Manager

Subject: Amendment: FY 2023 Annual Appropriations Ordinance

RECOMMENDATION

Receive a report on the City's second amendment to the FY 2023 Annual Appropriations Ordinance and provide comment to staff prior to the report being submitted for the May 9, 2023 Council meeting.

FISCAL IMPACTS OF RECOMMENDATION

On June 28, 2022 the City Council adopted the FY 2023 Budget, authorizing gross appropriations of \$754,176,624 and net appropriations of \$625,939,999 (net of dual appropriations).

City Council approved the First Amendment to the FY 2023 Annual Appropriations Ordinance (AAO#1) on January 17, 2023, which increased the gross appropriations to \$932,466,575 and net appropriations to \$791,136,901. The amendment re-authorized some funding previously committed in FY 2022 and approved some new expenditures, including new grant fund appropriations.

This Second Amendment to the FY 2023 Annual Appropriations Ordinance (AAO#2) totals \$27,740,780 (gross) and \$29,458,924 (net) and increases gross appropriations to \$960,207,355 and net appropriations to \$820,595,825. The proposed changes are primarily unencumbered carryover and adjustments to continue and start capital projects and other City initiatives.

BACKGROUND

The Annual Appropriations Ordinance (AAO) establishes the expenditure limits by fund for FY 2023. Throughout the year, the City takes actions that amend the adopted budget. These may include, but are not limited to, the acceptance of new grants, revisions to existing grants, adjustments to adopted expenditure authority due to emergency needs, and transfers in accordance with Council's fiscal policies. The adopted budget is also amended annually to reflect the re-appropriation of prior year funds for contractual commitments (i.e. encumbrances) as well as unencumbered carryover of unexpended funds previously authorized for one-time, non-recurring purposes. These budget modifications are periodically presented to the Council in the form of an Ordinance amending the Annual Appropriations Ordinance, which formally requires a two-thirds vote of the City Council.

When Council adopts an appropriations ordinance (budget), it is based on projected revenues and expenditures. If fund balances do not support the requested level of expenditures, no carryover is recommended.

The proposed changes, presented in their entirety in Exhibit A, are summarized as follows:

	Recommended Carryover			commended djustments	Total		
General Fund (011)	\$	100,000	\$	2,268,270	\$	2,368,270	
Capital Improvement Fund (501)	\$	-	\$	1,885	\$	1,885	
All Other Funds	\$	103,685	\$	25,266,940	\$	25,370,625	
Total	\$	203,685	\$	27,537,095	\$	27,740,780	

Below is a summary of the FY 2022 Unencumbered Carryover and the FY 2023 Adjustments for the City's General Fund and Other Funds.

General Fund: The General Fund includes recommended unencumbered carryover of \$100,000 and recommended adjustments of \$2,268,270 for the following items:

Recommended Carryover

\$100,000 for a FY 2022 Council Budget Referral for a Homeless Outreach Coordinator for South Shattuck Avenue and Adeline Street

Recommended Adjustments

- □ \$375,831 for the City Clerk for the cost of the November 2022 election.
- \$1,522,439 of FY 2022 Excess Equity allocation to fund the Strategic Reserve Fund (\$837,341) and the Catastrophic Reserve Fund (\$685,098).
- \$200,000 for Parks, Recreation and Waterfront for tree work and removal caused by the recent storms.
- \$50,000 of additional funding (to augment the existing \$70,000 in funding for a total cost of \$120,000) to the Police Department to study and assess police staffing to optimize police resources in responding to public safety needs.
- Reimagine Public Safety Task Force in early 2022, Council approved funding of \$70,000 to study and assess police staffing and alternative responses
- \$120,000 for the Rent Stabilization Board to carryout mailings and outreach for the Eviction Moratorium Transition and End.

All of the General Fund items listed above are being funded from the available FY 2022 General Fund Excess Equity balance.

Other Funds: Other City funds (including capital improvement project funds) total recommended carryover of \$103,685 and recommended adjustments of \$25,537,095 includes the following allocations:

Recommended Carryover

- \$67,703 in Playground Camp Fund for the final invoice for the Cazadero Camp Landslide project.
- **9**,266 in One Time Grant Fund for the continuation of the Pier Ferry Study.
- \$19,996 in Measure T1 to pay invoices for the Fire Station #2 Improvements project.
- \$6,618 in Marina Fund for continuation of the Pier Ferry Study project and the Sea Level Rise project.

Recommended Adjustments

- \$2,167,500 in Measure U1 fund for the Berkeley Way, BFHP, and Hope Center contracts and to increase funding for the Housing Retention Program.
- \$30,071 in Library Grants Fund for Lunch at the Library grant from California State Library.
- \$50,000 in Library Fund for programming funds for appearance of UC Berkeley School of Law staff at Northbrae Church.
- \$109,260 in Gilman Sports Field Fund for the Gilman Turf Replacement and increase in PG&E cost.
- \$1,694,783 in Affordable Housing Mitigation Fund for Housing Trust Fund projects, St. Paul and Ephesian.
- \$608,406 in Condo Conversion Program for Housing Trust Fund projects, Ephesian.
- \$101,300 in Playground Camps Funds for the Cazadero Camp Landslide project, Berkeley Tuolumne Camp inventory cost, and for donation from the Friends of the Berkeley Tuolumne Camp.
- \$118,000 in Measure B Local Streets and Road for continuation of the University Avenue Bus Stop project.
- \$255,100 in Measure F Alameda VRF for the HSIP Sacramento Pedestrian Crossing Safety project and MLK Jr Way Vision Zero Quick Build project.
- (\$155,975) in Measure BB Local Streets & Roads reversing appropriation in FY 2023 AAO#1 for the BeST Plan Update as funds are no longer needed.
- (\$23,969) in Measure BB Bike & Pedestrian reversing AAO#1 appropriation to adjust project budget for Woolsey-Fulton Bike Blvd. STI project.
- □ \$139,569 in Measure BB Paratransit for the Paratransit Program funding
- \$313,573 in Parks Tax Funds for 600 Addison project, Ohlone Park Improvement project, NexGen Software Maintenance, bench donation, and increased water and electricity costs.
- \$1,600,000 in Measure GG Funds for additional overtime budget to cover overtime expenses in FY 2023.
- □ \$250,000 in UC Settlement Fund for Village of Love Community Agency funding.
- □ \$6,853 in Tobacco Control for unexpended grant cycle.

- \$46,060 in Capital Grants State Fund for Milvia Bikeway project and reversing AAO#1 to adjust project budget of Woolsey-Fulton Bike Blvd. STI project.
- (\$180,000) in Capital Grants Local Fund to reverse AAO#1 to adjust the project budget for the Telegraph Study and Preliminary Engineering.
- \$1,189,752 in HUD/HOME Fund to appropriate funding for the HOME Grant, the Grinnell project (formerly Blake Apartments).
- \$300,000 in Housing Mitigation for the appropriation of the balance of the HESG-CARES Act.
- **u** \$14,091 in Health (General) Fund for Health grant budget adjustments.
- \$18,500 in TCM/Link Fund for the projected cost of the FY 2023 Aging Target Case Management expenditures.
- \$49,582 in Senior Nutrition (Title III) Fund for Congregate Meals and Meals on Wheels programs,
- **55,000** in C.F.P. Title X Fund for reproductive health and education program
- \$24,555 in Senior Supportive Social Services Fund for Senior outreach and assistance.
- \$51,033 in Family Care Support Program Fund for family caregiver program and Senior Center activities.
- **u** \$24,408 in Housing Mitigation Fund for Housing Trust Fund projects, Ephesian.
- \$5,384,407 in One-Time Grant Funds for projects in Health, Housing & Community Services, Parks Recreation & Waterfront, Planning, and Public Works, that are listed as Item Numbers 49 - 57 in Attachment 2.
- \$10,000 in Shelter+Care County Fund for Shelter Plus Care-Alameda County Housing Assistance payments.
- \$52,64 in Bio-Terrorism Grant Fund for the Public Health Emergency Preparedness and Cities Readiness Initiative.
- \$4,910,146 in ARPA Recovery Fund for the Specialized Care Unit, from Council Resolution No. 70,642-N.S.
- \$1,885 in Capital Improvement Fund for remaining Resources for Community Development contract.
- \$100,000 in Measure T1 Fund for the Ohlone Park Improvements project and Fire Station #2 Improvements project.
- \$896,875 in Measure M Street and Watershed Improvement Debt Service Fund for revision of debt service budget for FY 2023 to fully cover principal and interest payments.
- \$2,759,200 in Measure T1 Infrastructure and Facilities Debt Service Fund for revision of debt service budget for FY 2023 to fully cover principal and interest payments.
- \$5,452,871 in Measure O Debt Service Fund for revision of debt service budget for FY 2023 to fully cover principal and interest payments.
- **u** \$91,200 in Marina Funds for a memorial bench and to cover utilities increases.
- \$320,651 in CFD No. 1 Disaster Fire Protection Fund to help balance negative fund balance to Fund 779 as tax revenues are no longer collected.
- \$300,000 in Tourism BID Fund for Visit Berkeley Contract based on projected revenues for FY 2023.

This report will be presented to the City Council at the May 9, 2023 meeting.

ENVIRONMENTAL SUSTAINABILITY AND CLIMATE IMPACTS

There are no identifiable environmental effects or opportunities associated with the act of adopting the budget/appropriations ordinance/amendments. Actions included in the budget will be developed and implemented in a manner that is consistent with the City's environmental sustainability goals and requirements.

CONCLUSION

The AAO#2 allows the City to amend the current FY 2023 Revised Budget and reappropriate funds from FY 2022 to FY 2023 for contractual commitments that need to be paid and to increase appropriations for unbudgeted and unanticipated expenses. It revises the budget to reflect approved carryover requests and adjustments in both discretionary and non-discretionary funds.

Staff has conducted a detailed analysis of the individual carryover and other adjustment requests submitted by departments and is presenting carryover and other adjustment recommendations for projects that are either currently under contract, represent Council priorities, and/or are considered critical.

CONTACT PERSON

Sharon Friedrichsen, Budget Manager, City Manager's Office, 981-7000 Maricar Dupaya, Senior Management Analyst, City Manager's Office, 981-7000

Attachments:

1: Ordinance

Exhibit A: Annual Appropriation Ordinance Summary of Appropriations by Fund 2: FY 2022 Recommended Carryover and FY 2023 Recommended Adjustment (AAO #2)

ORDINANCE NO. -N.S.

AMENDING THE ANNUAL APPROPRIATIONS ORDINANCE NO. 7,851–N.S. FOR FISCAL YEAR 2023

BE IT ORDAINED by the Council of the City of Berkeley as follows:

<u>Section 1.</u> That the Annual Appropriations Ordinance based on the budget for FY 2023 submitted by the City Manager and passed by the City Council be amended as follows and as summarized in Exhibit A:

A. General Fund (Funds 001-099)	316,240,491
B. Special Funds (Funds 100-199)	162,330,999
C. Grant Funds (Funds 300-399)	120,958,749
D. Capital Projects Funds (Funds 500-550)	91,787,730
E. Debt Service Fund (Funds 551-599)	15,044,847
F. Enterprise Funds (Funds 600-669)	178,216,604
G. Internal Service Funds (Funds 146, 670-699)	59,656,349
H. Successor Agency (Funds 760-769)	145,166
I. Agency Funds (Funds 771-799)	8,587,078
J. Other Funds (Funds 800-899)	7,239,344
<u>K. Total</u> Total General Fund Add: Total Other Than General Fund Gross Revenue Appropriated Less: Dual Appropriations Less: Revolving/Internal Service Funds Net Revenue Appropriated	316,240,491 643,966,865 960,207,355 -79,955,181 -59,656,349 820,595,825

<u>Section 2.</u> The City Manager is hereby permitted, without further authority from the City Council, to make the following transfers by giving written notice to the Director of Finance:

a. From the General Fund to the General Fund – Stability Reserve Fund; Catastrophic Reserve Fund; Paramedic Tax Fund; Health State Aid Realignment; Fair Election Fund; Capital Improvement Fund; Phone System Replacement; Equipment Replacement Fund; Public Liability Fund; Catastrophic Loss Fund; Police Employee Retiree Health Assistance Plan; Safety Members Pension Fund; and Sick Leave Entitlement Fund.

- b. To the General Fund from the General Fund Stability Reserves Fund; Catastrophic Reserves Fund; Community Development Block Grant Fund; Street Lighting Assessment District Fund; Zero Waste Fund; Marina Operations and Maintenance Fund; Sanitary Sewer Operation Fund; Clean Storm Water Fund; Permit Service Center Fund; Parking Meter Fund; Unified Program (CUPA); IT Cost Allocation Fund; and Health State Aid Realignment Fund.
- c. To the First Source Fund from the Parks Tax Fund; Capital Improvement Fund; and the Marina Fund.
- d. From the Measure U1 Fund to the Workers' Compensation Fund
- e. From the Catastrophic Reserve Fund to the Playground Camp Fund
- f. From Gilman Sports Field Fund to Gilman Field Reserve Fund
- g. From Measure FF Fund to Paramedic Tax Fund.
- h. From the American Rescue Plan Fund to the General Fund; Sports Field Fund; Playground Camp Fund; Marina Fund; Off-Street Parking Fund; and Parking Meter Fund.
- i. From Capital Improvement Fund to PERS Savings Fund; Berkeley Repertory Theater Fund; and 2010 COP (Animal Shelter) Fund.
- j. To the Public Art Fund from the Parks Tax Fund; Capital Improvement Fund; and the Marina Fund.
- k. To CFD#1 District Fire Protection Bond (Measure Q) from Special Tax Bonds CFD#1 ML-ROOS.
- I. To Private Sewer Lateral Fund from Sanitary Sewer Operation Fund.
- m. To Catastrophic Loss Fund from Permit Service Center Fund.
- n. To Catastrophic Loss Fund from Unified Program (CUPA) Fund.
- o. To the Building Purchases and Management Fund from General Fund; Health (General) Fund; Rental Housing Safety Program Fund; Measure B Local Streets & Road Fund; Employee Training Fund; Zero Waste Fund; Sanitary Sewer Operation Fund; Clean Storm Water Fund; Permit Service Center Fund; Off Street Parking Fund; Parking Meter Fund; Unified Program (CUPA) Fund; Building Purchases & Management Fund; Building Maintenance Fund; Central Services Fund; and Health State Aide Realignment Trust Fund.
- p. To Equipment Replacement Fund from General Fund; Mental Health Services Act Fund; Health (Short/Doyle) Fund; Vector Control Fund; Paramedic Tax Fund; Playground Camp Fund; State Transportation Tax Fund; Rental Housing Safety

Program Fund; Parks Tax Fund; Street Light Assessment District Fund; Zero Waste Fund; Marina Operations/Maintenance Fund; Sanitary Sewer Operation Fund; Clean Storm Water Fund; Permit Service Center Fund; Parking Meter Fund; Equipment Maintenance Fund; Building Maintenance Fund; and Central Services Fund.

- q. To the Equipment Maintenance Fund from General Fund; Health (General) Fund; Mental Health Services Act Fund; Health (Short/Doyle) Fund; Vector Control Fund; Paramedic Tax Fund; Library - Discretionary Fund; Playground Camp Fund; State Transportation Tax Fund; Rental Housing Safety Program Fund; Rent Stabilization Board Fund; Parks Ta Fund; Street Light Assessment District Fund; FEMA Fund; Zero Waste Fund; Marina Operations/Maintenance Fund; Sanitary Sewer Operation Fund; Clean Storm Water Fund; Permit Service Center Fund; Off Street Parking Fund; Parking Meter Fund; Equipment Maintenance Fund; Building Maintenance Fund; and Central Services Fund.
- r. To the Building Maintenance Fund from the General Fund; Health (General) Fund; Health (Short/Doyle) Fund; Measure B Local Street & Road Fund; Parks Tax Fund; Street Light Assessment District Fund; Zero Waste Fund; Sanitary Sewer Operation Fund; Clean Storm Water Fund; Off Street Parking Fund; Parking Meter Fund; Equipment Maintenance Fund; Building Maintenance Fund; and Mental Health State Aid Realignment Fund.
- s. To the Central Services Fund from the General Fund; First Source Fund; Health (Short/Doyle) Fund; Library-Discretionary Fund; Playground Camp Fund; Rent Stabilization Board Fund; Zero Waste Fund; Marina Operations/Maintenance Fund; Sanitary Sewer Operation; Building Purchases & Management Fund; Building Maintenance Fund; Central Services Fund; and Mental Health State Aid Realignment Fund.
- t. To Information Technology Cost Allocation Plan Fund from General Fund; Target Case Management/Linkages Fund: Health (Short/Doyle); Library Fund; Playground Camp Fund; State Transportation Tax Fund; CDBG Fund; Rental Housing Safety Program; Rent Stabilization Board Fund; Parks Tax Fund; Street Assessment Light District Fund; Zero Waste Fund: Marina Operations/Maintenance Fund; Sanitary Sewer Operation; Clean Storm Water Fund; Permit Service Center Fund; Off Street Parking Fund; Parking Meter Fund; Unified Program (CUPA) Fund; Equipment Maintenance Fund; Building Maintenance Fund; Information Technology Cost Allocation Plan Fund; Health State Aid Realignment Trust Fund; and Mental Health State Aid Realignment Fund.
- u. To the Workers' Compensation Self-Insurance Fund from General Fund; Special Tax for Severely Disabled Measure E Fund; First Source Fund; HUD Fund; ESGP Fund; Health (General) Fund; Target Case Management/Linkages Fund; Mental Health Service Act Fund; Health (Short/Doyle) Fund; EPSDT Expansion Proposal Fund; Senior Nutrition (Title III) Fund; C.F.P. Title X Fund; Fund Raising Activities Fund; Berkeley Unified School District Grant; Vector Control Fund; Paramedic Tax Fund; Alameda County Grants Fund; Senior Supportive Social Services Fund;

Family Care Support Program Fund; Domestic Violence Prevention - Vital Statistics Fund; Affordable Housing Mitigation; Inclusionary Housing Program; Library – Discretionary Fund; Playground Camp Fund; Community Action Program Fund; State Proposition 172 Public Safety Fund; State Transportation Tax Fund; CDBG Fund; Rental Housing Safety Program; Measure B Local State & Road Fund: Measure B Bike & Pedestrian Fund; Measure B – Paratransit Fund; Measure F Alameda County Vehicle Registration Fee Streets & Roads Fund; Measure BB - Paratransit Fund; Fair Election Fund; Measure U1 Fund; One-Time Grant: No Cap Expense Fund; Rent Stabilization Board Fund; Parks Tax Fund; Measure GG Fire Prep Tax Fund: Street Lighting Assessment District Fund: Employee Training Fund; Private Percent – Art Fund; Measure T1 – Infrastructure & Facilities Fund; FUND\$ Replacement Fund; Capital Improvement Fund; FEMA Fund; CFD #1 District Fire Protect Bond Fund; Special Tax Bonds CFD#1 ML-ROOS Fund; Shelter+Care HUD Fund; Shelter+Care County Fund; Zero Waste Fund; Marina Operations/Maintenance Fund; Sanitary Sewer Operation Fund; Clean Storm Water Fund; Private Sewer Lateral Fund; Permit Service Center Fund; Off-Street Parking Fund; Parking Meter Fund; Unified Program (CUPA) Fund; Building Purchases & Management Fund; Equipment Replacement Fund; Equipment Maintenance Fund; Building Maintenance Fund; Central Services Fund; Workers' Compensation Fund; Public Liability Fund; Information Technology Cost Allocation Plan Fund; Health State Aid Realignment Trust Fund; Tobacco Control Trust Fund; Mental Health State Aid Realignment Fund; Alameda Abandoned Vehicle Abatement Authority; and Bio-Terrorism Grant Fund.

v. To the Sick Leave and Vacation Leave Accrual Fund from General Fund; Special Tax for Severely Disabled Measure E Fund; First Source Fund; HUD Fund; ESGP Fund; Health (General) Fund; Target Case Management/Linkages Fund; Mental Health Service Act Fund; Health (Short/Doyle) Fund; EPSDT Expansion Proposal Fund; Senior Nutrition (Title III) Fund; C.F.P. Title X Fund; Fund Raising Activities Fund; Berkeley Unified School District Grant; Vector Control Fund; Paramedic Tax Fund; Alameda County Grants Fund; Senior Supportive Social Services Fund; Family Care Support Program Fund; Domestic Violence Prevention - Vital Statistics Fund; Affordable Housing Mitigation; Inclusionary Housing Program; Library – Discretionary Fund; Playground Camp Fund; Community Action Program Fund; State Proposition 172 Public Safety Fund; State Transportation Tax Fund; CDBG Fund; Rental Housing Safety Program; Measure B Local State & Road Fund; Measure B Bike & Pedestrian Fund; Measure B – Paratransit Fund; Measure F Alameda County Vehicle Registration Fee Streets & Roads Fund; Measure BB - Paratransit Fund; Fair Election Fund; Measure U1 Fund; One-Time Grant: No Cap Expense Fund; Rent Stabilization Board Fund; Parks Tax Fund; Measure GG - Fire Prep Tax Fund; Street Lighting Assessment District Fund; Employee Training Fund; Private Percent – Art Fund; Measure T1 – Infrastructure & Facilities Fund; FUND\$ Replacement Fund; Capital Improvement Fund; FEMA Fund; CFD #1 District Fire Protect Bond Fund; Special Tax Bonds CFD#1 ML-ROOS Fund; Shelter+Care HUD Fund; Shelter+Care County Fund; Zero Waste Fund; Marina Operations/Maintenance Fund; Sanitary Sewer Operation Fund; Clean Storm Water Fund; Private Sewer Lateral Fund; Permit Service Center Fund; Off-Street Parking Fund; Parking Meter Fund; Unified Program (CUPA) Fund; Building Purchases & Management Fund; Equipment Replacement Fund; Equipment Maintenance Fund; Building Maintenance Fund; Central Services Fund; Workers' Compensation Fund; Public Liability Fund; Information Technology Cost Allocation Plan Fund; Health State Aid Realignment Trust Fund; Tobacco Control Trust Fund; Mental Health State Aid Realignment Fund; Alameda Abandoned Vehicle Abatement Authority; and Bio-Terrorism Grant Fund.

w. To the Payroll Deduction Trust Fund from General Fund; Special Tax for Severely Disabled Measure E Fund; First Source Fund; HUD Fund; ESGP Fund; Health (General) Fund; Target Case Management/Linkages Fund; Mental Health Service Act Fund; Health (Short/Doyle) Fund; EPSDT Expansion Proposal Fund; Senior Nutrition (Title III) Fund; C.F.P. Title X Fund; Fund Raising Activities Fund; Berkeley Unified School District Grant; Vector Control Fund; Paramedic Tax Fund; Alameda County Grants Fund; Senior Supportive Social Services Fund; Family Care Support Program Fund; Domestic Violence Prevention – Vital Statistics Fund; Affordable Housing Mitigation; Inclusionary Housing Program; Library -Discretionary Fund; Playground Camp Fund; Community Action Program Fund; State Proposition 172 Public Safety Fund; State Transportation Tax Fund; CDBG Fund; Rental Housing Safety Program; Measure B Local State & Road Fund; Measure B Bike & Pedestrian Fund; Measure B – Paratransit Fund; Measure F Alameda County Vehicle Registration Fee Streets & Roads Fund; Measure BB -Paratransit Fund; Fair Election Fund; Measure U1 Fund; One-Time Grant: No Cap Expense Fund; Rent Stabilization Board Fund; Parks Tax Fund; Measure GG -Fire Prep Tax Fund; Street Lighting Assessment District Fund; Employee Training Fund; Private Percent – Art Fund; Measure T1 – Infrastructure & Facilities Fund; FUND\$ Replacement Fund; Capital Improvement Fund; FEMA Fund; CFD #1 District Fire Protect Bond Fund; Special Tax Bonds CFD#1 ML-ROOS Fund; Shelter+Care HUD Fund; Shelter+Care County Fund; Zero Waste Fund; Marina Operations/Maintenance Fund; Sanitary Sewer Operation Fund; Clean Storm Water Fund; Private Sewer Lateral Fund; Permit Service Center Fund; Off-Street Parking Fund; Parking Meter Fund; Unified Program (CUPA) Fund; Building Purchases & Management Fund; Equipment Replacement Fund; Equipment Maintenance Fund: Building Maintenance Fund: Central Services Fund: Workers' Compensation Fund; Public Liability Fund; Information Technology Cost Allocation Plan Fund; Health State Aid Realignment Trust Fund; Tobacco Control Trust Fund; Mental Health State Aid Realignment Fund; Alameda Abandoned Vehicle Abatement Authority; and Bio-Terrorism Grant Fund.

<u>Section 3.</u> Copies of this Ordinance shall be posted for two days prior to adoption in the display case located near the walkway in front of Council Chambers, 2134 Martin Luther King Jr. Way. Within 15 days of adoption, copies of this Ordinance shall be filed at each branch of the Berkeley Public Library and the title shall be published in a newspaper of general circulation.

Attachment for Annual Appropriations Ordinance - Fiscal Year 2023

REVOLVING FUNDS/INTERNAL SERVICE FUNDS

Appropriations are identified with revolving and internal service funds. Such funds derive revenue by virtue of payment from other fund sources as benefits are received by such funds, and the total is reflected in the "Less Revolving Funds and Internal Service Funds" in item I. The funds are:

Employee Training Fund	949,429
Equipment Replacement Fund	11,947,462
Equipment Maintenance Fund	10,211,653
Building Maintenance Fund	5,045,988
Central Services Fund	413,953
Workers' Compensation Fund	6,488,740
Public Liability Fund	4,458,560
Information Technology Fund	 20,140,564
Subtotal Revolving/Internal Service Funds	\$ 59,656,349

DUAL APPROPRIATIONS - WORKING BUDGET

Dual appropriations are identified with revenues generated by one fund and transferred to another fund. Both funds are credited with the applicable revenue, and the total is reflected in the "Less Dual Appropriations" in item I. The dual appropriations are:

Transfers to the General Fund	
Indirect Cost Reimbursement	
CDBG Fund	176,194
Street Light Assessment District Fund	155,018
Zero Waste Fund	2,727,548
Marina Enterprise Fund	456,077
Sanitary Sewer Fund	1,354,004
Clean Storm Water Fund	311,321
Permit Service Center Fund	1,979,790
Unified Program (CUPA) Fund	 88,337
Subtotal Transfers to General Fund:	\$ 7,248,289

	554 004
Transfer to Safety Members Pension Fund from General Fund	551,804
Transfer to Measure U1 Fund from General Fund	4,900,000
Transfer to Stability Reserve Fund from General Fund	3,025,000
Transfer to Catastrophic Reserve Fund from General Fund	2,475,000
Transfer to PERS Savings Fund from General Fund	2,000,000
Transfer to Health State Aid Realignment from General Fund	1,953,018
Transfer to Fair Election Fund from General Fund	505,002
Transfer to Capital Improvement Fund (CIP) from General Fund	19,000,905
Transfer to Phone System Replacement - VOIP from General Fund	449,408
Transfer to Equipment Replacement Fund from General Fund	1,081,699
Transfer to Public Liability Fund from General Fund	3,895,888
Transfer to Catastrophic Loss Fund from General Fund	5,025,184
Transfer to IT Cost Allocation Fund from General Fund	71,335
Transfer to Police Employee Retiree Health Assistance Plan from General Fund	400,136
Transfer to Sick Leave Entitlement Fund from General Fund	201,501
Transfer to Employee Training from GF-Payroll Deduction Trust	750,000
Transfer to General Fund from Health State Aid Realignment Fund	2,643,280
Transfer to Paramedic Tax Fund from Measure FF - Public Safety Fund	757,925
Transfer to General Fund from Amercian Rescue Plan Fund	12,271,612
Transfer to Paramedic Tax Fund from American Rescue Plan Fund	2,614,331
Transfer to Marina Fund from American Rescue Plan Fund	1,150,000
Transfer to Off-Street Parking Fund from American Rescue Plan Fund	200,000
Transfer to Parking Meter Fund from American Rescue Plan Fund	2,700,000
Transfer from CIP Fund to PERS Savings Fund	151,632
Transfer to Berkeley Repertory Theater Debt Service Fund from CIP Fund	499,802
Transfer from CIP Fund to 2010 COP (Animal Shelter) Fund	402,613
Transfer to Private Sewer Lateral Fund from Sewer Fund	90,501
Transfer to Catastrophic Loss Fund from Permit Service Center Fund	50,555
Transfer to Catastrophic Loss Fund from Unified Program (CUPA) Fund	5,082
Transfer to General Fund from Parking Meter Fund	1,742,288
Transfer to General Fund from IT Cost Allocation Fund	438,968
Transfer to CFD#1 ML-ROOS Fund from CFD No. 1 Disaster Fire Protection	320,651
Transfer to Special Tax Bonds CFD#1 ML-ROOS from CFD#1 District Fire Protect Bond	0
(Measure Q)	·
Transfer to GF - Payroll Deduction Trust Fund from Sick Leave Entitlement Fund	273,854
Transfer to First Source Fund from Parks Tax Fund	6,675
Transfer to First Source Fund from Capital Improvement Fund	29,943
Transfer to First Source Fund from Marina Fund	2,625
Transfer to Public Art Fund from Parks Tax Fund	11,681
Transfer to Public Art Fund from Capital Improvement Fund	52,400
Transfer to Public Art Fund from Marina Fund	4,594
Subtotal Transfers to Other Funds:	72,706,892
	12,100,002
Sub-Total Dual Appropriations	79,955,181
Grand Total Dual Appropriations	139,611,530

SUMMARY OF APPROPRIATIONS BY FUND

		,,		2nd AAO		
		FY 2023		Other	Total	FY 2023
RMA	und	Revised #1	Dooppropriations	Adjuctments	Amond	Douter J #2
nd # Fu	eneral Fund Discretionary	303,276,062	Reappropriations 100,000	Adjustments 2,268,270	Amend. 2,368,270	Revised #2 305,644,3
	Aeasure U1 - Housing	7,828,658	-	2,208,270	2,308,270 2,167,500	9,996,1
	Climate Equity Action	600,000	_	2,107,500	2,107,500	9,990,1 600,0
	ibrary - Tax	25,106,980	-	-	-	25,106,9
	ibrary - Grants	66,854		30,071	30,071	23,100,9
	ibrary - Friends & Gift	150,208	-	30,071	- 30,071	90,9 150,2
	ibrary - Foundation	200,000		50,000	50,000	250,0
	sset Forefeiture	200,000		50,000	50,000	200,0
	pecial Tax Measure E	1,590,735			-	1,590,7
	irst Source Fund	48.500		_	_	48,5
	ec 108 Loan Gty Asst.	587,612	_	-	-	587,6
	und Raising Activities	111,073	_	-	-	111,0
	ilman Sports Field	328,920	_	109,260	109,260	438,1
	nimal Shelter	63,005	_	-	-	63,0
	aramedic Tax	5,221,790	_	-	_	5,221,7
	A Energy	44,249	_	-	_	44,2
	omestic Violence Prev - Vit Stat	26,102			_	26,1
	ffordable Housing Mitigation	7,174,616		1,694,783	1,694,783	8,869,3
	ffordable Child Care	19,912		1,004,700	1,004,700	19,9
	iclusionary Housing Program	587,181			_	587,
	ondo Conversion	121,339	-	608,406	608,406	729,7
	layground Camp	9,924,791	67,703	101,300	169,003	10,093,7
	tate-Prop 172 Pub.Safety	1,198,563	07,705	101,500	-	1,198,
	tate Transportation Tax	9,679,283		_	_	9,679,2
127 C	•	7,093,765			_	7,093,
	ental Housing Safety Program	1,990,846			_	1,990,8
	Aeasure B - Local St & Road	1,496,473		118,000	118,000	1,614,4
	leasure B - Bike and Pedestrian	189,813		-	-	189,8
	Aeasure B - Paratransit	54,403			_	54,4
	Aeasure F Alameda County VRF St & Rd	1,724,951		255,100	255,100	1,980,0
	leasure BB - Local St & Road	19,539,112		(155,975)	(155,975)	19,383,7
	<i>l</i> eaure BB - Bike & Pedestrian	2,234,162		(23,969)	(23,969)	2,210,
	Aeasure BB - Paratransit	953,349		139,569	139,569	1,092,9
	Dinetime FD	19,080	_	159,509	159,509	1,092,0
	arks Tax	18,974,506		313,573	313,573	19,288,0
	leasure GG - Fire Prep Tax	5,509,760	_	1,600,000	1,600,000	7,109,1
	treetlight Assesment District	4,231,478	_	-	1,000,000	4,231,4
	erkeley Bus Ec Dev	586,414			_	586,4
145 Ba		952	_	-	-	000,
	mployee Training	949,429	_	-	-	949,4
	C Settlement	6,442,870	_	250,000	250.000	6,692,8
	ultural Trust	1,072,975		200,000	200,000	1,072,9
	rivate Party Sidewalks	750,000			_	750,
	ublic Art Fund	210,142		-	-	210,
	ital & Health Statistics Trust Fund	74,903		-	-	210, 74,
	Ith State Aid Realign Trust	3,961,045		-	-	3,961,
	obacco Cont.Trust	379,256		- 6,853	- 6,853	3,901,
	lental Health State Aid Realign	4,702,104			- 0,000	4,702,
	itizens Option Public Safety Trust	525,193		-	-	4,702, 525,
	lameda Cty Abandoned Vehicle Abatement	137,256		-	-	137,2
	leasure FF	11,347,938	_	-	-	11,347,9
	asule FF Fair Elections	510,868	-	-	-	510,8
	perating Grants - State	7,011,050	-	-	-	7,011,
	apital Grants - Federal	2,063,382	_	-	-	2,063,
	apital Grants - Federal	10,627,045	-	- 46.060	- 46,060	2,003,
	apital Grants - State	3,182,863	-	(180,000)	46,060 (180,000)	3,002,8
	DTS DUI Enforcement Education Prg.	317,060	-	(100,000)	(100,000)	3,002,0 317,0
	UD/Home	811,549	-	- 1,189,752	- 1,189,752	2,001,3
310 F			-			
		617,433 3 518 552	-	300,000 14,091	300,000 14,091	917,4 3 532 (
	ealth (General) arget Case Management Linkages	3,518,552	-			3,532,
	arget Case Management Linkages	1,011,166	-	18,500	18,500	1,029,
	lameda County Tay Tip	35,812	-	-	-	35,8
	lental Health Service Act	13,580,495	-	-	-	13,580,4
	ealth (Short/Doyle)	7,074,965	-	-	-	7,074,9
	PSDT Expansion Proposal	500,241	-	-	-	500,2
	Icoholic Bev Ctr OTS/UC	128,105	-	-	-	128,1
319 Yo	outh Lunch	279,464	-	-	-	279

SUMMARY OF APPROPRIATIONS BY FUND

		EV cooc		2nd AAO	T	EV 6665
		FY 2023		Other	Total	FY 2023
MA	_ .	Revised #1				
	Fund	440 707	Reappropriations	Adjustments	Amend.	Revised #2
	Sr. Nutrition Title III	146,787	-	49,582	49,582	196,3
	CFP Title X	140,317	-	55,000	55,000	195,3
	BUSD Grant	392,232	-	-	-	392,2
	Vector Control	285,817	-	-	-	285,8
326	Alameda County Grants	791,346	-	-	-	791,3
327	Senior Supportive Social Services	124,403	-	24,555	24,555	148,9
328	Family Care Support Program	91,365	-	51,033	51,033	142,3
	CA Integrated Waste Management	21,511			-	21,5
	Housing Mitigation	1,605,883	-	24,408	24,408	1,630,2
	CALHOME	363,100	_	,	,	363,1
	Community Action	570,086	_	_	_	570,0
	One-Time Grant: No Cap Exp	19,190,305	9,266	5,384,407	5,393,673	24,583,9
	Bay Area Air Quality Management	117,000		5,504,407	5,555,075	24,505,5
			-	-	-	-
	MTC	812,548	-	-	-	812,
	FEMA	1,358,059	-	-	-	1,358,
	Alameda Cty Waste Mgt.	1,162,565	-	-	-	1,162,
343	State Dept Conserv/Recylg	28,000	-	-	-	28,0
344	CALTRANS Grant	190,460	-	-	-	190,4
346	Safe Routes	9,757	-	-	-	9,
	Shelter+Care HUD	6,348,578	-	-	-	6,348,
	Shelter+Care County	886,153	_	10,000	10,000	896,
	JAG Grant	55,650	-	10,000	10,000	55,
			-	- 50 644	50 644	
	Bioterrorism Grant	930,941	-	52,641	52,641	983,
	UASI	1,345	-	-	-	1,
	ARPA - Local Fiscal Recovery Fund	22,615,918	-	4,910,146	4,910,146	27,526,
	Capital Improvement Fund	33,852,196	-	1,885	1,885	33,854,
502	Phone System Replacement	478,794	-	-	-	478,
503	FUND\$ Replacement	4,862,196	-	-	-	4,862,
504	PEG-Public, Education & Government	100,000	-	-	-	100,
	Meas M - Streets and Watershed Improvements	926,720	-	-	-	926,
	Measure T1 - Infra & Facil.	27,314,362	19,996	100,000	119,996	27,434,
	Measure O	24,131,581	-	100,000	110,000	24,131,
			-	-	-	
	09 Measure FF Debt Service	1,343,638	-	-	-	1,343,
	2015 GORBS	2,051,966	-	-	-	2,051,
	2012 Lease Revenue Bonds BJPFA	502,238	-	-	-	502,
555	2015 GORBS - 2002 G.O. Refunding Bonds	379,561	-	-	-	379,
556	2015 GORBS (2007, Series A)	142,865	-	-	-	142,
557	2015 GORBS (2008 Measure I)	481,286	-	-	-	481,
	2010 COP (Animal Shelter)	406,991	-	-	-	406,
	Measure M GO Street & Water Imps	740,738		896.875	896,875	1,637,
	Infrastucture & Facilities Measure T1		-			
		1,731,181	-	2,759,200	2,759,200	4,490,
	Measure O - Housing Bonds	2,023,940	-	1,584,368	1,584,368	3,608,
	Zero Waste	60,533,186	-	-	-	60,533,
607	Dept. of Boat and Waterways	49,000	102	-	102	49,
608	Marina Operation	11,966,589	6,618	91,200	97,818	12,064
611	Sewer	50,218,051	-	-	-	50,218,
612	Private Sewer Lateral FD	172,628	-	-	-	172
	Clean Storm Water	7,407,571	_	_	-	7,407,
	Permit Service Center	24,052,454	_		_	24,052,
			-	-		
	Unified Program (CUPA)	929,413	-	-	-	929,
	Off Street Parking	7,447,713	-	-	-	7,447,
	Parking Meter	11,487,009	-	-	-	11,487,
636	Building Purchases and Management	3,855,070	-	-	-	3,855,
671	Equipment Replacement	11,947,462	-	-	-	11,947,
672	Equipment Maintenance	10,211,653	-	-	-	10,211,
	Building Maintenance Fund	5,045,988	-	-	-	5,045,
	Central Services	413,953	_	_	_	413,
	Workers Compensation	6,488,740		-	-	
	•		-	-		6,488,
	Public Liability	4,458,560	-	-	-	4,458,
	Information Technology	20,140,564	-	-	-	20,140,
	RETMED IBE	1,445	-	-	-	1,
723	RETMED LC1	14,704	-	-	-	14,
	RETMED Z1	1,467	-	-	-	1,
	RETMED Z26	6,053	_	_	_	6,
			-	-	-	
	RETMED 535	21,015	-	-	-	21,
	RETMED 790	19,839	-	-	-	19,
731	POL EE RET	6,967	-	-	-	6,

Page 19 of 27

SUMMARY OF APPROPRIATIONS BY FUND

	FY 2023		Other	Total	FY 2023
ERMA	Revised #1				
Fund # Fund		Reappropriations	Adjustments	Amend.	Revised #2
736 FIRE MEDIC	16,557	-	-	-	16,557
762 Successor Agency - Savo DSF	57,120	-	-	-	57,120
776 Thousand Oaks Underground	98,448	-	-	-	98,448
777 Measure H - School Tax	500,002	-	-	-	500,002
778 Measure Q - CFD#1 Dis. Fire Protect Bond	1,399,997	-	320,651	320,651	1,720,648
779 Spl Tax Bds. CFD#1 ML-ROOS	2,824,802	-	-	-	2,824,802
781 Berkeley Tourism BID	632,704	-	300,000	300,000	932,704
782 Elmwood Business Improvement District	63,519	-	-	-	63,519
783 Solano Ave BID	35,082	-	-	-	35,082
784 Telegraph Avenue Bus. Imp. District	583,315	-	-	-	583,315
785 North Shattuck BID	210,363	-	-	-	210,363
786 Downtown Berkeley Prop & Improv. District	1,618,196	-	-	-	1,618,196
801 Rent Board	7,239,344	-	-	-	7,239,344
GROSS EXPENDITURE:	932,466,575	203,685	27,537,095	27,740,780	960,207,355
Dual Appropriations	(81,673,325)	-	1,718,144	1,718,144	(79,955,181)
Revolving & Internal Service Funds	(59,656,349)	-	-	-	(59,656,349)
NET EXPENDITURE:	791,136,901	203,685	29,255,239	29,458,924	820,595,825

Page 20 of 27

FY 2022 RECOMMENDED CARRYOVER AND FY 2023 RECOMMENDED ADJUSTMENT (AAO#2)

Item #	Fund #	Fund Name	Department	Recommended Carryover	Recommended Adjustment	Project Number	Description/Project name	Mandated by Law	Authorized by Council	City Manager Request	
1	011	General Fund	City Clerk	\$0	\$375,831		November 2022 Election Cost	x			Appropriate funding to cover the cost for the November 2022 election.
2	011	General Fund	Health, Housing & Community Services	\$100,000	\$0	HHOGFD2302	Homeless Outreach Coordinator			х	Appropriate funding for Homeless Outreach Coordinator, South Shattuck and Adeline
3	011	General Fund	Non-Departmental	\$0	\$1,522,439		Strategic Reserve Fund and Catastrophic Fund		x		Appropriate FY 2022 Excess Equity allocation to the Strategic Reserve Fund (\$837,341) and to the Catastrophic Reserve Fund (\$685,098)
4	011	General Fund	Parks, Recreation, and Waterfront	\$0	\$200,000	PRWEM23002	Storm Damage Tree Removal			Х	Appropriate funding for the clean-up of the tree-related storm damage
5	011	General Fund	Police	\$0	\$50,000		Staffing Assessment			X	Appropriate additional funding from a Tier 1 item to study BPD staffing and make staffing recommendations to optimize police resources in our response to public safety needs in Berkeley
6	011	General Fund	Rent Stabilization Board	\$0	\$120,000		Outreach for Eviction Moratorium		×	Х	Appropriate funding for the Rent Board to carryout mailings and outreach for the Eviction Moratorium Transition and End
	011 Total			\$100,000	\$2,268,270						
7	016	Measure U1	Health, Housing & Community Services	\$0	\$1,867,500		Berkeley Way, BFHP Hope Center TH			х	Appropriate funding for Berkeley Way, BFHP Hope Center TH, CT#32000250
8	016	Measure U1	Health, Housing & Community Services	\$0	\$300,000		Housing Retention Program			Х	Increase Funding for Housing Retention Program, RESO# 70,700
	016 Total			\$0	\$2,167,500						
9	103	Library Grants	Library		\$30,071	LB2327	FY 2023 Grant: Lunch at the Library				Appropriate funding from a grant from California State Library: Lunch at the Library
	103 Total			\$0	\$30,071						
10	105	Library Foundation	Library	\$0	\$50,000		Heather McGhee Appearance at North Branch				Programming funds for appearance by Heather McGhee and Savala Nolan of the UC Berkeley School of Law at Northbrae Church on May 23, 2023
	105 Total			\$0	\$50,000						
11	113	Gilman Sports Field	Parks, Recreation, and Waterfront	\$0	\$100,000		Gilman Turf Replacement			Х	Add funding to increase Gilman Sports Field Fund for a transfer out to Gilman Turf Replacement

Page 21 of 27

FY 2022 RECOMMENDED CARRYOVER AND FY 2023 RECOMMENDED ADJUSTMENT (AAO#2)

Item #	Fund #	Fund Name	Department	Recommended Carryover	Recommended Adjustment	Project Number	Description/Project name	Mandated by Law	Authorized by Council	City Manager Request	
12	113	Gilman Sports Field	Parks, Recreation, and Waterfront	\$0	\$9,260		PG&E Costs			X	Add funds to cover the projected increase in PGE costs
	113 Total			\$0	\$109,260						
13	120	Affordable Housing Mitigation	Health, Housing & Community Services	\$0	\$1,694,783		Housing Trust Fund Projects, St. Paul, Ephesian			Х	Appropriate funding for the Housing Trust Fund Projects, St. Paul, Ephesian
	120 Total			\$0	\$1,694,783						
14	123	Condo Conversion Program	Health, Housing & Community Services	\$0	\$608,406		Housing Trust Fund Projects, Ephesian			х	Appropriate funding for the Housing Trust Fund Projects, Ephesian
	123 Total			\$0	\$608,406						
15	125	Playground Camp	Parks, Recreation, and Waterfront	\$0	\$96,300	PRWCP22001	BTC Start-up Costs			x	Add funds for Berkeley Tuolumne Camp Inventory
16	125	Playground Camp	Parks, Recreation, and Waterfront	\$67,703	\$0	PRWEM16004	Cazadero Camp Landslide			Х	Carryover funds for the Cazadero Camp Landslide project to pay a final invoice
17	125	Playground Camp	Parks, Recreation, and Waterfront	\$0	\$5,000	PRWCP23002	FOBTC Tracking			х	Appropriate donation from the Friends of the Berkeley Tuolumne Camp
	125 Total			\$67,703	\$101,300						
18	130	Measure B - Local Streets and Roads	Public Works	\$0	\$118,000	PWTRCS2203	University Avenue Bus Stop			х	Appropriate additional funding for the continuation of the University Avenue Bus Stop project
	130 Total			\$0	\$118,000						
19	133	Measure F-ALA VRF	Public Works	\$0	\$40,000	PWTRBP2202	HSIP SACRAMENTO PED XING SAFETY ENH			x	Appropriate new funding for the HSIIP Sacramento Ped Xing Safety project
20	133	Measure F-ALA VRF	Public Works	\$0	\$215,100	PWTRBP2201	MLK JR WAY VISION ZERO QUICK BUILD			х	Appropriate additional funding for the continuation of the MLK Jr Way Vision Zero Quick Build project
	133 Total			\$0	\$255,100						
21	134	Measure BB - Local Streets & Roads	Public Works	\$0	(\$155,975)	PWTRPL2202	BeST Plan Update			Х	Reverse appropriation for the BeST Plan Update included in FY 2023 AAO #1 as funds are no longer needed.
	134 Total			\$0	(\$155,975)						

Page 22 of 27

FY 2022 RECOMMENDED CARRYOVER AND FY 2023 RECOMMENDED ADJUSTMENT (AAO#2)

Item #	Fund #	Fund Name	Department	Recommended Carryover	Recommended Adjustment	Project Number	Description/Project name	Mandated by Law	Authorized by Council	City Manager Request	
22	135	Measure BB - Bike & Ped	Public Works	\$0	(\$23,969)	PWTRBP2205	WOOLSEY-FULTON BIKE BLVD STI FUNDS				Reverse AAO#1 to adjust project budget of Woolsey-Fulton Bike Blvd STI project
	135 Total			\$0	(\$23,969)						
23	136	Measure BB - Paratransit	Health, Housing & Community Services	\$0	\$139,569	HHAMBB2301	AG Paratransit Measure BB			X	Additional funds needed to cover increase in taxi script redemption costs and van ride costs and to cover expenses charged to Measure B - Paratransit Fund and reclassified to Measure BB - Paratransit Fund
	136 Total			\$0	\$139,569						
24	138	Parks Tax	Parks, Recreation, and Waterfront	\$0	\$100,000	PRWPK23001	600 Addison Project			х	Appropriate additional funding for the continuation of the 600 Addison project
25	138	Parks Tax	Parks, Recreation, and Waterfront	\$0	\$900		Bessemer Donation- Monkey Island			Х	Appropriate funding from donation to the Monkey Island project
26	138	Parks Tax	Parks, Recreation, and Waterfront	\$0	\$88,545		EBMUD Costs			Х	Add funds to cover projected increases in EBMUD costs
27	138	Parks Tax	Parks, Recreation, and Waterfront	\$0	\$50,477		NexGen Software Maintenance			х	Appropriate funding for NexGen software maintenance
28	138	Parks Tax	Parks, Recreation, and Waterfront	\$0	\$60,651	PRWPK20003	Ohlone Park Improvements			х	Appropriate funds for the Ohlone Park Improvement Project
29	138	Parks Tax	Parks, Recreation, and Waterfront	\$0	\$13,000		PG&E Costs			Х	Add funds to cover the projected increase in PGE costs
	138 Total			\$0	\$313,573						
30	140	Measure GG	Fire	\$0	\$1,600,000		Fire Overtime			х	Estimated additional Overtime Budget needed to cover Overtime expenses in FY 2023
	140 Total			\$0	\$1,600,000						
31	147	UC Settlement	Health, Housing & Community Services	\$0	\$250,000		Village of Love			Х	Appropriate funding for Village of Love Community Agency Funding
	147 Total			\$0	\$250,000						
32	157	Tobacco Control	Health, Housing & Community Services	\$0	\$6,853	HHPLLA2301	LLA - Tobacco State Tobacco			x	Approved additional allocation of unexpended carryover from previous Grant Cycle.

Page 23 of 27

FY 2022 RECOMMENDED CARRYOVER AND FY 2023 RECOMMENDED ADJUSTMENT (AAO#2)

Item #	Fund #	Fund Name	Department	Recommended Carryover	Recommended Adjustment	Project Number	Description/Project name	Mandated by Law	Authorized by Council	City Manager Request	
	157 Total			\$0	\$6,853					Request	
33	306	Capital Grants - State	Public Works	\$0	\$100,119	PWTRBP1802	Milvia Bikeway Project			X	Appropriate grant funding for continuation of and payment of invoices for the Milvia Bikeway project.
34	306	Capital Grants - State	Public Works	\$0	(\$54,059)	PWTRBP2205	WOOLSEY-FULTON BIKE BLVD STI FUNDS			х	Reverse AAO#1 to adjust project budget of Woolsey-Fulton Bike Blvd STI project
	306 Total			\$0	\$46,060						
35	307	Capital Grants - Local	Public Works	\$0	(\$180,000)	PWTRCS2204	Telegraph Study & PE			x	Reverse AAO#1 to adjust project budget for Telegraph Study and PE
	307 Total			\$0	(\$180,000)						
36	310	HUD/HOME	Health, Housing & Community Services	\$0	\$1,066,034		Blake Street Apartments		x		Add HOME Funds for the Blake Street Apartments project in place of other funding sources. All new funds being added, FY 2023 grant allocation and program income received.
37	310	HUD/HOME	Health, Housing & Community Services	\$0	\$123,718		HOME Grant-The Grinnell Project (formerly Blake Apts)			х	Appropriate funding for HOME Grant The Grinnell Project (formerly Blake Apts.)
	310 Total			\$0	\$1,189,752						
38	311	Housing Mitigation	Health, Housing & Community Services	\$0	\$300,000		ESG-CARES Act			x	Appropriate remaining balance of the HESG- CARES Act
	311 Total			\$0	\$300,000						
39	312	Health (General)	HHCS	\$0	\$10,825	HHOTBR2301	TB REAL-TIME ALLOTMENT GRANT			x	Allocation increased for FY23
40	312	Health (General)	HHCS	\$0	\$3,266	HHOTBR2303	TB U4U Y2 ALLOTMENT			х	Allocation for FY23
	312 Total			\$0	\$14,091						
41	313	TCM/Link	Health, Housing & Community Services	\$0	\$18,500	HHAMAA2301	AG MAA			X	Appropriate funding for the projected cost for the FY 2023 Aging Target Case Management expenditures
	313 Total			\$0	\$18,500						

Page 24 of 27

FY 2022 RECOMMENDED CARRYOVER AND FY 2023 RECOMMENDED ADJUSTMENT (AAO#2)

Item #	Fund #	Fund Name	Department	Recommended Carryover	Recommended Adjustment	Project Number	Description/Project name	Mandated by Law	Authorized by Council	City Manager Request	Comments/Justification
42	320	SR. Nutrition (Title III)	Health, Housing & Community Services	\$0	\$17,998	HHACON2301	Congregate Meals				One time Only and ARPA increases
43	320	SR. Nutrition (Title III)	Health, Housing & Community Services	\$0	\$31,584	HHAMOW2301	Meals on Wheels			х	One time Only and ARPA increases
	320 Total			\$0	\$49,582						
44	321	CFP Title X	Health, Housing & Community Services	\$0	\$30,000	HHPTIX2402	Title X				Allocation for 3 months (April 2023 to June 2023)
45	321	CFP Title X	Health, Housing & Community Services	\$0	\$25,000	HHPTIX2303	Title X Telehealth Project			х	Appropriate grant funds for the Title X Telehealth Project that must be spent by March 31, 2023
	321 Total			\$0	\$55,000						
46	327	SR SUPPORTIVE SOCIAL SERV	Health, Housing & Community Services	\$0	\$24,555	HHAINA2301	Information and Assistance			x	One time Only and ARPA increases
	327 Total			\$0	\$24,555						
47	328	FAMILY CARE SUPPORT PROG	Health, Housing & Community Services	\$0	\$43,852	HHACAR2301	Family Caregiver			x	One time Only and ARPA increases
48	328	FAMILY CARE SUPPORT PROG	Health, Housing & Community Services	\$0	\$7,181	HHASRA2301	Senior Center Activities			х	ARPA increase
	328 Total			\$0	\$51,033						
49	331	Housing Mitigation	Health, Housing & Community Services	\$0	\$24,408		Housing Trust Fund Projects, Ephesian			x	Housing Trust Fund Projects, Ephesian
	331 Total			\$0	\$24,408						
50	336	One Time Grant: No Cap	Health, Housing & Community Services	\$0	\$304,095		ELC Expansion			x	Increase based on approved allocation
51	336	One Time Grant: No Cap	Health, Housing & Community Services	\$0	\$2,251,256		Project HomeKey			X	Appropriate funding to cover pass-through wire payment for project HomeKey from the State to Golden Bear Homes LP
52	336	One Time Grant: No Cap	Health, Housing & Community Services	\$0	\$430,000		Project HomeKey			x	Funds from the State of California Housing & Community Development Department for Project HomeKey passed through to the developer

Page 25 of 27

FY 2022 RECOMMENDED CARRYOVER AND FY 2023 RECOMMENDED ADJUSTMENT (AAO#2)

Item #	Fund #	Fund Name	Department	Recommended	Recommended	Project Number		Mandated by	Authorized	City	Comments/Justification
				Carryover	Adjustment		name	Law	by Council	Manager Request	
53	336	One Time Grant: No Cap	Health, Housing & Community Services	\$0	\$1,651,111	HHMSPMHS23	Special Project MHSSA				Appropriate remaining balance of Mental Health Services Oversight & Accountability Grant funds for mental health services for
54	336	One Time Grant: No Cap	Parks, Recreation, and Waterfront	\$0	\$503,328	PRWT119004	Grove Park Phase 2		X		Appropriate grant funding authorized by Council (Per Capital Grant Reso. No. 70,094- N.S., and RIRE Grant Reso. No. 70,095- N.S.) for the Grove Park Phase 2 capital project
55	336	One Time Grant: No Cap	Parks, Recreation, and Waterfront	\$9,266	\$0	PRWT119007	Pier Ferry Study Project			х	Carryover of funds for the Pier Ferry Study project
56	336	One Time Grant: No Cap	Planning & Development	\$0	\$69,037		ABAG/MTC Grant			x	Appropriate MTC/ABAG Grant to pay for a portion of a 3 year project based Senior Planner position to develop a specific plan for the San Pablo Avenue Priority
57	336	One Time Grant: No Cap	Planning & Development	\$0	\$10,000		EBCE Grant		X		Appropriate EBCE grant funding for Reach Code support authorized by Council through Resolution No. 69,629-N.S. dated 12/01/2020
58	336	One Time Grant: No Cap	Public Works	\$0	\$165,580		SB 1383 Local Assistance Grant Program			x	Appropriate CalRecycle SB 1383 Local Assistance Grant
	336 Total			\$9,266	\$5,384,407						
59	348	Shelter+Care County	Health, Housing & Community Services	\$0	\$10,000		Shelter Plus Care- County			x	Appropriate funding for Shelter Plus Care- Alameda County Housing Assistance Payments
	348 Total			\$0	\$10,000						
60	350	Bio-Terrorism Grant	Health, Housing & Community Services	\$0	\$1,267	HHPCRI2301	PH Cities Readiness Initiative			х	Revise grant budget to match approved allocation amount
61	350	Bio-Terrorism Grant	Health, Housing & Community Services	\$0	\$51,374	HHPHEP2301	PH Emergency Preparedness			х	Revise grant budget to match approved allocation amount
	350 Total			\$0	\$52,641						
62	354	ARPA Recovery	Health, Housing & Community Services	\$0	\$4,910,146	HHOARP2201	ARPA Specialized Care Unit Admin		x		Appropriate funding for the Specialized Care Unit Resolution No. 70,642-N.S.
	354 Total			\$0	\$4,910,146						
63	501	CIP Fund	Health, Housing & Community Services		\$1,885		Housing Trust Fund - CIP Fund			x	Appropriate Housing Trust Fund - GF for remaining Resources for Community Development Contract. Res. No. 69,513-N.S.

Page 26 of 27

FY 2022 RECOMMENDED CARRYOVER AND FY 2023 RECOMMENDED ADJUSTMENT (AAO#2)

Item #	Fund #	Fund Name	Department	Recommended Carryover	Recommended Adjustment	Project Number	Description/Project name	Mandated by Law	Authorized by Council	City Manager Request	Comments/Justification
	501 Total			\$0	\$1,885					noquoor	
64	511	Measure T1	Parks, Recreation, and Waterfront	\$0	\$100,000	PRWPK20003	Ohlone Park Improvements			х	Appropriate funds for the Ohlone Park Improvement Project
65	511	Measure T1	Public Works	\$19,996	\$0	PWT1CB2204	Fire Station #2 Improvements			х	Carryover funds for the Fire Station #2 Improvement Project to pay an outstanding invoice
	511 Total			\$19,996	\$100,000						
66	559	Measure M - Street and Watershed Improvements	Non-Departmental	\$0	\$896,875		Debt Service Budget			х	Revise debt service budget for FY 2023 to cover principal and interest payments
	559 Total			\$0	\$896,875						
67	560	Measure T1 - Infrastructure and Facilities	Non-Departmental	\$0	\$2,759,200		Debt Service Budget			x	Revise debt service budget for FY 2023 to cover principal and interest payments
	560 Total			\$0	\$2,759,200						
68	561	Measure O	Non-Departmental	\$0	\$1,584,368		Debt Service Budget			х	Revise debt service budget for FY 2023 to cover principal and interest payments
	561 Total			\$0	\$1,584,368						
69	607	Department of Boating & Waterways	Parks, Recreation, and Waterfront	\$102	\$0	PRWWF22010	DBW BSEE Grant			х	Carryover of DBAW Grant funds
	607 Total			\$102	\$0						
70	608	Marina Fund	Parks, Recreation, and Waterfront	\$0	\$3,400		Linda Lo Memorial Park Bench		х		Appropriate funds for a memorial bench in honor of Linda Loh.
71	608	Marina Fund	Parks, Recreation, and Waterfront	\$0	\$87,800		PG&E Costs			х	Add funds to cover the projected increase in PGE costs
72	608	Marina Fund	Parks, Recreation, and Waterfront	\$1,075	\$0	PRWT119007	Pier Ferry Study Project	:		х	Carryover of funds for the Pier Ferry Study project
73	608	Marina Fund	Parks, Recreation, and Waterfront	\$5,543	\$0	PRWWF19002	Sea Level Rise Project			Х	Carryover of funds for the Sea Level Rise Project
	608 Total			\$6,618	\$91,200						

Page 27 of 27

FY 2022 RECOMMENDED CARRYOVER AND FY 2023 RECOMMENDED ADJUSTMENT (AAO#2)

Item #	Fund #	Fund Name	Department	Recommended	Recommended	Project Number	Description/Project	Mandated by	Authorized	City	Comments/Justification
				Carryover	Adjustment		name	Law	by Council	Manager	
										Request	
74	778		Non-Departmental	\$0	\$320,651		Interfund Transfer			Х	Transfer funds back to Fund 779 to help
		CFD No 1 Disaster Fire									balance negative fund balance as tax
		Prot									revenues are no longer being collected
	778 Total			\$0	\$320,651						
75	781	Berkeley Tourism	City Manager's Office	\$0	\$300,000		Tourism BID Contract			Х	Revise expenditure budget for Tourism BID
		Business Improvement									contract with Visit Berkeley based on
		District									projected revenues for FY 2023
	781 Total			\$0	\$300,000						
	Grand Total			\$203,685	\$27,537,095						

Summary of FY 2024 Request											
Unfunded Tier II & III Requests	\$	22,667,837									
New Department General Fund Requests	\$	13,644,010									
New Unfunded Council Referrals	\$	12,665,512									
Total	\$	48,977,360									

Fiscal Years 2023 and 2024 Adopted Budget Funding Requests Tiers 2.8.2

	Funding Requests Tiers 2 & 3											
em	Requestor and Funding Category	Budget Referral	Expenditure Type/Description	Requesting Amount	FY 23 Request	FY 24 Request	Reason for Request					
	Reimaging Public Safety											
	Tier 2											
	Police		5 Parking Enforcement Officers	1,283,950	641,975	641,975	Address parking/traffic matters that do not necessitating a sworn officer response. Expanded Preferential Parking Program					
	Police		1 Parking Enforcement Supervisor	300,700	150,350	150,350	Required supervision for added Parking Enforcement Officers					
	Subtotal Tier 2 Unfunded Requests			1,584,650	792,325	792,325						
	Total Unfunded Reimaging Public Safety Re Staffing Augmentation	equests		1,584,650	792,325	792,325						
	Tier 2		Communications Specialist	447.550	000 770	000 770	Baalum BIO aauanaa fan amannan sias					
	City Manager's Office		Communications Specialist	417,552	208,776		Backup PIO coverage for emergencies					
	City Manager's Office Office of Economic Development		Code Enforcement Officer I Sr Economic Development Project Coordinator	312,200 549,328	156,100 274,664		Reduce response time to complaints Work on special projects and Council identified priorities					
	Office of Director of Police Accountability		Police Accountability Investigator	385,360	192,680		Meet work demands of department					
	-		CIP staffing: 40% Associate Civil Engineer									
	Parks, Recreation & Waterfront			169,308	84,654		To offset existing staff costs to implement CIP funded projects					
	Parks, Recreation & Waterfront Public Works		CIP staffing: 60% Associate Civil Engineer	288,493	144,247		To offset staff costs to implement proposed CIP Waterfront projects					
			Engineering: AOSIII Transportation: OSII Parking Citation Paview	26,778	13,389		Support Real Property, lease tracking and agreements, payment collec					
	Public Works		Transportation: OSII - Parking Citation Review	220,000	110,000		Support citation review program, address backlog					
	Public Works		CIP Manager	150,686	75,343		Will coordinate CIP efforts for Transportation/Engineering. Contingent of passage of revenue measure.					
	Councilmember Harrison	х	Community Development Project Coordinator	209,726	104,863		To assist HHCS with Workforce Standards and Enforcement					
	Councilmember Taplin	х	West Berkeley Park Ambassadors	600,000	300,000		Funding for Park Ambassadors:2-3 part time positions for one year at S Pablo Park, Strawberry Creek Park and Aquatic Park seven days a we					
	Subtotal Tier 2 Unfunded Requests			3,329,431	1,664,716	1,664,716						
	Tier 3											
	Planning		50% GIS Specialist	147,087	73,544	73,544	Assistant Planner/Geographic Information Systems Analyst. 2 year terr					
;	Public Works		Applications Programmer Analyst I	52,078	26,039	26,039	Streets & Utilities: Implement NexGen and Assetworks					
	Public Works		Transportation Manager	278,392	139,196	139,196	Restoring Transportation Division Manager classification after Reclass previous Transportation Manager to Deputy Director					
,	Councilmember Droste, Parks and Waterfront & Public Works Commission	х	Adopt-A-Spot Program	1,000,000	500,000	500,000	Volunteer coordinator and entry level position coordinator- Recommend partial funding for 1 position in Tier 1					
1	Subtotal Tier 3 Unfunded Requests			1.477.557	738.779	738.779						
	Total Unfunded Personnel Requests			4,806,989	2,403,494	2,403,494						
	Non-Personnel Operating Budget			4,000,303	2,403,434	2,403,434						
	Tier 2											
	Public Works		Updating Engineering Standard Specifications	100,000	100,000		\$100k add'l split across other funds to update specifications					
9	Councilmember Harrison	х	Fund Mayoral Budgetary Analyses	200,000	100,000	100.000	Certified public accountant to provide supplemental budgetary assistan					
						100,000						
)	Councilmember Taplin	х	West Berkeley Transportation Plan	300,000	300,000	-	Consultant to conduct a study and draft a comprehensive plan for					
							transportation in West Berkeley through 2050					
	Subtotal Tier 2 Unfunded Requests			600,000	500,000	100,000						
	Tier 3											
	City Manager's Office		Web producers to help transition launch	70,000	70,000	-	Website launch assistance/website contingency					
	Planning		Equitable Engagement for Climate Action	20,000	20,000		Facility rental, food, and facilitation services for Climate Action events					
	Planning		Racial Equity in Planning services and staffing	75,000	75,000	-	Workplan for services centered on racial equity; recruit/retain diverse s					
	Landmarks Preservation Commission	х	City-wide Historic Context Statement	275,000	275,000	-	Berkeley's first City-wide Historic Context Statement.					
	Subtotal Tier 3 Unfunded Requests			440,000	440,000							
	Total Unfunded Operating Requests			1,040,000	940,000	100,000						
	Capital											
	Tier 2 Parks, Recreation & Waterfront		J&K Parking Lot	1,150,000	1,150,000		To complete J&K parking lot, which needs full reconstruction. Will supp					
)							revenue generation for berthers, charters and restaurants					
	Public Works		Fire Truck Lease Payment	1,300,000	1,300,000		FY 21 deferral of payment Equipment Replacement Fund for fire truck					
	Public Works		CIP Project Management & Planning Software	200,000	200,000	-	One time funding, 5 Year cost of \$1.2M; cost share PW/PRW/T1 or bo					
6				7,000,000	3,000,000	4 000 000	Replacement of outdated meters, assist in generating new revenue					
; ,												
	Public Works		Parking Meters Replacement		0 000 000							
	Public Works Public Works		Equipment Replacement Funding	4,000,000	2,000,000	2,000,000						
6 7 8 9	Public Works	x x	Equipment Replacement Funding Automated license plate readers (ALPR) Pedestrian Crossing Improvements at Ashby and	4,000,000	2,000,000 100,000	2,000,000 -	ALPRs- amount to be determined based on number of vehicles Rectangular Rapid Flashing Beacons at Ashby Avenue and Acton Stre					
6 7 8 9 0	Public Works Public Works Councilmembers Taplin, Droste, and Wengraf Councilmember Taplin	х	Equipment Replacement Funding Automated license plate readers (ALPR) Pedestrian Crossing Improvements at Ashby and Acton	4,000,000 100,000	100,000	2,000,000 -	Rectangular Rapid Flashing Beacons at Ashby Avenue and Acton Streestimated \$50,000 and an estimated \$50,000 for 10 years of maintenant					
6 7 8 9 1 1 2	Public Works Public Works Councilmembers Taplin, Droste, and Wengraf		Equipment Replacement Funding Automated license plate readers (ALPR) Pedestrian Crossing Improvements at Ashby and	4,000,000		2,000,000 - - -	ALPRs- amount to be determined based on number of vehicles Rectangular Rapid Flashing Beacons at Ashby Avenue and Acton Stree estimated \$50,000 and an estimated \$50,000 for 10 years of maintenan Bicycle and pedestrian improvements along Russell Street Transportation Network Company User Tax General Fund revenue for construction and maintenance of Tier 1 protected bicycle lanes and					
	Public Works Public Works Councilmembers Taplin, Droste, and Wengraf Councilmember Taplin Councilmember Taplin	x x	Equipment Replacement Funding Automated license plate readers (ALPR) Pedestrian Crossing Improvements at Ashby and Acton Russell Street Improvements Transportation Network Company User Tax to	4,000,000 100,000 360,000	100,000 360,000	2,000,000 - - -	ALPRs- amount to be determined based on number of vehicles Rectangular Rapid Flashing Beacons at Ashby Avenue and Acton Stre estimated \$50,000 and an estimated \$50,000 for 10 years of maintenan Bicycle and pedestrian improvements along Russell Street Transportation Network Company User Tax General Fund revenue for construction and maintenance of Tier 1 protected bicycle lanes and crossings, Priority pedestrian street crossings and quick-build public tra					
6 7 8 9 0 1 2 3	Public Works Public Works Councilmembers Taplin, Droste, and Wengraf Councilmember Taplin Councilmember Taplin	x x	Equipment Replacement Funding Automated license plate readers (ALPR) Pedestrian Crossing Improvements at Ashby and Acton Russell Street Improvements Transportation Network Company User Tax to	4,000,000 100,000 360,000	100,000 360,000	2,000,000 - - - 1,046,009	ALPRs- amount to be determined based on number of vehicles Rectangular Rapid Flashing Beacons at Ashby Avenue and Acton Stre- estimated \$50,000 and an estimated \$50,000 for 10 years of maintenar Bicycle and pedestrian improvements along Russell Street Transportation Network Company User Tax General Fund revenue for f					

Fiscal Years 2023 and 2024 Adopted Budget Funding Requests Tiers 2 & 3

Item Requestor and Funding Category #	Budget Referral	Expenditure Type/Description	Requesting Amount	FY 23 Request	FY 24 Request	Reason for Request						
Parks, Recreation & Waterfront 35		Bike Park on University Ave.	600,000	600,000		Install a bike park adjacent to University Ave at the Waterfront; establishes the Citly's only bike park and creates a destination to attract more people to the Waterfront. \$100,000 currently available for design; conceptual process finished by FY22. Request for design development and construction.						
Subtotal Tier 3 Unfunded Requests			600,000	600,000								
Total Unfunded Capital Requests			18,602,018	11,556,009	7,046,009							
Grand Total			26,033,657	15,691,828	10,341,828							
Remaining Unfunded Requests			22,667,837									

Page 4 of 24

	FY 2024 NEW Ge	City of Berkeley FY 2024 NEW General Fund Resources Funding Request												
Department	Expenditure Type	Reque	sting Amount	Type of Request	Reason for Request									
PERSONNEL	1													
City Attorney	Deputy City Attorney IV (7 FTEs)	\$	377,359		Reallocation of 7 DCA III to DCA IV position									
CMO - Neighborhood Svcs.	Community Services Specialist I	\$	167,595		Homeless Response Team Unit									
CMO - Neighborhood Svcs.	Community Services Specialist III	\$	235,458		Homeless Response Team Unit									
HHCS	Senior Community Development Project Coordinator	\$	215,121	On-Going	HCS staffing study recommendation									
HHCS	Program Manager II	\$	238,121	On-Going	HCS staffing study recommendation									
Human Resources	Assistant HR Analyst	\$	180,952	On-Going	Position request through Employer of Choice Initiative to support Workers' Compensation									
Human Resources	HR Technician	\$	170,652	On-Going	Position request through Employer of Choice Initiative to support Training / Workforce Development									
Human Resources	HR Technician	\$	170,652	On-Going	Position request through Employer of Choice Initiative to support Transactions									
ODPA	Police Accountability Investigator	\$	220,916	On-Going	To reach parity with the IAB and have 2 dedicated full-time									
ODPA	Communications Specialist	\$	211,456	On-Going	investigators for the highly complex misconduct investigations. To assist the DPA in the outreach to the community as referenced in particle (V(x)) of the scheduler.									
	Associate Civil Engineer	¢	200 000	0 0	section (14)(m) of the charter									
PRW	Associate Civil Engineer	\$	266,968		To cover project management costs of CIP Funded projects									
PRW	DEI Internships	\$	101,000		To cover costs of 6 DEI / Connectedness internships									
Planning	Green Building Program Manager	\$	128,671	_	Convert position from temporary to permanent. Full Cost of the position - \$257,342; General Fund portion is \$128,671									
Public Works	Parking Enforcement Personnel -Parking Meter Fund	\$	2,800,000	On-Going	Shifting PEO direct personnel costs from on-street parking fund to General Fund									
Public Works	OS II - (100% GF)	\$	123,137	On-Going	Transportation: Parking Citation Review. Support to citation review program, continuing backlog with current staffing levels									
Public Works	Applications Programmer Analyst I (GF - 15%)	\$	29,459	On-Going	Streets & Utilities: To support implementation of NexGen, Assetworks, Zonar and Mobile Device Management.									
Public Works	Transportation Manager (GF - 12.5%, 501 - 12.5%)	\$	79,593	On-Going	Transportation - Restoring Transportation Division Manager									
					classification after Reclass of previous Transportation Manager to									
					Dept Deputy Director over Transportation and Engineering. Funded									
					for 1/2 year in FY 23 with Department only funds. Request for GF/CI reduced from 50 to 25%									
Sub-Total Personnel		\$	5,717,110											
NON-PERSONNEL														
CMO - Communications	Replacement for Citywide Email system	\$	100,000	One-Time	IT and Communications have developed requirements to match capabilities of current system with refinements to upgrade system									
CMO - Neighborhood Svcs.	Traffic barricades rental	\$	75,000	On-Going	for large street closures on special events									
Fire	Motorola Radio Lease	\$	177,796	On-Going	Required funding per Council resolution									
Fire	Personnel Protective Equipment	\$	88,310		Operational necessity									
Fire	Gurneys	\$	34,286		Operational necessity									
Fire	Fire Department Training Academy	\$	353,658		Operational necessity									
Fire	Recruitment & Retention- Priority 1	\$	45,000		First-in Fire Camp (Women's Focused 2-Day Fire Camp)									
Fire	Recruitment & Retention- Priority 2	\$	48,600		Counseling Services Retainer									
Fire	Recruitment & Retention- Priority 3	\$	30,000		Paid Tuition for Five Members to Attend Post Trauma Retreat									
Fire	Recruitment & Retention- Priority 4	\$	70,000		Budget for Recruitment Marketing									
Fire	Recruitment & Retention- Priority 5		200,000		Retention & Referral Program (Paramedic)- based on 10									
Fire	Recruitment & Retention- Priority 6	\$ \$	200,000		Retention & Referral Program (Firefighter)- based on 10									
HHCS		э \$												
	Supplies, Equipment, Cubicles, etc.		10,000		Costs associated with adding new staff									
Human Resources	LEARN Module for Training	\$	50,000		Training Citywide Threat Assessment and Workplace Violence Prevention									
Human Resources	Consulting Fee - data analysis	\$	50,000		•									
Human Resources	Consulting Fee - data analysis	\$	100,000		Class & Comp, Recruitment Project Management, Data Analysis									
Information Technology	Berkeley Community Media	\$	54,000	Un-Going	BCM's operations funding has remained static since 2005. Increase									
Information Technology	City-wide Facilities Wi-Fi	\$	350,000	One-Time	requested due to increase in operational expenditures. Improve connectivity for all City facilities, including outdoor areas,									
Information Technology	MS Teams and SharePoint	\$	100,000	One-Time	such as, Marina and other offsite facilities Enterprise solution for collaboration on broader scale to increase									
OED	Civic Arts Grants	\$	41,685	0- 0-	productivity and efficiencies. Increases Civic Arts Grants Budget to annual amount of \$200,000									

Page 5 of 24

	FY 2024 NEW Gen	-	of Berkeley	s Fundina Real	lest
Department	Expenditure Type		esting Amount	Type of Request	Reason for Request
PRW	Camp Scholarships / DEI Programs	\$	154,450		FY 24 budget at \$75,000. Request for additional funding to cover the cost of camp scholarships, per new policy, and DEI programs
PRW	Utilities: PG&E/EBMUD	\$	150,000		To cover higher-than-expected PG&E rate increases; afterschool rec programs and sports field esp. hard hit by PG&E peak pricing
PRW	Marina Fund	\$	1,500,000	On-Going	To cover gap in FY24 operations costs; fund balance is depleted
PRW	Training, conferences, certifications	\$	128,115	On-Going	Training for PRW staff
PRW	Online registration software	\$	28,000	On-Going	To cover costs of new server and doc mgmt. system, required to
1					meet increased online recreation registration needs
Planning	Historic Context Statement OR Historic Resource Evaluation	\$	275,000		Provide funding for a citywide Historic Context Statement (HCS) per Landmarks Preservation Commission budget request in 2022
Police	Police Training Academy	\$	480,000		Estimated Academy cost, Body Armor and equipment, Hotel, Per Diem, various training supplies, etc. per recruit (12 recruits)
Police	Police Recruitment and Retention Pilot Program	\$	307,000	On-Going	Costs for retention and referral pilot programs
Public Works	Maintenance for (3) new public restrooms	\$	48,000		FY24 for all three bathrooms is \$48,000 for Jan – June 2024 for two new restrooms + Channing Restroom
Public Works	Sewer Low Income Discount/Subsidy	\$	55,000		FY24 EBMUD Berkeley participation CIP low income cap program
Public Works	Parking enforcement non-personnel- Parking Meter Fund	\$	700,000		Shifting PEO non-personnel costs from on-street parking fund to General Fund
Public Works	Zero Waste Low Income Discount/Subsidy	\$	100,000	On-Going	Proposed ZW rate discount for low income customers
Public Works	ISF Request	\$	1,603,000		Projected General Fund impact of all four ISF funds updated for FY 24 at full levels. Future costs to be determined
Sub-Total Non-Personne		\$	7,706,900		
CAPITAL					
Police	Jail Bus Replacement	\$	220,000		Shortfall to support the anticipated replacement cost. Researching
		<u>ا</u>			cost for an electric or hybrid option as well.
Sub-Total Capital		\$	220,000		
TOTAL DEPARTMENT FU	INDING REQUEST	\$	13,644,010		

Page 6 of 24 Summary of Council Referrals to the Budget Process

For the Period July 1, 2022 to June 30, 2023

Itom	Title	Council Date	2023		1, 2022 to June 30, 2023	Funding Allocation	Poforrod By
Item#				2024	Funding Details	Funding Allocation	Referred By
1	Restoring and Improving Access to City of Berkeley Website and Archival Materials	9/20/2022	\$ 50,000		Refer to the November 2022 Budget Update up to \$50,000 for staff support for Council/Mayor offices to locate documents previously accessed via now- expired links, and request that the City Manager consult Councilmembers and the Mayor to offer the scope of assistance available and identify potential needs.	funded through CMO Salary Savings	Hahn, Taplin, and Bartlett
2	Additional Traffic Calming at MLK and Addison	10/11/2022	\$ 50,000		Referral to the November 2022 AAO1 Budget Process for \$50,000 in additional traffic calming at MLK and Addison.	AAO1 (Mayor's recommendation)	Harrison
3	Reconsideration of Hopkins Corridor Plan in Light of Newly Available Material Information	10/11/2022		\$ 400,000	Refer \$400,000 to the FY 2024 budget process to fund a comprehensive, independent study of the McGee to Gilman portion of Hopkins Street, as specified below under Alternatives to be Considered and Independent Study Specifications.		Hahn and Wengraf
4	No Right on Red Signs	11/3/2022	\$ 135,000		Implementation of "No Right on Red" signs to all intersections with traffic lights. Refer the necessary appropriations of \$135,000 to the 2022 November Annual Appropriations Ordinance.		Taplin and Wengraf
5	Down Payment Assistance (DPA) and Closing Cost Assistance Revolving Loan Fund Pilot	11/3/2022	\$ 500,000		Refer to the budget process \$500,000 for a local Down Payment Assistance (DPA) and Closing Cost Assistance Revolving Loan Fund Pilot Program, providing third-lien shared appreciation loans (SALs) to cover down payments and closing costs for qualifying applicants in a racial equity and reparative justice framework consistent with regulations for local, state, federal, and nonprofit DPA programs including, but not limited to: California Dream For All (CalHFA), AC Boost (Alameda County), Community Seconds (Fannie Mae), and Black Wealth Builders Fund.		Taplin, Harrison, and Hahn
6	Commitment to La Peña Cultural Center	11/3/2022	\$ 150,000		Refer to the AAO#1 Budget Process \$150,000 to support the recovery and renovations of La Peña Cultural Center, a cultural hub and historic community building space within the city of Berkeley.	AAO1 (Mayor's recommendation)	Bartlett, Mayor Arreguin, and Hahn
7	Commitment to the Completion of Affordable Housing at 1638 Stuart Street	11/3/2022	\$ 50,000		Refer to the AAO#1 Budget Process \$50,000 to support the Completion of Affordable Housing at 1638 Stuart Street so it can complete exterior renovations and continue to provide eight units of permanently affordable housing for households earning less than 80% of area median income.	AAO1 Measure U1 per Mayor's recommendation)	Bartlett, Mayor Arreguin, Harrison, and Hahn
							Page 98

Page 7 of 24 Summary of Council Referrals to the Budget Process For the Period July 1, 2022 to June 30. 2023

			F	or the Period July	y 1, 2022 to June 30, 2023		
Item#	Title	Council Date	2023	2024	Funding Details	Funding Allocation	Referred By
8	Harriet Tubman Terrace Tenant Support	11/3/2022	\$ 100,000		Budget referral of up to \$100,000 to fund a tenant advocate position for Harriet Tubman Terrace	AAO1	Housing Advisory Commission
9	Adopt an Ordinance Adding a Chapter 11.62 to the Berkeley Municipal Code to Regulate the Use of Carryout and Produce Bags and Promote the Use of Reusable Bags	11/15/2022	\$ 350,000		Refer to the Fiscal Year 2023 AAO #1 Budget Process up to \$350,000 per year for staffing for this ordinance and other plastic reduction ordinances.		Harrison and Hahn
10	Establishing an Electric Bike Rebate Program and Expanding Low-Income E- Bike Ownership through the Climate Equity Action Fund	11/15/2022	\$ 500,000		Refer \$500,000 to the FY 2023 AAO #1 process as follows: •\$400,000 for the point of sale rebate program •\$100,000 in supplementary funding towards the Climate Equity Action Fund (CEAF) to further facilitate e-bike ownership among low-income Berkeley residents.		Robinson, Harrison, Taplin, and Hahn
11	<u>Closing the Southside Complete Streets</u> <u>Funding Gap</u>	11/15/2022	\$ 1,000,000		Refer \$1,000,000 to the FY 2023 AAO #1 process to contribute to closing the funding gap for the Southside Complete Streets project to ensure that construction on Bancroft, Dana, & Fulton can proceed on schedule and to prevent the loss of \$7.3M in federal funding.	AAO1 (Mayor's recommendation)	Robinson, Mayor Arreguin, and Hahn
12	Berkeley Junior Jackets Field Use Expenses	11/15/2022	\$ 6,000		To provide Berkeley Junior Jackets' the necessary funds to cover expenses associated with the use of Berkeley Unified School District facilities in the operation of their youth sports program.	AAO1 (Mayor's recommendation)	Taplin
13	Fair Workweek Ordinance; Adding Berkeley Municipal Code Chapter 13.102	11/21/2022	\$ 280,000	\$ 390,000	 FY23: \$50,000 for outreach and technical assistance; \$230,000 for a Community Development Project Coordinator in HHCS to assist with enforcement of Citywide labor laws and regulations and the Fair Work Week legislation. FY24: \$240,000 for citywide predictability pay (up to \$218,000 for PRW and up to \$22,000 for other departments); \$150,000 for a PRW Accounting Office Specialist III to implement scheduling systems. 	AAO1 (Mayor's recommendation)	Harrison
14	Strawberry Creek Lodge Food Program	11/29/2022	\$ 50,000		Budget referral for Strawberry Creek Lodge Food Program.	AAO1 (Mayor's recommendation)	Mayor Arreguin and Taplin
15	Office of Racial Equity: Re-Entry Employment and Guaranteed Income Programs	12/6/2022		\$ 50,000	Refer \$50,000 to the Budget Process to engage a consultant to recommend a Universal Income Pilot for Berkeley.		Taplin, Harrison, Hahn, and Robinson

Page 8 of 24 Summary of Council Referrals to the Budget Process For the Period July 1, 2022 to June 30, 2023

			For th	e Period July	1, 2022 to June 30, 2023		
Item#	Title	Council Date	2023	2024	Funding Details	Funding Allocation	Referred By
16	Parking/Towing Fines & Fees Reform	1/31/2023	\$	383,512	Ongoing annual funding to the FY 2024 Mid-Biennial Budget Update for 2 Associate Management Analyst FTEs to administer and expand the indigent payment plan program.		Robinson, Harrison, Bartlett, and Hahn
17	Southside Impact Fee Nexus Study	2/14/2023	\$	250,000	Consultant to be engaged over a two-year process, starting in 2024, to assist with the vision, capital list, nexus study, fee schedule, and other requirements.		Robinson, Bartlett, Harrison, and Humbert
18	Vision 2050 Complete Streets Parcel Tax Community Engagement and Program Plan	3/14/2023	\$	400,000	\$400,000 in General Fund impacts with an estimated \$100,000 in cost to conduct community outreach, and an additional \$300,000 to develop a final 2050 Program Plan.		Taplin
19	Post COVID-19 Rental Assistance/Anti- Displacement	3/21/2023	\$	2,000,000	Augment the Housing Retention Program, (administered by the Eviction Defense Center, EDC) as part of the City's anti-displacement programs (launched in 2017), for the purpose of providing rental assistance to tenants due to the COVID-19 eviction moratorium expiration and rent debt due to inflation and rental increases. (Measure P - proposed funding source)		Mayor Arreguin
20	Grant Program for Retaining and Improving Creative Spaces	3/21/2023	\$	300,000	Annual allocation of \$300,000 for funding the Civic Arts program to administer an annual Capital Projects Grant Program for Berkeley-based nonprofit arts and cultural organizations in order to retain and sustain the vitality of Berkeley's arts sector though real estate and capital project support.		Civic Arts Commission
21	<u>Pedestrian Safety Upgrades for Arlington</u> <u>Avenue</u>	3/21/2023	\$	35,000	Allocation of \$35,000 for traffic control measures on Arlington Avenue from The Circle to Mendocino Avenue, to enhance pedestrian safety at hidden crosswalks and where paths cross mid-block, and refresh painted markings that narrow lanes and encourage reduced speeds.		Hahn and Taplin
22	<u>Speed Feedback Signs for Arlington</u> <u>Avenue</u>	3/21/2023	\$	40,000	Allocation of \$40,000 for two Speed Feedback Signs on Arlington Avenue between The Circle and Mendocino Avenue, to encourage slower speeds on a stretch with numerous hidden and mid-block crosswalks.		Hahn and Taplin
23	Funds to Study Berkeley's Affordable and Social Housing Needs and Programmatic and Funding Opportunities	4/11/2023	\$	250,000	Study and report to include a plan to meet Berkeley's Affordable and Social Housing needs and requirements and recommendations for additional		Hahn, Bartlett, and Taplin

funds, programs, and other measures to meet needs

over the next decade.

Page 9 of 24 Summary of Council Referrals to the Budget Process

Item#	Title	Council Date	2023	2024	Funding Details	Funding Allocation	Referred By
24	Fully Fund the City's 50-50 Sidewalk	4/11/2023	2025 \$		Fully funding clearance of the existing backlog in	Funding Anocation	Humbert and Robinson
24	Repair Program	4/11/2023	Ŧ	2,200,000	Berkeley's 50-50 Sidewalk Repair Program. <u>Refer</u>		Humbert and Robinson
	<u>Repair Pogram</u>				an additional \$1 million per year (above the existing		
					\$1 million baseline funding for sidewalk repair) to		
					future budget processes to ensure all of Berkeley's		
					sidewalks are kept in a state of good repair.		
25	Harold Way Placemaking Project	4/11/2023	\$	100,000	Fund Harold Way Placemaking Project Schematic		Harrison
	Schematic Design				Design.		
26	Staffing Costs Associated with Acquisition	4/11/2023	ş	579,000	Refer \$579,000 to the June 2023 Budget Process for		Harrison
	of and Prevention of Displacement from				annual City staffing costs and for allied non-profits to		
	Multi-Family Housing				implement and administer programs associated with		
	,,,,,				acquisition and prevention of displacement from		
					multi-family housing including the Small Sites		
					Program, and implementation of other programs to		
					allow purchases by the city, non-profits and or		
					residents to maintain affordability		
27	Yield Signs at Two Unmarked Intersections	4/11/2023	Ş	30,000	Install "YIELD" signs at two unmarked intersections at		Wengraf
					Shasta and Queens and Quail and Queens.		-
28	Handrails, Lights and Signage for City	4/11/2023	\$	150,000	Installation of lighting, handrails and signage on paths		Wengraf, Hahn, Humbert,
	Pedestrian Path Network				deemed most critical for safe evacuation throughout		and Taplin
					Berkeley.		
29	Design a Comprehensive Berkeley Police	4/11/2023	Ş	100,000	Contract to design and assist with implementing a		Harrison and Bartlett
	Early Intervention and Risk Management				comprehensive Berkeley Police Department Early		
	System				Intervention and Risk Management System to provide		
					necessary data and help in implementing fair and		
					impartial policing policies and public safety		
					roimagining		
30	Increase Capacity for Berkeley	4/11/2023	Ş	54,000	Increase personnel funding for Berkeley Community		Harrison and Bartlett
	Community Media				Media advancing two current part time employees to		
					full time.		
31	Sole source procurement	4/11/2023	Ş	147,000	Sole source procurement contract for annual staffing		Harrison
	contract for Two Full-Time Social Workers				costs associated with funding two social workers to		
	for Social Justice Collaborative				provide low-income immigrants, asylum seekers,		
					unaccompanied children, young dreamers, and		
					displaced families with direct legal services and legal		
					representation.		
32	Two health educator positions to the COB	4/11/2023	\$	150,000	Request for estimated \$150,000 annually, beginning		George Lippman,
	FY 2024 budget				in FY 2024 or as early as the AAO #2 process in spring		Chairperson, Peace and
	process				2023, for staffing, materials, and supplies to be able		Justice Commission
					to more broadly and flexibly conduct health		
					education, prevention,		
					and outreach to reduce health disparities, as		
					nranasad by the Bases and Justice Commission		

Page 10 of 24 Summary of Council Referrals to the Budget Process

For the Period July 1	, 2022 to June 30, 2023
-----------------------	-------------------------

Item#	Title	Council Date		2023		2024	Funding Details	Funding Allocation	Referred By
33	<u>Staffing Costs Associated with</u> <u>Administering the Empty Homes Tax</u>	4/25/2023			\$	372,000	Refer \$372,000 to the June 2023 Budget Process for annual City staffing costs to administer the Empty Homes Tax: Accounting Office Specialist III (Finance) 2.25 FTE - \$38,750 Associate Planner (Rent Stabilization Board) 1 FTE - \$185,670 Office Specialist II (Rent Stabilization Board) 1 FTE - \$115,000 Mailing Costs for Outreach and Noticing (Rent Stabilization Board) 7.4% Overhead Costs for Counselors, General Counsel, and Office of Executive Director (Rent		Harrison
34	Berkeley Waterfront Bike Park	4/25/2023			\$	800,000	Stabilization Board M22 250 Design and implement the construction of a Berkeley Waterfront Bike Park		Taplin
35	Dreamland for Kids Playground Design	4/25/2023			\$	300,000	Conceptual design of the reconstruction of the Dreamland for Kids Playground at Aquatic Park		Taplin
36	Berkeley Marina J&K Parking Lot	4/25/2023			\$	1,500,000	Design and implementation of the Marina's J&K Parking Lot reconstruction.		Taplin
37	Shorebird Park Playground Design	4/25/2023			\$	200,000	Conceptual design of the reconstruction of the Shorebird Park Playground.		Taplin
	Traffic Safety Upgrades for the MLK and Haste Intersection Request Total	4/25/2023	\$	3,221,000	\$ \$	100,000 11,280,512	Referral to the June 2023 Budget Process for \$100,000 in traffic safety improvements at MLK and Haste.		Harrison
	Funded Council Referrals		\$ \$		> \$	- 11,280,512			
	TOTAL UNFUNDED COUNCIL REFERRAL		<u>ې</u> \$	1,836,000	<u> </u>				
	TOTAL UNFUNDED COUNCIL REFERRRAL		Ş	1,385,000	\$	11,280,512			

Page 11 of 24

FY 2024 Mid-Biennial Update (FY 2024 Proposed Budget)

Budget and Finance Policy Committee 27 April 2023

OVE[®]R¹V²4EW

Citywide All Funds Update

- Summary of FY 2024 Adopted & Proposed
- Summary of FY 2024 Expenditures by Department

General Fund Update

- General Fund Revenues
- General Fund Expenditures by Department
- Existing and New Funding Requests

Recommendations and Next Steps

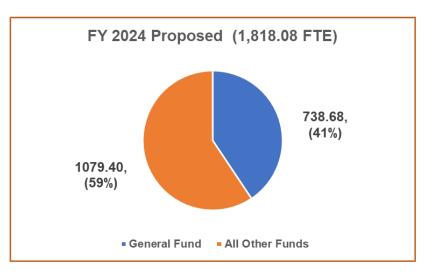
Discussion

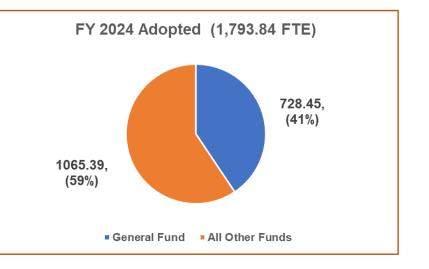
FY 2024 ALL FUNDS SUMMARY

	FY 24 Adopted	FY 24 Proposed
Revenues Total	\$603,820,083	\$615,840,590
Use of Fund Balance	122,152,907	102,301,908
Expenditures Total	725,972,990	718,142,498

FY 2024 SUMMARY STAFFING BY DEPARTMENT

DEDADTMENT	FY 2024		FY 2024 Proposed	
DEPARTMENT	Adopted	Total	General Fund	All Other Funds
City Attorney	17.00	17.00	15.5	1.50
City Auditor	14.75	14.75	14.25	0.50
City Clerk	10.00	10.00	9.47	0.53
City Manager	45.50	46.50	45.50	1.00
Economic Development	8.00	8.00	7.12	0.88
Finance	56.00	56.00	45.75	10.25
Fire Department	203.00	203.00	129.11	73.89
Health, Housing & Community Services	265.58	274.68	79.37	195.31
Human Resources	22.00	25.00	16.70	8.30
Information Technology	52.00	51.00	0.00	51.00
Library	115.60	119.35	0.00	119.35
Mayor and Council	19.00	19.00	19.00	0.00
Office of the Director of Police Accountability	5.00	5.00	5.00	0.00
Parks, Recreation & Waterfront	165.62	166.62	28.74	137.88
Planning & Development	118.04	119.04	15.99	103.05
Police Department	313.20	313.20	282.00	288.02
Public Works	340.00	344.94	25.18	62.94
Rent Board	23.55	25.00	0.00	25.00
Full Time Equivalent Employee (FTE) Total	1793.84	1818.08	738.68	1079.40





FY 2024 ALL FUNDS EXPENDITURES

Department/Agency	FY 2024 Adopted	FY 2024 Proposed
Library	\$25,182,279	25,024,425
Rent Board	7,406,431	7,450,280
Mayor and Council	4,835,380	4,772,190
City Auditor	3,124,862	3,231,099
Office of Director of Police Accountability	1,374,911	1,142,593
City Attorney	8,553,021	8,106,984
City Manager	11,763,275	9,833,653
Office of Economic Development	6,380,895	6,526,434
City Clerk	3,190,547	3,159,486
Finance	11,669,774	10,607,143
Human Resources	5,124,741	5,442,688
Information Technology	22,500,474	22,237,720

FY 2024 ALL FUNDS EXPENDITURES

Department/Agency	FY 2024 Adopted	FY 2024 Proposed
Fire	\$63,450,868	61,509,205
Health, Housing & Community Services	93,913,527	99,294,430
Non-Departmental	96,618,910	88,003,369
Parks, Recreation & Waterfront	53,954,977	51,977,645
Planning	27,993,361	31,267,162
Police	88,658,439	88,181,161
Public Works	190,276,318	190,374,829
Total	725,972,990	718,142,498

CONTEXT ON GEN ERAL FUND BUDGET

FY 20-21 Budget

- Projected \$40M General Fund deficit
 - Hiring freeze/maintaining vacant positions
 - Delay capital
 - One-time use of \$11M in reserves

FY 22 Budget

- Projected General Fund deficit of \$27M
 - One-time use of \$23M in ARPA funds
 - \$4M in expenditure reductions

FY 23-24 Budget

- Projected General Fund deficit of \$22M in FY23 and \$12M in FY24
 - Salary savings target to 8.5% for most departments
 - One-time use of fund balance from projected FY 22 Excess Property Transfer Tax
 - Use of fund balance for Measure P and U1 related expenditures

FY 2024 GENERAL FUND SUMMARY

BASELINE GENERAL FUND	FY 24 Adopted	FY 24 Proposed
Revenues Total	\$242,752,565	\$248,225,496
FY 22 Excess Property Transfer Tax/Fund Balance	9,860,280	0
Expenditures Total	252,612,845	247,825,076

MEASURE P	FY 24 Adopted	FY 24 Proposed
Revenues Total	\$14,073,750	\$14,073,750
Fund Balance	2,361,767	11,211,678*
Expenditures Total	17,085,243	24,563,015*

MEASURE U1	FY 24 Adopted	FY 24 Proposed
Revenues Total	\$4,900,000	\$4,900,000
Fund Balance	1,016,963	952,006
Expenditures Total	5,916,963	5,852,006

FY 2024 GENERAL FUND REVENUES

	Adopted FY 2024	Proposed FY 2024	Projected FY 2025	Projected FY 2026	Projected FY 2027
		¢04.050.450			
Secured Property	\$78,691,517	\$81,859,450	\$84,724,531	\$86,689,889	\$90,759,035
Unsecured Property	3,516,000	3,516,000	3,516,000	3,516,000	3,516,000
Supplemental Taxes	2,000,000	2,300,000	2,300,000	2,300,000	2,300,000
Property Transfer Tax	18,000,000	18,000,000	16,000,000	16,000,000	16,000,000
Property Transfer Tax for Capital Improvements	16,462,172	10,962,172	13,541,415	13,541,415	14,132,244
Property Transfer Tax - Measure P	14,073,750	14,073,750	14,073,750	14,073,750	14,073,750
Sales Tax	19,790,997	19,391,714	20,231,914	21,146,495	22,043,410
Soda Tax	990,210	1,025,800	1,025,800	1,025,800	1,025,800
Business License	19,000,000	19,000,000	19,380,000	19,767,600	19,767,600
Business License - Cannabis Recreation	1,400,000	1,400,000	1,428,000	1,456,560	1,456,560
Measure U1	4,900,000	4,900,000	4,998,000	5,097,960	5,097,960
Utility Users Tax	13,800,000	15,000,000	15,000,000	15,000,000	15,000,000
Hotel Tax	4,900,000	7,725,000	7,956,750	8,195,453	8,441,316
Vehicle In-Lieu	16,563,215	17,208,584	17,810,884	18,434,265	19,079,464
Parking Fines	4,326,450	4,800,000	4,800,000	4,800,000	4,800,000
Moving Violations	132,600	132,600	135,252	137,957	137,957
Interest	6,000,000	7,000,000	7,000,000	7,000,000	7,000,000
Ambulance Fees	3,880,779	5,350,779	3,880,779	3,880,779	3,880,779
Franchise Fees	1,613,283	1,720,056	1,720,056	1,720,056	1,720,056
Other Revenue	10,661,418	18,251,417	18,251,418	19,251,418	17,738,518
Transfers	21,023,924	13,581,924	4,472,621	4,562,074	4,562,074
TOTAL	\$261,726,315	\$267,199,246	\$262,247,170	\$267,597,471	\$272,532,523 Page 111

Page 111

FY 2024 GENERAL FUND EXPENDITURES

Department	FY 2024 Adopted	FY 2024 Proposed
Mayor and Council	4,835,380	4,772,190
City Auditor	3,124,862	3,136,323
Office of Director of Police Accountability	1,374,911	1,142,593
City Attorney	4,741,679	4,304,039
City Manager	11,763,275	9,433,592
Office of Economic Development	3,343,968	3,4522,094
City Clerk	2,676,728	2,547,276
Finance	9,213,830	8,179,370
Human Resources	3,113,206	3,467,541
Information Technology	1,526,760	1,526,760

FY 2024 GENERAL FUND EXPENDITURES

Department/Agency	FY 2024 Adopted	FY 2024 Proposed
Fire	\$42,304,032	39,546,063
Health, Housing & Community Services	27,412,701	31,679,102
Non-Departmental	55,945,792	53,112,659
Parks, Recreation & Waterfront	9,353,573	9,136,433
Planning	3,380,891	3,277,246
Police	83,845,693	83,606,570
Public Works	6,504,892	6,558,529
Total	273,948,362	269,428,380

FY 2024 FUNDING REQUESTS

Category	Amount
Unfunded Tier 2 & 3 FY 23 & FY 24 Requests	\$22,667,837
New Department Requests	13,644,010
New Council Budget Referrals	12,665,512
Total Requests	48,977,360

FY 2024 OTHER 주변NDING NEEDS

- City General Liability & Property Insurance Premium Increases
- Operational Expenses for Public Safety
- Personnel/Labor Costs
- Measure T1 Funding Shortfall
- Additional funding for actuarial recommendation of Section 115 Trust (Goal of an additional \$3.5M over current \$2.0M in budget for \$5.5M)
- Additional funding for actuarial recommendation to fully-fund OPEB (Goal of an additional \$8.8M over current \$6.5M in budget for goal of \$15M)

RECOMMENDATIONS AND NEXT STEPS

Next Steps

- Update FY 23 Projections for Revenues and Expenditures
- Review and update FY 24 Revenue Projections
- Review and discuss funding requests and budget referrals starting in May
- Council receive FY 24 Proposed Budget on May 9
- Committee and Council meetings in May and June
- FY 24 AAO Adoption June 27, 2023

Recommendations

Defer new funding requests until AAO#1 unless critical to fund on 7/1

DRAFT, SUBJECT TO CHANGE

TRANSFER TAX -- MEASURE P PROGRAM LONG-TERM FORECAST-----DRAFT

		тт	RANSFE	<u>R T</u>	AX MEA	<u>s</u>	URE P PR	OGRAM LO	NG-	-TERM FORE	CASTDRAF	<u>т</u>	
					FY 2020		FY 2021						
	Category of Spending	FY 2	019 Actuals		Actual		Actual	FY 2022 Actual	F	Y 2023 Adopted	FY 2023 Projected	FY 2	2024 Adopted
Revenues					0.000.040		0 050 770	• • • • • • • • • •	•	00 700 040	A 00 700 040	*	40.000.400
Beginning Fund Balance		\$	0.000.040	\$	2,932,313			\$ 17,032,464 \$ 20,591,313			\$ 22,783,216 \$ 14.073,750	\$	12,236,186
Measure P Revenues*		-	2,932,313	Ψ	9,512,603		10,919,576	φ 20,001,010		,•. •,• •	40.04.00	\$ \$	14,073,750
Total Revenues and Balance of Funds LESS: Total Expenses		\$	2,932,313	\$	12,444,916	\$	20,779,355	1 1 1 1 1	_	/ /	\$ 36,856,966	\$	26,309,936
Personnel Costs		\$		\$	2,585,137 118.521	\$	<u>3,746,891</u> 155,753	\$ 14,840,561 \$ 309.483		16,371,646 695,730	\$ 24,620,780 \$ 592,010	\$	<u>17,085,243</u> 722,413
CMO: Homeless Services Coordinator	Staffing/Infrastructure	¢	-	Þ	118,521	Þ	155,753	\$ 309,483	5 \$ ¢	196.348	\$ 592,010 \$ 196,348	ې \$	202.899
Finance: Accountant II	Staffing/Infrastructure			-		\$	70,784	\$ 200,380	φ \$		\$ 178,858	\$ \$	193,441
Finance: Contract Staffing	Staffing/Infrastructure			\$	38,266	¢	70,764	\$ <u>200,380</u> \$ -	φ	170,000	φ 170,000	Ф	193,441
HHCS: Community Services Specialist II	Staffing/Infrastructure			ֆ \$	80,255	¢	84,969	\$ 109,103				-	
HHCS: 50% Senior Management Analyst	Staffing/Infrastructure			φ	60,255	φ	64,909	\$ 109,103	\$	113,085	\$ 113,085	¢	116,560
HHCS: 2 Year Limited Term Community Services Specialist II	Staffing/Infrastructure			-		-			φ \$,	\$ 103,719	¢	209,513
Non-Personnel Costs/ Program Expenses	Stanling/Initiastructure	¢	-	¢	2,466,616	¢	3,591,138	\$ 14.531.078	- T		\$ 24.028.770	φ φ	16.362.830
Fire: 5150 Response & Transport	Immediate Street Conditions and Hygiene	\$	-	¢ ¢	846,616		1,601,639	\$ 1.003.931		-11	\$ <u>24,028,770</u> \$ 1.321.605	\$	1,556,857
Dorothy Day House Shelter	Emergency Shelter	\$		- P	040,010	\$ \$	300.000	\$ 1,003,931			\$ 1,321,605	\$ \$	1,556,857
Dorothy Day House Sheller	Immediate Street Conditions and Hygiene	ې \$		+		ֆ Տ	21,340	\$ 182,000		,	\$ 566,000 \$ 182,000	ֆ \$	182,000
Pathways STAIR Center	Emergency Shelter	ې \$		+		Ψ	1,200,000				\$ 2.499.525	ֆ Տ	2,499,525
No Place Like Home - Scattered Unit Supportive Services	Permanent Housing	م \$		+		φ	1,200,000	ψ 1,499,020	э \$	1	ψ 2,499,020 ¢	\$ \$	2,499,525
Hope Center - Mental Health Services	Permanent Housing	φ	-	+		+			ֆ Տ	,	\$	Ψ ¢	95,000
Coordinated Entry System (BACs HRC)	Immediate Street Conditions and Hygiene			-		-		\$ 1,000,000	Ψ			\$	1,000,000
Permanent Housing Subsidies / Shallow Subsidies	Permanent Housing					-		\$ 650,000			\$ 130,000	¢ ¢	1.600.000
Berkeley Food and Housing Project - Men's Housing Program	r enhanent housing					-		φ 000,000	ψ	1,000,000	φ -	φ	1,000,000
Derkeley Food and Hodsling Project - Men's Hodsling Program	Emergency Shelter												
COVID-19 Emergency Housing Assistance - Housing Retention	Homelessness Prevention								\$	1,000,000	\$ 1,300,000		
Program (EDC)									Ψ	1,000,000	φ 1,000,000		
Anti-Displacement Programs (Legal Assistance, Housing	Homelessness Prevention								\$	900,000	\$ 900,000	\$	900,000
Retention Program, Flexible Housing Funds) (100k to BACS HRC										,	+,	Ŧ	,
275K to EDC and remaining to EBCLC) - tranferred to U1													
,													
BDIC Locker Program	Immediate Street Conditions and Hygiene					\$	25,000	\$ 47,944	. \$	50,000	\$ 50,000	\$	50,000
LifeLong Medical - Street Medicine	Immediate Street Conditions and Hygiene								\$		\$ 525,000	\$	525,000
YSA Tiny Home	Emergency Shelter					\$	117,000	\$ 56,074		78,000	\$ 78,000	\$	78,000
DBA- Homeless Outreach Worker	Immediate Street Conditions and Hygiene			\$	20,000	\$	40,000	\$ 20,000	\$	40,000	\$ 40,000	\$	40,000
Downtown Streets Team	Immediate Street Conditions and Hygiene					\$	111,243	\$ 299,643			\$ 225,000	\$	225,000
Shelter at 742 Grayson Street	Emergency Shelter					\$	86,633	\$ 1,154,681	\$	1,011,900	\$ 1,011,900		
Shelter at 1720 San Pablo Ave Lease	Emergency Shelter										\$ 883,200	\$	908,796
Shelter at 1720 San Pablo Ave Supportive Services	Emergency Shelter										\$ 612,559	\$	950,000
Safe RV Parking Program	Emergency Shelter							\$ 287,359	1				
Project Homekey- Golden Bear Inn	Permanent Housing	\$	-					\$ 7,325,341					
Project Homekey Reservation (round 3)	Permanent Housing										\$ 8,500,000		
1367 University Avenue Step Up Housing Project*	Permanent Housing	\$	-									\$	539,330
Russell Street Residence Acquisition	Permanent Housing												
HHCS: Square One Hotel Vouchers	Emergency Shelter	\$	-										
Training and Evaluation	Staffing/Infrastructure	\$	-						\$	133,334		\$	133,334
Homeless Response Team	Immediate Street Conditions and Hygiene	\$	-				88,283	415,999	9 \$	918,149	\$ 918,149	\$	920,085
Berkeley Relief Fund	Homelessness Prevention	\$	-	\$	1,600,000								
Portable Toilets	Immediate Street Conditions and Hygiene								\$		\$ 96,000	\$	96,000
Berkeley Emergency Storm Shelter (Winter Shelter)	Emergency Shelter							\$ 22,582	\$	186,500	\$ 216,201	\$	350,000
Old City Hall Sprinkler system	Emergency Shelter											1	
Inclement Weather Shelter	Emergency Shelter			<u> </u>							\$ 412,185	<u> </u>	
One-Time Use of Measure P for Nexus Community Programs	Permanent Housing			1					\$, .	\$ 578,164	\$	578,164
One-Time Use of Measure P for Nexus Community Programs	Immediate Street Conditions and Hygiene								\$	•••,=••	\$ 976,207	\$	976,207
One-Time Use of Measure P for Nexus Community Programs	Emergency Shelter								\$		\$ 882,480	\$	882,480
One-Time Use of Measure P for Nexus Community Programs	Staffing/Infrastructure								\$			\$	23,837
One-Time Use of Measure P for Nexus Community Programs	Homelessness Prevention								\$		\$ 262,215	\$	262,215
Reimagining Public Safety-Expand Downtown Streets Teams as						1			\$	50,000	\$ 50,000	\$	50,000
placement for low-level violations	Immediate Street Conditions and Hygiene			<u> </u>					_			1	
Equitable Clean Streets	Immediate Street Conditions and Hygiene			1		1					\$ 327,293	1	

							\$ 50,000	\$ 50,0	00 \$	\$ 50,000
Expand the scope of services for the Downtown Streets Team to										
address the need for enhanced services around commercial and										
industrial areas in the Gilman District twice weekly	Immediate Street Conditions and Hygiene									
Reimagining Public Safety: Conduct a service needs assessment							\$ 100,000	\$ 100,0	00	
based on 911 and non-911 calls for service, dispatch, and										
response and capacity assessment of crisis response and crisis-										
related services	Staffing/Infrastructure									
Reimagining Public Safety: Funding to organizations for Respite							\$ 220,000	\$ 220,0	00	\$ 220,000
from Gender/Domestic Violence	Emergency Shelter									
1654 5th Street Operations	Emergency Shelter									
701 Harrison Transition - Site Security	Emergency Shelter									
Public facilities improvement	Staffing/Infrastructure									
Encampment Resolution Fund 2 grant match	Emergency Shelter									
Fiscal Year Surplus (Shortfall)		\$ 2,932,313	\$ 6,927,466	\$ 7,172,686	\$ 5,7	50,752	\$ (2,297,896)	\$ (10,547,0	30)	(3,011,493)
Ending Fund Balance		\$ 2,932,313	\$ 9,859,779	\$ 17,032,464	\$ 22,7	83,216	\$ 20,485,320	\$ 12,236,1	86 9	9,224,693

Measure P Staff Recommendations FY2024 Mid Bienniel Budget

BUDGET AND FINANCE POLICY COMMITTEE

APRIL 27, 2023

Overview of Presentation

Provide an update on FY2023 projected expenditures

Provide staff recommendations for FY2024 Measure P budget adjustments:

- Update on new programs
- Overview key changes
- Discuss financial projections

Page 5 of 8

FY2023 Projected Expenditures

Sum of FY 2023 Projected Sum of FY 2023 Adopted \$10,000,000.00 \$9,149,414.00 \$9,000,000.00 \$8,000,000.00 \$7,382,050.00 \$7,000,000.00 \$6,000,000.00 \$5,444,405.00 \$5,433,961.00 \$4,911,254.00 \$5,000,000.00 \$4,000,000.00 \$3,000,000.00 \$2,462,215.00 <u>\$2,</u>162,215.00 \$2,378,164.00 \$2,000,000.00 \$952,900.68 \$715,847.34 \$1,000,000.00 \$-**Emergency Shelter Immediate Street** Homelessness Permanent Housing Staffing/Infrastructure Conditions and Hygiene Prevention

New Programs/Staff Recommendations

- \$4.5M to acquire RSR
- \$412,185 for inclement weather shelter needs
- \$2M for additional emergency eviction defense/homeless prevention support
- Continuing funding for a temp CSSII in HHCS
- \$400k for Old City Hall sprinklers
- \$88k to cover security costs for the trailers at 701 Harrison
- \$800k for capital improvements

Page 7 of 8

Update on New and Recommended Programs

 Safe RV Parking Lot (per 4/11/23 Homeless Panel of Experts Council report)

- oNew Grayson-style shelter
- oSuper 8 Motel

Page 8 of 8

Full Staff Recommendations and Budget Picture



CONSENT CALENDAR August 3, 2022

To:	Honorable Mayor and Members of the City Council
From:	Councilmember Ben Bartlett (Author), Councilmember Susan Wengraf and
	Councilmember Rashi Kesarwani (Co-Sponsors)
Subject:	Additional Allocation of Measure P Funding to "Step Up Housing" Project

RECOMMENDATION

Adopt a resolution allocating an additional \$114,660 per year for 10 years, from Measure P transfer tax receipts to support the increased costs for the lease and operation of a new permanent supportive housing project for the unhoused at the Step-Up Housing Project at 1367 University Avenue. In addition, refer to the next meeting of the Budget and Finance Policy Committee to confirm the availability of requested funding.

BACKGROUND

California has the highest real world poverty rate of any state, 17.2% over the previous three years and much higher than the national rate.¹ A major contributing factor to the state's high poverty indices is that many California residents spend much of their income on housing due to high construction costs.² Throughout the state, many affordable housing development projects are stalled, burdened, and have incurred higher than the median costs for development.

For example, in Alameda, CA, Everett Commons, which is a low-income development that provides housing for only 20 families, costs \$947,000 per unit.³ The notoriously high price of land and the rising cost of construction materials are contributing factors. On the other hand, the Step-Up Housing Initiative uses an efficient and cost-effective modular construction model that provides 39 individuals with not only stable housing, but a safe and supportive environment where they can access critical employment, health, substance abuse, and community resources and services. Berkeley can help address the shortage of homes and effectively alleviate the City's homelessness crisis through this innovative and practical project.

CURRENT SITUATION

On October 13, 2020 the Council unanimously passed Resolution # 69,586-N.S. to authorize use of \$900,000 a year to fund a new 39-unit Step Up Supportive Housing project at 1367 University Ave. (See attachment.) BOSS is the operator of the facility, and Panoramic Interests/Swinerton Builders would construct and furnish it.

Since then, dramatic increases in construction prices and materials, supply chain complications and dramatic increases in interest fees have caused the project construction costs to rise more than 50%. At current rents of \$1,400 per unit per month, the project is infeasible and cannot be financed. If, however, rents can be raised to \$1,645 per month, the project can proceed. The higher rents would justify a larger construction loan to finance the additional costs.

To cover these increased rents, additional Measure P funds of \$114,660 per year are needed, beyond the \$900,000 already allocated. This is an increase of 12.7%.

A RECAP OF THE PROJECT -

The project will include 39 fully furnished studio apartments, private bathrooms for each studio, a 400-square-foot community room, a community kitchen, two offices for support staff and services, permanent on-site property management, and 24/7 security. The building will be constructed with modular units built around an approximately 615-square foot private central courtyard.

BOSS will provide services for Step-Up Supportive Housing including connecting residents to mental health resources, substance abuse recovery services, employment, education, and legal services and will accompany them to service providers when appropriate. The program will ensure participants obtain health insurance coverage and connect them to primary care providers. Opportunities for socialization and peer support will be provided through the organization of onsite support groups, learning workshops, social activities, community meals, and service visits by outside providers. BOSS will also manage an on-site food pantry in collaboration with Alameda County Community Food Bank. These services will help residents maintain stable housing, improve mental and physical health, and decrease social isolation. On-site service hours will be provided Monday-Friday, 9 am-5 pm, but the case manager or designated staff will be on-call as needed at all times.

The program will be staffed by several employees, including a program manager, housing manager, property manager, cook, maintenance worker, and overnight monitor.

REVIEW OF EXISTING POLICIES AND PLANS

Berkeley voters overwhelmingly passed Measure P in November 2018 with 72% of the vote. The Measure raised the transfer tax on property sales over \$1.5 million from 1.5% to 2%, which is expected to generate approximately \$6-8 million annually. These funds were intended to be allocated towards various homeless services, including permanent housing, supportive services, and navigation centers.

Measure P also created an independent commission, the Homeless Services Panel of Experts, to provide recommendations on funding allocations to the City Council. In December 2019, the Homeless Services Panel of Experts published its first set of recommendations for initial investments from the General Fund to address homelessness in Berkeley. The Panel's recommendations prioritized certain categories of activities and set forth a percentage of funding for each category. Permanent housing was listed as the top priority, with 30% of the funds recommended to be allocated towards such projects. The remainder was recommended to be allocated towards such projects, immediate street conditions and hygiene, supportive services, flexible housing subsidies, and infrastructure. The City Council approved on June 30, 2020, Measure P allocations for FY 2020-21 that included \$2.5 million for permanent housing subsidy.

In 2017, the City Council also referred staff to create a 1000 Person Plan, which seeks to end homelessness for 1000 people in Berkeley. In 2019, City staff responded to this referral and concluded that the Council needed to provide up-front investments in targeted homelessness prevention, light-touching housing problem-solving, rapid rehousing, and permanent subsidies. This proposal to lease and operate the StepUp Housing initiative at 1367 University would help move forward the 1000 Person Plan and accomplish the Homeless Services Panel's top priority of providing stable and permanent supportive housing for individuals experiencing homelessness.

2

In addition, this project also fulfills the goals of the original StepUp Housing initiative, which passed unanimously on February 14, 2017.

CONSULTATION/OUTREACH OVERVIEW

Councilmember Bartlett's office collaborated with BOSS and Panoramic Interests to ensure the long-term success of this new permanent supportive housing project, the StepUp Housing initiative. By bringing together BOSS's expertise in the field of supportive services and Panoramic's efficient modular construction model, this project can be operational and begin providing stable housing to 39 individuals within twelve months of receiving this funding commitment, resulting in dramatic savings in costs and delivery time.

BOSS was founded in Berkeley in 1971 to serve severe and persistent mentally ill homeless individuals and their families, and has since expanded to serve over 3,000 families and individuals per year across Alameda County, including persons experiencing homelessness, mental illness, former incarceration/justice system involvement, domestic or community violence, unemployment, and other crises. BOSS has 49 years of experience serving the target population, and 45 years of experience operating emergency, transitional, and permanent housing programs. Panoramic Interests has been building high density infill development projects in the Bay Area since 1990. Its work in downtown Berkeley and San Francisco includes 15 projects, adding more than 1,000 new units of housing, and 100,000 square feet of commercial space. From 1998-2004, Panoramic built seven new mixed-use apartment buildings in downtown Berkeley. During this time, Panoramic housed more than 80 Section 8 tenants, making it the largest private provider of Section 8 housing in the city.

This collaborative effort between the city, the service provider, and the developer can serve as a regional model for future permanent supportive housing projects in Berkeley and throughout the Bay Area.

RATIONALE FOR RECOMMENDATION

The City committed to funding a Step-Up Supportive Housing facility in October of 2020. The project was expected to be completed sometime in 2021-2022 but saw escalating prices, supply chain complications and rising interest rates as the final budgets were established. The additional project costs rose by more than 50% making the project infeasible, at the original rents of \$1,400 per unit per month. (See attached documents.)

The City's additional funding commitment will enable the project to be completed as planned. It will help the homelessness crisis by allowing for the long-term and stable housing of 39 individuals experiencing homelessness as well as the provision of on-site services to help those individuals retain housing, improve their mental and physical health, connect with employment and education opportunities, and decrease social isolation. In addition, this project will serve as a regional model for other jurisdictions to consider when dealing with the homelessness crisis in their cities.

FISCAL IMPACTS

The new permanent supportive housing project, known as the Step-Up Housing at 1367 University

is requesting an additional \$114,660 per year for 10 years to cover an increase in the rental rate from \$1,400 per unit per month to \$1,645 per unit per month. The \$114,660 allocation represents a 12.74% increase from the original allocation of \$900,000 per year.

ENVIRONMENTAL SUSTAINABILITY

The project itself was determined by the Planning Department to be categorically exempt from the provisions of the California Environmental Quality Act pursuant to Section 15332 (In-Fill Development Projects) of the CEQA Guidelines.

CONTACT PERSON

Councilmember Ben Bartlett James Chang 510-981-7130 jchang@cityofberkeley.info

ATTACHMENTS AND MATERIALS

- 1. Proposed Resolution
- 2. Letter from Donald Frazier, Exec. Dir. BOSS to Mayor Arreguin, 6-6-22
- 3. Budget from Swinerton Builders, June 3, 2002 showing cost increases of \$3M+.
- 4. Past Resolution NO. 69,586-N.S. October 13, 2020
- 5. Articles: "Soaring material prices, supply chain delays spook owners and developer." Construction Dive, 4-12-21. "Mortgage rates spike to their highest level in nearly 13 years." Washington Post, 5-5-22. Step Up Housing Council Item from February 14, 2017:

6. Additional Links

- a. <u>https://www.census.gov/content/dam/Census/library/publications/2020/demo/p60-272.pdf</u>
- b. https://www.sacbee.com/article245815115.html
- c. <u>https://www.latimes.com/homeless-housing/story/2020-04-09/california-low-income-housing-expensive apartment-coronavirus</u>
- d. https://drive.google.com/file/d/1sUgEAKJfpRaNMBAzSFdd9ajV9CA06HOe/vie w?usp=sharing

RESOLUTION NO. ##,###-N.S. ALLOCATING AN ADDITIONAL \$114,660 ANNUALLY FOR 10 YEARS OF MEASURE P FUNDS TO LEASE AND OPERATE THE NEW PERMANENT SUPPORTIVE HOUSING PROJECT FOR THE HOMELESS AT 1367 UNIVERSITY AVE.

WHEREAS, the City Council passed unanimously the original Step Up Housing Initiative introduced by Councilmember Bartlett, Councilmember Wengraf, Councilmember Kesarwani, and Mayor Arreguin on October 13, 2020; and

WHEREAS, Measure P was passed by Berkeley voters in November 2018 to raise the transfer tax on roughly the top-third of properties from 1.5% to 2% and allocate those funds towards various homeless services, including permanent housing, supportive services, and navigation centers; and

WHEREAS, Measure P designated the Homeless Services Panel of Experts to advise the Council on expenditures for homeless services; and

WHEREAS, in December 2019 the Homeless Services Panel of Experts published their recommendations for initial allocations under Measure P, including highlighting permanent housing as the City's top priority and recommending 30% of Measure P funds be allocated to permanent housing; and

WHEREAS, the City Council approved on June 30, 2020 Measure P allocations for FY 2020-21 that included \$2.5 million for permanent housing subsidy; and

WHEREAS, the Berkeley Zoning Adjustments Board approved the permanent supportive housing development project at 1367 University on July 9, 2020.

WHEREAS, construction costs, materials costs, and interest rates have increased dramatically in the past 18 months, making the project infeasible at the current rent of \$1,400 per unit per month

NOW THEREFORE, BE IT RESOLVED by the Council of the City of Berkeley that the following be approved for the StepUp Housing at 1367 University Ave:

- A reservation of approximately an additional \$114,660 year in ongoing funds annually for 10 years for the leasing and operation of the proposed project, with funding adjusted annually based on the Consumer Price Index for Oakland-Hayward-Berkeley, CA.
- In the event BOSS is unable to perform its function as the service provider, an alternative qualified service provider may operate the project with the review and approval of the City Manager, or her designee.
- Further, the City's commitment is contingent upon the funding of the balance of the project.

BE IT FURTHER RESOLVED that the City Manager, or her designee, is hereby authorized to execute all original or amended documents or agreements to effectuate this action; a signed copy of said documents, agreements, and any amendments will be kept on file in the Office of the City Clerk.

Page 6 of 10



June 6, 2022

Mayor Jesse Arreguin 2180 Milvia St. Berkeley, CA 94704

Re: Permanent supportive housing at 1367 University Avenue, Resolution No. 69,586-N.S.

Dear Mayor Arreguin,

I am writing to request an additional **\$245 per unit, per month**, for our permanent supportive housing project for the homeless at 1367 University Ave.

Since the Resolution was signed in October of 2020, construction costs have skyrocketed. Our development partner has experienced a 65% increase in construction costs since we signed our master lease with them 3 years ago. Additionally, interest rates for construction loans have almost doubled. In order to keep this housing project moving ahead, we are requesting that an additional \$245/unit/month be made available to BOSS as an amendment to Resolution No. 69,586-N.S.

- 1. \$245/unit/month: \$245 x 39 units x 12 months = \$114,660/year
- 2. Exhibit 1: Actual construction costs are on the following page (produced by Swinerton)
 - a. 2019: Construction costs = \$5,929,731
 - b. 2022: Construction costs = \$9,860,277
- 3. Exhibit 2: Resolution No. 69,586-N.S. is included for your reference
- 4. Exhibit 3: Recent news clippings about construction costs and interest rates

Please let me know what else you need from us to make this amendment to the Resolution.

Most Respectfully,

Donald Frazier

Executive Director

Cc: Colleen Chawla, Alameda County Health Care Service

Exhibit 1

	2022-05 1367 Universil 1367 University Ave, Be Berkeley		MP
SWINERTON	Panoramic Develo	opment Ju	ne 03, 2022
Description	Quantity	2019	2022
		- H-	100
			100 1
		-	and 10
		- 1	
		- T	-
			- 1
		- 12	121
		1000	1000
		- 12	1000
		- 1	-
		-	
		- 1	
		-	
			400.0
		-	
Tatal		\$5 929 731	\$9.860.277

Total

\$5,929,731 \$9,860,277

Exhibit 2

RESOLUTION NO. 69,586-N.S.

ALLOCATING APPROXIMATELY \$900,000 ANNUALLY FOR 10 YEARS AND A ONE-TIME AMOUNT OF APPROXIMATELY \$32,975 OF MEASURE P FUNDS TO LEASE AND OPERATE THE NEW PERMANENT SUPPORTIVE HOUSING PROJECT FOR THE HOMELESS AT 1367 UNIVERSITY AVE.

WHEREAS, the City Council passed unanimously the original Step Up Housing Initiative introduced by Councilmember Bartlett on February 14, 2017; and

WHEREAS, Measure P was passed by Berkeley voters in November 2018 to raise the transfer tax on roughly the top-third of properties from 1.5% to 2% and allocate those funds towards various homeless services, including permanent housing, supportive services, and navigation centers; and

WHEREAS, Measure P designated the Homeless Services Panel of Experts to advise the Council on expenditures for homeless services; and

WHEREAS, in December 2019 the Homeless Services Panel of Experts published their recommendations for initial allocations under Measure P, including highlighting permanent housing as the City's top priority and recommending 30% of Measure P funds be allocated to permanent housing; and

WHEREAS, the City Council approved on June 30, 2020 Measure P allocations for FY 2020-21 that included \$2.5 million for permanent housing subsidy; and

WHEREAS, the Berkeley Zoning Adjustments Board approved the permanent supportive housing development project at 1367 University on July 9, 2020.

NOW THEREFORE, BE IT RESOLVED by the Council of the City of Berkeley that it approves the following for the project at 1367 University Ave:

• A reservation of approximately \$32,975 in Measure P funds for start-up costs associated with the project.

• A reservation of approximately \$900,000 in ongoing funds annually for 10 years for the leasing and operation of the proposed project, with funding adjusted annually based on the Consumer Price Index for Oakland-Hayward-Berkeley, CA.

• In the event BOSS is unable to perform its function as the service provider, an alternative qualified service provider may operate the project with the review and approval of the City Manager, or her designee.

• Further, the City's commitment is contingent upon the funding of the balance of the project.

BE IT FURTHER RESOLVED that the City Manager, or her designee, is hereby authorized to execute all original or amended documents or agreements to effectuate this action; a signed copy of said documents, agreements, and any amendments will be kept on file in the Office of the City Clerk.

The foregoing Resolution was adopted by the Berkeley City Council on October 13, 2020 by the following vote:

Ayes: Bartlett, Davila, Droste, Hahn, Harrison, Kesarwani, Robinson, Wengraf, and Arreguin.

Noes: None.

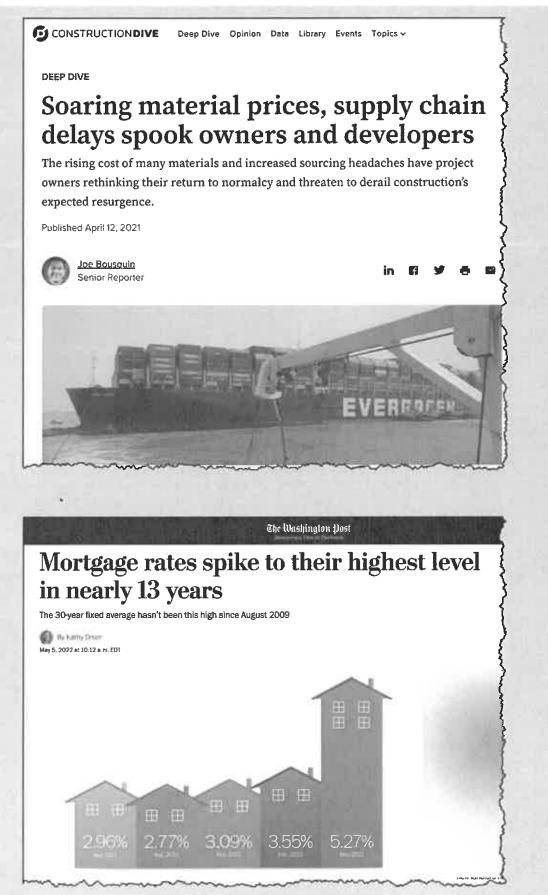
Absent: None.

Jesse Arreguin, Mayor

Attest:

Mand Marinel

Mark Numainville, City Clerk







Panel of Experts

ACTION CALENDAR April 11, 2023

To: Honorable Mayor and Members of the City Council

From: Homeless Services Panel of Experts

Submitted by: Carole Marasovic, Chair, Homeless Services Panel of Experts

Subject: Recommendation for RV Lot and Waste Management on Streets for RVs

RECOMMENDATION

The Homeless Services Panel of Experts recommends to Council that they refer to staff to expedite all efforts to identify a location for another RV lot(s) to take the place of the now closed SPARK lot at 742 Grayson and that the new lot identified require mandatory safety inspections and fire extinguishers to be provided. The Homeless Services Panel of Experts further recommends that Council refer to staff to develop a waste management plan to be implemented for RVs currently on the streets.

FISCAL IMPACTS OF RECOMMENDATION

This two-part recommendation needs to be evaluated by City staff and the Council Budget and Finance Committee to assess the costs of implementation.

CURRENT SITUATION AND ITS EFFECTS

The SPARK RV lot at 742 Grayson closed at the same time that Horizon at 742 Grayson closed at the end of December, 2022. While arrangements were made for the residents of Horizon to move into the Berkeley Inn, no lot could be identified to hold the residents of the SPARK lot.

The SPARK lot was a successful endeavor with a capacity of 40 RVs. Safety inspections were not required which may have led to a fire of a vehicle.

RVs formerly in the lot have been left to roam the streets with health and safety risks to the dwellers who formerly resided there and with complaints from the larger community.

RV dwellers have the legal right to shelter in their vehicles. They require a lot to do so. Despite the land limitations, the City needs to amp up efforts to identify another lot to be overseen by a social services provider. Fire extinguishers must be provided and there should be safety inspections.

For health and sanitation purposes, remaining RVS on the street should have waste management services provided. Waste management services were provided at SPARK,

Recommendation for RV Lot and Waste Management on Streets for RVs

should be provided at the new RV lot and for the health and sanitation of the RV dwellers and the larger community should be provided to RV dwellers living on the streets given the limited capacity of the RV lot provided.

BACKGROUND

On February 1, 2023, the Homeless Services Panel of Experts recommended as follows:

Action: M/S/C Marasovic/Johnson recommends to Council that they refer to staff to expedite all efforts to identify a location for another RV lot(s) to take the place of the now closed SPARK lot at 742 Grayson and that the new lot identified require mandatory safety inspections and fire extinguishers to be provided. The Homeless Services Panel of Experts further recommends that Council refer to staff to develop a waste management plan to be implemented for RVs currently on the streets.

Vote: Ayes: Johnson, Jones, Marasovic, Feller, Kealoha-Blake, and Meany. Noes: None. Abstain: None. Absent: Bookstein.

ENVIRONMENTAL SUSTAINABILITY AND CLIMATE IMPACTS

The benefits to the environment in terms of health and safety for the RV dwellers and the larger community, as to both recommendations, are indisputable.

RATIONALE FOR RECOMMENDATION

The need for the RV lot for the health and safety of the RV dwellers and larger community is stated above.

ALTERNATIVE ACTIONS CONSIDERED

Overnight lots, City or faith-based, could be explored but they are difficult to manage particularly by a single provider. In addition, they leave RV dwellers to wander the Berkeley streets during the day.

CITY MANAGER

See Companion Report.

CONTACT PERSON

Josh Jacobs, Homeless Services Coordinator, Neighborhood Services, (510) 981-5435



Office of the City Manager

ACTION CALENDAR April 11, 2023

To: Honorable Mayor and Members of the City Council

From: Dee Williams-Ridley, City Manager

Submitted by: Peter Radu, Assistant to the City Manager

Subject: Companion Report to Recommendation for RV Lot and Waste Management on Streets for RVs

RECOMMENDATION

Refer the Homeless Services Panel of Experts' recommendation to identify and expedite a new safe RV parking location/program and develop a waste management plan for RVs on the streets to the Budget and Finance Policy Committee for consideration alongside all other homeless services priorities in the budget process.

FISCAL IMPACTS OF RECOMMENDATION

As the Homeless Services Panel of Experts mention in their report, this recommendation needs to be evaluated by City staff and the Council Budget and Finance Committee to assess the costs of implementation. Costs will vary depending on locations, number of vehicles served, and breadth of social services offered to participants.

CURRENT SITUATION AND ITS EFFECTS

Staff do not disagree with the spirit of the Homeless Services Panel of Experts recommendation to quickly identify a location for another RV lot(s) to take the place of the now closed SPARK lot at 742 Grayson, that the new lot identified require mandatory safety inspections and fire extinguishers, and to develop a management plan to be implemented for RVs currently on the streets. However, this plan would require funding that is not currently identified. Moreover, as staff presented to the Budget and Finance Policy Committee on February 9, 2023, Measure P (the most likely source for implementing this recommendation) is projecting serious structural deficiencies over the remaining 5 years of its lifespan, and staff have recommended new shelter programs (such as the proposed master lease of the Super 8 at 1619 University Ave, which has the opportunity to leverage State funding on a 1:1 match basis) be prioritized first.

For these reasons, and given the limited staff capacity to identify, design, lease up and contract multiple new programs at once, we recommend sending this request to the Budget and Finance Committee for consideration in the budget process.

Companion Report to Recommendation for RV Lot

BACKGROUND

On February 1, 2023, the Homeless Services Panel of Experts recommended as follows:

Action: M/S/C Marasovic/Johnson recommends to Council that they refer to staff to expedite all efforts to identify a location for another RV lot(s) to take the place of the now closed SPARK lot at 742 Grayson and that the new lot identified require mandatory safety inspections and fire extinguishers to be provided. The Homeless Services Panel of Experts further recommends that Council refer to staff to develop a waste management plan to be implemented for RVs currently on the streets.

Vote: Ayes: Johnson, Jones, Marasovic, Feller, Kealoha-Blake, and Meany. Noes: None. Abstain: None. Absent: Bookstein.

ENVIRONMENTAL SUSTAINABILITY AND CLIMATE IMPACTS

There are no environmental concerns with the recommendation to refer this item to the Budget and Finance Policy Committee. This recommendation is consistent with emergency preparedness needs for the unhoused community.

RATIONALE FOR RECOMMENDATION

The resources available to the unhoused community are extremely limited and spending funding on a recreational vehicle lot needs to be weighed against the other funding priorities for our homeless services.

ALTERNATIVE ACTIONS CONSIDERED

Alternative sites could also be identified to expand current shelter capacity which may alleviate the need for additional lot space.

CONTACT PERSON

Josh Jacobs, Homeless Services Coordinator, Neighborhood Services, (510) 225-8035



Peace and Justice Commission

ACTION CALENDAR APRIL 11, 2023

To: Honorable Mayor and Members of the City Council

From: Peace and Justice Commission

Submitted by: George Lippman, Chairperson, Peace and Justice Commission

Subject: Referral of two health educator positions to the COB FY 2024 budget process

RECOMMENDATION:

Refer to the budget process a request for estimated \$150,000 annually, beginning in FY 2024 or as early as the AAO #2 process in spring 2023, for staffing, materials, and supplies to be able to more broadly and flexibly conduct health education, prevention, and outreach to reduce health disparities, as proposed by the Peace and Justice Commission.

FISCAL IMPACTS OF RECOMMENDATION

Estimated annual cost: \$150,000. This estimate was given by Dr. Lisa Warhuus, HHCS Director, for staffing, materials, and supplies to be able to more broadly and flexibly conduct health education, prevention, and outreach to reduce health disparities.

CURRENT SITUATION AND ITS EFFECTS:

According to HHCS Director Dr. Lisa Warhuus, "the overriding health challenge in Berkeley are health disparities....For many years, we have seen significant disparities between the health status of our white community members (generally well above national averages), and our BIPOC community members. Geographically, this shows up with generally excellent health outcomes for people living in the hills, with less ideal outcomes in zip codes in South and West Berkeley (although this is shifting somewhat with gentrification). In recent years, other high-risk populations would include people experiencing homelessness and, to some extent, the LGBTQ+ community (though we need more research on the latter as it can very dependent upon circumstances).

"One of the biggest challenges we have in addressing health disparities is in the communications and outreach (prevention) component of the work. We need to do more culturally responsive outreach to those most negatively impacted by disparities, **engage and listen to what people feel is most needed**, and work with them to fill that gap. In doing so over the years, our Public Health division has often found that what is most missing is trust in the system, information and education done in a culturally responsive way, and clear access points for medical insurance, coverage, and a medical home.

"For instance, in a health assessment conducted by the Public Health Division in 2018, the highest priority identified by Berkeley participants to achieve a healthy community was communities that had access to basic needs and services (i.e. healthcare, housing, healthy food, transportation, etc.), felt connected and was treated with openness, tolerance, and inclusion, and had resources and up to date information on services. "The greatest threats to optimal health that community members identified were high costs of living, food security, and stress/mental wellness with recurring barriers being lack of or limited information and resources available to community members."

At its regular meeting January 9, 2023, the Peace and Justice Commission adopted the following recommendation proposing the hiring of two health educator positions for the next fiscal year.

M/S/C:	Bohn, Jaqulin.
--------	----------------

Ayes: Lippman, Jacqulin, Bohn, Lee, Morizawa, Gussmann.

Noes: None.

Abstain: Maran.

Absent: Leon-Maldonado.

ENVIRONMENTAL SUSTAINABILITY

BACKGROUND

Peace and Justice commissioners, along with members of the Commission on the Status of Women and the Community Health Commission, recently met with HHCS Director Dr. Lisa Warhuus and Public Health Manager Janice Chin, at Council's request, to discuss resources for and obstacles to reproductive health services and education. Dr. Warhuus clarified that "from the lens of HHCS, the work in Berkeley needs to be centered on health disparities in the larger context first," and to "ensure that our Public Health Division continuously includes Reproductive and Sexual Health (RSH) work as a part of their broader health education, prevention, and outreach strategy."

HHCS is bringing on a consultant who will organize and engage community members and other stakeholders to create a Community Health Assessment and a Community Health Improvement Plan, including a pilot program to create a health innovation zone to work toward remedying severe health inequities. Performance measures will be tracked through a new web-based population data health platform that will be rolled out as part of this process.

RATIONALE FOR RECOMMENDATION

HHCS would benefit from hiring staff and paying for materials and supplies out of general fund to be able to more broadly and flexibly conduct health education, prevention, and outreach to reduce health disparities.

The department is facing the lack of sufficient resources to do culturally responsive outreach, engagement, and prevention on an unconstrained basis. Engagement of these educators would assist with Reproductive and Sexual Health (RSH) outreach as part of the larger health outreach program.

ALTERNATIVE ACTIONS CONSIDERED None

<u>CITY MANAGER</u> See companion report.

CONTACT PERSON

George Lippman, Chairperson, Peace and Justice Commission Okeya Vance-Dozier, Commission Secretary, (510) 684-0503





Office of the City Manager

ACTION CALENDAR April 11, 2023

- To: Honorable Mayor and Members of the City Council
- From: Dee Williams-Ridley, City Manager

Submitted by: Peter Radu, Assistant to the City Manager

Subject: Companion Report: Referral of two health educator positions to the COB FY 2024 budget process

RECOMMENDATION:

Refer to the Peace and Justice Commission's request for \$150,000 annually for staffing, materials, and supplies for health education and outreach to the Budget and Finance Policy Committee for further deliberation.

FISCAL IMPACTS OF RECOMMENDATION

There are no fiscal impacts associated with this recommendation.

CURRENT SITUATION AND ITS EFFECTS:

The Peace and Justice Commission has requested \$150,000 annually to fund two health educator positions. The City Manager does not disagree with the potential merit of this request, but rather recommends that Council clearly identify concrete impacts and outcomes for the positions, as well as a budget source, before referring them for funding. Moreover, further deliberation allows Council to work with staff to identify any existing baseline services that could be supplemented, which may provide a more cost-efficient means of meeting outstanding needs than hiring new staff.

ENVIRONMENTAL SUSTAINABILITY AND CLIMATE IMPACTS

There are no environmental benefits nor challenges associated with this recommendation.

BACKGROUND

At its regular meeting January 9, 2023, the Peace and Justice Commission adopted the following recommendation proposing the hiring of two health educator positions for the next fiscal year.

- M/S/C: Bohn, Jaqulin.
- Ayes: Lippman, Jacqulin, Bohn, Lee, Morizawa, Gussmann.

Page 2 of 2

Public Companion Report: Referral of two health educator positions to the COB FY 2024 budget process

Noes: None.

Abstain: Maran.

Absent: Leon-Maldonado.

RATIONALE FOR RECOMMENDATION

A clearer picture of desired impacts and outcomes associated with this request compared to baseline services, as well as financial implications, should be identified at the Committee level before recommending them to the full Council for funding.

ALTERNATIVE ACTIONS CONSIDERED

Council could refer this request directly to the budget process.

CONTACT PERSON

Peter Radu, Assistant to the City Manager, (510) 981-7045.



Office of the City Manager

Date:	June 23, 2022	

To: Budget and Finance Policy Committee

From: Dee Williams-Ridley, City Manager

Submitted by: Henry Oyekanmi, Finance Director

Subject: Investment Policies of Other Jurisdictions

The City's investment policy is a formal document which provides the guidelines for investments and operational structure in the management of public funds and is confirmed annually by the City Council.

One of the components of the City's investment policy is the section for responsible investing. This provides a list of identified restrictions that were ratified by the City Council. It is extremely important that the investment officer regards these as requirements when making decisions for investment purchase.

Each year the City's investment policy is updated to add all the responsible investing policies passed by city council throughout the year. Throughout the many years, the City has accumulated seven policy restrictions for responsible investing.

Most cities' have the three main statutory objectives in managing the investment programs which are safety, liquidity and return. However, due to the restrictions in City of Berkeley's investment, the investment program considers responsible investing as an additional objective. Compliance to these restrictions is highly regarded as a requirement for its investments. These results in limiting the type of investment offering the investment officer can purchase. Restrictions has a direct impact on diversification of funds and the rate of returns on investments.

On January 27, 2022 while discussing the Fourth Quarter Investment report, the Budget and Finance Committee asked that Finance conduct a comparison study in investment restriction for other cities in California. The Finance Department researched and reviewed the investment policies of the various cities to identify the investment restrictions for their investment program. Finance took the cities that it currently uses to benchmark the rate of returns on the City's quarterly investment report and identified the restrictions on their cities' investment policies.

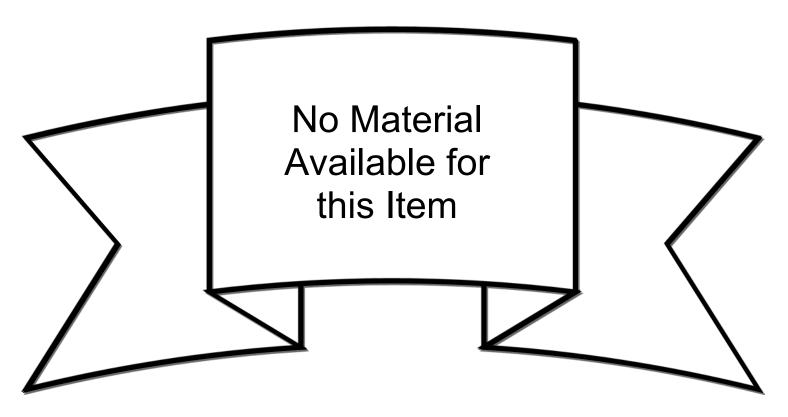
	VARIOUS CALIFORNIA CITIES INVESTMENT RESTRICTIONS											
		DIVESTMENT FROM COMPANIES/MANUFACTURERS									INTEGRATE	
City	Rates Earned	Tobacco Products Encou	Firearms raged Not R	Fossil Fuels <mark>equired</mark>	Nuclear Power	Private Prison and Immigration Detention	Weapons	Oppressive States	Companies for Mexico Border Wall	Environment, social and governance principle	Investing Community Well Being	
Palo Alto	1.58%	X	Х	Х								
Los Angeles	1.09%											
San Jose	1.08%										Х	
Sacrame nto	0.99%											
Torrance	0.98%											
San Diego	0.83%											
Berkeley	0.80%	Х	Х	Х	Х	Х	Х	Х	Х	Х		
Santa Monica	0.54%	_	х	х	х							
San Francisco	0.48%		scouraged I X	Not Require	d X							
Oakland	0.19%	Х	Х	Х								

Below is a summary of the findings from the research:

Research Analysis:

The study shows that there is a direct correlation between the number of restrictions to the rate of returns for various jurisdictions. The cities that have no restrictions or encouraged restrictions without it being mandated are the cities that have higher rate of return on their investment. Cities with restrictions are the ones who have lower rate of return. The City of Berkeley rate of returns still remains fairly high amidst the restrictions in the investment policy.

As a result of the differences in the investment policies of different cities, including responsible investing policies, maturity restrictions, investment restrictions, etc., it is difficult for any City to come up with a reasonable performance measure for pooled cash investments. In order to provide some measure of the relative performance of the City's investment returns, past City Councilmembers requested that information about the rates earned by other California cities be included in the quarterly investment reports for comparison purposes, despite the differences in the investment policies of the various cities.

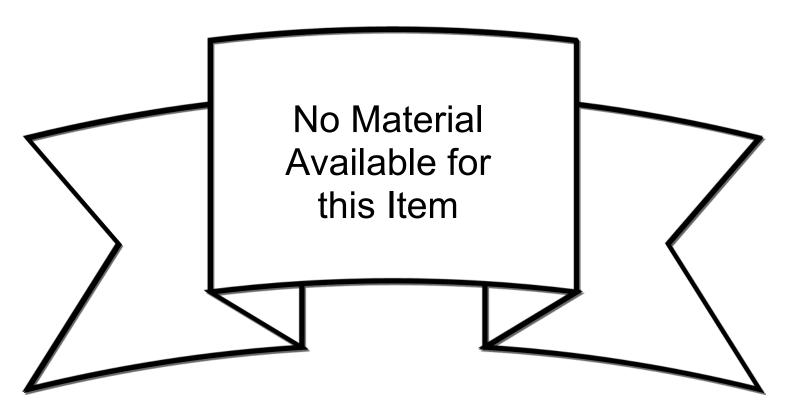


There is no material for this item.

City Clerk Department 2180 Milvia Street Berkeley, CA 94704 (510) 981-6900

The City of Berkeley Budget and Finance Policy Committee Webpage:

https://berkeleyca.gov/your-government/city-council/council-committees/policy-committeebudget-finance Page 2 of 2



There is no material for this item.

City Clerk Department 2180 Milvia Street Berkeley, CA 94704 (510) 981-6900

The City of Berkeley Budget and Finance Policy Committee Webpage:

https://berkeleyca.gov/your-government/city-council/council-committees/policy-committeebudget-finance Page 2 of 2



Office of the City Manager

Date: April 25, 2023

To: Budget & Finance Policy Committee

From: Dee Williams-Ridley, City Manager

Submitted by: Sharon Friedrichsen, Budget Manager Henry Oyekanmi, Finance Director

Subject: Risk Analysis for Long-Term Debt (Bonding Capacity) Report

RECOMMENDATION

Receive a status update on recommendations and analysis related to the Risk Analysis for Long-Term Debt (Bonding Capacity) Report and provide direction to staff.

BACKGROUND

On April 26, 2022, the City Council considered accepting a report titled 'Risk-Based Analysis and Stress Test of Long-Term Debt Affordability' as provided by the Government Finance Officers Association (GFOA). Upon receiving the report, City Council referred this item to the City Manager and Budget & Finance Policy Committee to return to Council with recommendations or analysis on as many of the following items as possible by October 2022, if feasible. The purpose of this action item is to receive an update on the status of these items.

1. Consideration of reserves policies for operational funds other than the General Fund

Status: The City Manager's Office is working with the GFOA on a risk-based probability model to assess the appropriate level of General Fund reserves. The outcome of this model will be used to help establish reserve policies for other citywide funds. An internal working group comprised of the City Manager's Office, Finance, Planning, PRW and Public Works has been formed to develop reserve policies for enterprise funds. The draft policies will be presented to the Budget and Finance Policy Committee and then Council for adoption once completed.

2. Potential reduction of the maximum indebtedness rate from 15% of assessed property value down to 4-8% range

Status: The analysis is currently being conducted and completion is targeted for the June 27, 2023 Council date in conjunction with the statutory Annual GAAN Limit and Investment policy changes.

3. A new policy to not incur indebtedness when interest rates go above 5% or a different specific threshold

Status: This scope is also being reviewed especially with the current interest rate regime of the Federal Reserve Board and the markets. The target of completion is June 27, 2023.

4. Tools for increased transparency for taxpayers

Status: The City Manager's Office has begun research on cloud-based budget and performance management software systems that would allow a more interactive interface and transparency regarding the City's budget. However, additional time is needed to continue to explore these systems as well as other tools for increased transparency.

5. Updated report and discussion of pension and healthcare costs

Status: The Unfunded Liability Obligations and Unfunded Infrastructure Needs report, which includes a discussion on pension and other-post employment benefits, including retiree healthcare costs, was placed on the April 11, 2023 Council agenda. The item is being rescheduled for a future meeting date.

6. Refer the full Report to the Budget & Finance Committee for consideration

Status: The report has been submitted to the Committee for consideration.

ENVIRONMENTAL SUSTAINABILITY AND CLIMATE IMPACTS

There are no identifiable environmental effects or opportunities associated with receiving an update on the bonding capacity report.

CONTACT PERSON

Sharon Friedrichsen, Budget Manager, City Manager's Office, 981-7000 Henry Oyekanmi, Finance Director, 981-7200



Office of the City Manager

ACTION CALENDAR April 26, 2022

To: Honorable Mayor and Members of the City Council

From: Dee Williams-Ridley, City Manager

Submitted by: Henry Oyekanmi, Director, Finance

Subject: Accept the Risk Analysis for Long-Term Debt (Bonding Capacity) Report provided by Government Finance Officers Association

RECOMMENDATION

Accept the report titled 'Risk-Based Analysis and Stress Test of Long-Term Debt Affordability' as provided by the Government Finance Officers Association (GFOA). This report is based on their research and development of a risk-modeling tool to address issuing long-term debt related to City of Berkeley Vision 2050.

FISCAL IMPACTS OF RECOMMENDATION

There are no fiscal impacts of accepting the report

CURRENT SITUATION AND ITS EFFECTS

The Risk-Based Analysis and Stress Test of Long-Term Debt Affordability (Bonding Capacity) report is a Strategic Plan Priority Project, advancing our goal to:

• Provide an efficient and financially-healthy City government

The City engaged GFOA to conduct this analysis of the City's bonding capacity through their risk-modeling approach. This analysis will support the City's later development of a thirty-year borrowing plan, which will enable the City to replace its aging infrastructure assets, maintain its General Obligation Bond rating at AA+ at S & P Global and Aa1 at Moody's, and keep the bond property tax rate at an affordable level (which was .0540% at June 30, 2020). The GFOA's risk model and report look at a comprehensive financial analysis with particular focus on options to maintain the City's debt affordability within the framework of the City's huge unfunded pensions and other post-employment benefits (OPEB) and overall City operations.

The study and report are intended to help develop recommendations for a combination of infrastructure-focused revenue measures slated for November 2022 and beyond.

The context provided for GFOA to build the risk model and draft the subsequent report was framed through initially providing these items to GFOA:

- 1. Vision 2050
- 2. Unfunded Liabilities Report
- 3. Capital Improvement Plan in the most recent biennial budget and five-year planning horizon
- 4. Annual Comprehensive Financial Reports (ACFR)
- 5. GO Bonds, Revenue Bonds, and Certificates of Participation Debt Repayment Schedules
- 6. Current Bond Authority and Outstanding Amounts (GO Bonds for the past 20 years as of 7/12/21)
- 7. City's Debt Policy
- 8. S and P Global Ratings Letter Re: GO Bonds
- 9. S and P Global Ratings Letter Re: Lease Revenue Bonds
- 10. Analysis of City's Debt and Contingent Liability Profile
- 11. GO Rating Report April 2021
- 12. GO Rating Report February 2020

The GFOA report details these and additional factors that GFOA researched and incorporated into their construction of the risk model and their drafting of the final report.

BACKGROUND

The City has an extensive portfolio of capital assets and infrastructure, including 95 public buildings; 254 miles of public sanitary sewer mains and 130 miles of public sewer laterals; 52 parks, two pools; three camps; and 42 different facilities served by the City's IT systems. Maintaining these assets is costly and requires significant resources and constant attention. As an older city, 50% of Berkeley's \$837 million of capital assets have exceeded their useful life.

The City's FY 2021 Capital Plan called for spending of \$57 million/year on capital and maintenance needs. Even at this increased level of funding, Berkeley's infrastructure will deteriorate faster than it is being repaired and replaced, and construction cost escalation at four (4) percent/year will significantly increase replacement costs.

To modernize these old physical structures with resilient, durable, and climate-smart infrastructure will require substantial new investments. To adequately address the \$882 million in unfunded infrastructure liabilities, the City needs to double its annual capital spending over the next decade to \$80 million/year. Capital expenditures are typically funded through a combination of debt financing (pay-as-you-use) and cash (pay-as-you-go). Paying in cash avoids the cost of interest, but requires the City to accumulate sufficient cash to fund the project, while construction costs escalate. Using debt to finance capital projects incurs interest expense but allows the project to start earlier, thereby avoiding escalation costs.

The City has an infrastructure system that has allowed it to thrive for over 100 years. Now, the City wants to incorporate new technologies and be able to adapt to meet environmental trends so that the infrastructure systems can continue to support the City for another 100 years. The risk analysis report shows the potential impact of multiple factors on the City's capacity to issue debt during the next thirty years.

ENVIRONMENTAL SUSTAINABILITY AND CLIMATE IMPACTS

There are no identifiable effects or opportunities associates with this item.

RATIONALE FOR RECOMMENDATION

The City administered Request for Proposals #21-11459-C for consulting services to determine the City's bonding capacity. The RFP was published twice with neither publication generating responses from the market. In the course of staff researching why no responses were received, staff met with GFOA. GFOA provided their relatively new risk-modeling approach to the bonding capacity topic. Thus, it was determined, since a traditional RFP was not generating market response, that it would be advantageous to contract with GFOA for their services to research and develop the risk-model for City of Berkeley to evaluate its capacity for issuance of long-term debt.

ALTERNATIVE ACTIONS CONSIDERED

Not conducting the study

<u>CONTACT PERSON</u> Henry Oyekanmi, Director, Finance, 981-7326

Attachments: 1: Report: Risk-Based Analysis and Stress

1: Report: Risk-Based Analysis and Stress Test of Long-Term Debt Affordability (from GFOA, 2022)

A Risk-Based Analysis and Stress Test of Long-Term Debt Affordability for the City of Berkeley, California

April 2022

Produced by:

The Government Finance Officers Association



Table of Contents

Section 1 – Introduction	3
Section 2 – Defining What is "Affordable" Debt	5
Section 3 – Key Financial Indicators and Assumptions	6
Section 4 – Results of the Analysis and Recommendations	15
Section 5 – Conclusion and Summary	23
Appendix 1 – Limitations of GFOA's Analysis	25

Section 1 – Introduction

Long-term debt is an important tool for municipal governments to invest in long-term assets that serve their community. The City of Berkeley, California (City) is considering seeking authorization from its voters on a large amount of long-term debt, perhaps up to \$600 million, to support the City of Berkeley's infrastructure needs included in its Vision 2050 plan. The debt would be used to fund assets like streets, public buildings, and more. This would be the largest amount of debt the City has sought to authorize in at least the last 20 years.¹ Therefore, the City has, prudently, decided to analyze the long-term affordability of this debt and has engaged the Government Finance Officers Association (GFOA) to perform this analysis.

GFOA is a non-profit association of more than 21,000 state and local government finance professionals and elected officials from across the United States and Canada. A key part of GFOA's mission is to promote best practices in public finance, including analyzing important financial risks like the affordability of longterm debt. GFOA's approach to risk analysis is distinctive because we use the same basic methods used by insurance companies and climate scientists to evaluate risk. We use computer simulation to build hundreds, if not thousands, of scenarios of how the City's financial situation could play out over 30 years. Each scenario changes important variables that influence how affordable the City's debt might be. For example, each scenario features a different interest rate environment. The variation in these variables is governed by parameters we set, where the parameters keep the variation within the realm of possibility. To continue our interest rate example, we gathered data on the rate of change in bond interest rates since 1970. This information was used to create the parameters for the interest rate environments generated for each scenario. We then see how often the City's debt remains affordable over those thousands of scenarios. If the debt is shown to be affordable under a high proportion of those scenarios, then that suggests there is a good chance that the debt will ultimately be affordable in the real world. Conversely, if the debt is not affordable under a high portion of the scenarios that suggests the debt is unlikely to be affordable in the real world. This computer simulation is built in Microsoft Excel using open standards for the data.² We'll refer to this computer simulation as the GFOA "Risk Model". The Risk Model is completely available to the City to use as it sees fit, including the ability to adjust many of the assumptions utilized for the simulations.

The rest of this report is divided into the following sections:

- **Defining What is "Affordable" Debt.** This section describes our rationale for using a typical bond ratings analysis as the basis for determining what is "affordable" for the City government.
- Key Financial Indicators and Assumptions. This section examines the key indicators of debt affordability that are taken into consideration by bond ratings companies and our method of approximating how the indicators suggest debt affordability in our simulation of the City government's future.

¹ History of the City's bond issuances compiled with the help of the City Clerk.

² Visit probabilitymanagement.org for more information on the standards we use.

• **Results of the Analysis and Recommendations.** In this section, we will address the findings from our analysis, including recommendations to help the City retain its credit rating.

Section 2 – Defining What is "Affordable" Debt

The definition of what is "affordable" debt is at the foundation of this analysis.

The first step to defining what is affordable is defining the type of debt the City is considering. The City is considering "general obligation (GO) debt". This debt is paid for by a dedicated property tax levy. Thus, the City <u>does not</u> have to pay for this debt out of its existing revenue streams. This means that taking on more general obligation debt <u>will not</u> have a <u>direct</u> impact on the City's operating budget. There is <u>indirect</u> impact – for example, perhaps the higher tax bills faced by taxpayers would cause them to vote against future tax measures intended to support the operating budget. Or, maybe residents or businesses feel the impact of higher taxes in their businesses or personal finances and decide to move. These are important considerations, but are outside the scope of this analysis, which is focused on the <u>direct</u> impacts to City government. That said, the financial indicators we will examine do include measures of personal income and the size of the tax base relative to the size of the population, which do provide some insight into affordability to taxpayers. It is also worth remembering that, according to California law, debt like the City is considering must be approved by two-thirds of voters in an election. If approval is not obtained, the debt cannot be issued. Thus, taxpayers evaluate the affordability of the proposed debt themselves by choosing to approve it or not. However, affordability to the taxpayers might not be that simple. We'll have more to say on this topic later in the report.

The impact of general obligation debt on the City government's finances is to add to the City's total debt burden. Generally, the more debt a City takes on the less attractive its debt becomes to investors, all else being equal.³ This is because, in theory, the more debt a City has, the less likely it is that it will be able to pay it all back. This is important because if the City's debt becomes too unattractive, it will need to offer higher interest rates to investors. That would make it more expensive to borrow and, thus, more expensive for the City to make future investments in long-term assets. Thus, we will define debt affordability as the extent to which issuing more debt in support of any City Council program might cause the City's debt to cross <u>a threshold point</u> where the City has to offer a higher interest rate to attract investors.

Threshold points where higher interest rates must be offered are known as bond ratings. There are three major agencies that issue bond ratings: Moody's Investors Service, Standard and Poor's, and Fitch Ratings. Each rating agency has its own approach, but there are broad similarities between all three. For purposes of this analysis, we will focus on Moody's approach. This is because Moody's method is: A) well documented; and B) makes use of quantitative financial information to help standardize the approach to issuing ratings. This means we can collect the same financial information Moody's would collect and evaluate it in a similar, albeit much simplified, manner. By doing this, our Risk Model was able to essentially duplicate the City's current rating, which is "Aa", according to Moody's. Aa is the second best rating on Moody's scale (which is similar to the scales used by the other rating agencies). The complete scale is shown in the accompanying table. The reader should note that rating agencies also make finer grained distinctions within the rating tiers. For example, technically, the City's rating is "Aa1", which

³ Municipal governments might issue more debt, but their tax base and revenues might also continue to grow. In this case, all else has not remained equal so the debt of that municipality may not become less attractive.

indicates the City is a strong Aa or at the upper end of what is considered Aa. An Aa2 would be in the middle and Aa3 would be considered a weak Aa. For the majority of this report we will not refer to these finer grained distinctions. This is, first, in the interest of simplicity. Using just the ratings scale showing in our accompanying table, the reader will be required to track six different categories of ratings. Multiplying the number of categories by three might make this analysis much more difficult to follow. Second, we do not have access to reliable historical data on how big a difference these finer distinctions would make on the interest rate the City could obtain for its bonds. We have data back to 1970 for the differences between the tiers shown in our table. Therefore, most the analysis will take place at the level of these six tiers. Occasionally, though, we will refer to the finer distinctions (e.g., Aa1 vs. Aa2 vs. Aa3) to discuss how the City's credit rating could change in response to different conditions.

If the City's debt were to be downgraded to an "A" we would expect the City to have to pay a higher interest rate on future debt. How much more would depend on the interest rate environment at the time. Historically, the difference between the interest rate of Aa and A has ranged from 1.05 to 0.08 percentages points, with an average of 0.26 percentage points. If, for example, a \$100 million 30-year bond sold at 2.26% interest rather than 2.00% interest, this would translate to \$5 million more in total interest cost over the life of the bond.

Moody's Rating Scale						
The best->	Aaa					
	Aa					
	А					
	Ваа					
	Ва					
The worst->	B or below					

To evaluate the affordability of the City of Berkeley's borrowing plan including its Vision 2050 debt issuance plan we can do the following:

- 1. Update the key financial indicators used within the Moody's rating system to reflect what the indicators would look like with the additional debt over the 30-year analysis period covered by our Risk Model.
- 2. Use computer simulation to vary key variables that impact the financial indicators over the 30year analysis period. We'll describe what these variables are and the assumptions our analysis makes in the next section.

Section 3 – Key Financial Indicators and Assumptions

The purpose of this section is to summarize the key financial indicators used to help frame bond ratings and to describe key assumptions we have made with respect to future values of the important variables that go into the analysis. Our analysis considers the next 30 years, so we had to make assumptions about how key variables would behave. Before we delve into these topics, we'd like to bring five important points to the attention of the reader:

- The amount of debt the City takes on is not the only, or even primary, factor that determines bond ratings. Bond ratings take into account a number of factors besides debt. Therefore, our analysis include other factors that impact bond ratings, such as pensions, fund balance and tax base, along with debt.
- 2. Bond ratings are intended, primarily, to help investors decide how risky it is to invest in a municipality's debt. Though many of the factors bond ratings take into account are reflective of

the general financial health of a municipality, the ratings are not a perfect measure of financial health. This is because ratings are intended to judge the ability of the City to pay back its bondholders and nothing more. This is a limited perspective on financial health.⁴

- 3. Bond ratings method are not a purely mechanical exercise where a given value for the financial indicators leads to a perfectly predictable bond rating. For example, Moody's rating method includes "notching factors", which are essentially the wiggle room to adjust a municipality's rating up or down, based on local circumstances and the judgment of bond rating analysts. Nevertheless, given that our approximation of the financial indicators that Moody's uses did produce the City's current rating in our Risk Model, we can assume that the financial indicators will produce useful insights into what the City's rating might be under different circumstances.
- 4. Our analysis is based largely on the future looking a lot like the past in many important respects. For example, we will see that the size of the City's tax base is regarded as a big strength by the Moody's evaluation method. We will assume it will continue to be. Of course, it is plausible that that a large natural disaster, like an earthquake, could severely damage property stock in Berkeley to the point where the tax base is seriously impaired and is no longer the strength it once was. These kinds of extreme scenarios (e.g., natural catastrophes) are not within the scope of our analysis. This is not to say such scenarios are not important. In fact, GFOA analyzes the impact of catastrophic scenarios on municipal financial health on a regular basis. However, given the scope for this project we focused on the key financial indicators of the City's financial health that are described in the following pages and not on catastrophe events. The Risk Model is not intended as a perfect representation of reality. It has been said "all models are wrong, but some are useful". We would suggest that focusing on the trajectory of key financial indicators given the decisions that City makes is a useful perspective on the affordability of its debt plan.
- 5. Readers who are not interested in the details of the Moody's methods and the assumptions we made about the future of the City's finances are invited to skip the rest of this section and go directly to the next section for our findings and recommendations.

The rest of this section will delve into key financial indicators that are salient to bond ratings and which underlies how we are defining "debt affordability" for this study.

The key financial indicators Moody's considers are described by what Moody's calls its "scorecard". Moody's has four broad factors for its bond rating scorecard and a number of sub-factors, which are shown in Exhibit 3.1.⁵ We will summarize each immediately following. With respect to the overview provided by Exhibit 3.1, the reader should note the factor weightings. We see that measures of the City's debt constitute only 10% of the total scorecard. Thus, the City's plan to issue more debt, by itself, can only have a marginal impact on the score. The City's actions with respect to its financial position, in whole, will be what really matters for debt affordability.

⁴ A comprehensive approach can be found in GFOA's Financial Foundations for Thriving Communities.

⁵ Our primary source on Moody's methods is "US Local Government General Obligation Debt" dated January 26, 2021, published by Moody's Investors Service.

Broad Scorecard Factors	Factor Weighting	Sub-factors	Sub-factor Weighting
Economy/Tax Base	30%	Tax Base Size (full value)	10%
		Full Value Per Capita	10%
		Wealth (median family income)	10%
Finances	30%	Fund Balance (% of revenues)	10%
		Fund Balance Trend (5-year change)	5%
		Cash Balance (% of revenues)	10%
		Cash Balance Trend (5-year change)	5%
Management	20%	Institutional Framework	10%
		Operating History	10%
Debt/Pensions	20%	Debt to Full Value	5%
		Debt to Revenue	5%
		Moody's-adjusted Net Pension Liability (3-year average) to Full Value	5%
		Moody's-adjusted Net Pension Liability (3-year average) to Revenue	5%

Exhibit 3.1 – Moody's Scorecard Factors and Weights (for Local Governments)

Source: Moody's Investor Service

Economy / Tax Base

The tax base ultimately determines if a city can pay back its debt. There are three sub-factors considered:

Tax-base size: The size of the property tax base is where a municipality draws its revenue from. Currently, full value of the property in the City's tax base is almost double what is necessary to receive the highest possible score on Moody's scorecard. We did not find a reason to think that a radical decline in the value of property in the tax base was a probable risk. Of course, events like the 2008 recession and bursting of the housing bubble can cause a temporary decline. These kinds of variations are captured in the Risk Model. The Risk Model assumes that tax base will grow (and occasionally shrink) at rate that is broadly consistent with historical patterns, but the Risk Model does not assume a constant rate of growth. For example, the Risk Model simulates market pullbacks like the Great Recession (and worse). However, we did not find a reason to think that a dramatic, long-term decline in the City's property values was a high-probability risk. The Risk Model does provide the user with the ability to easily change growth rate assumptions in order to see the effect of more optimistic or pessimistic outlooks.

Full-value per capita: This indicator adds in population size to the size of the tax base. The per resident property wealth shows the availability of tax-generating resources relative to the users of public services. This measure is almost 1/3 above what is necessary to receive the highest score on Moody's scorecard. We did not find reason to believe that the City's population would outpace the growth in property values to the point where it would risk the City falling below the Moody's threshold for the best score. In fact, a long-term forecast sourced from Association of Bay Area Governments (ABAG) shows the City's population forecasted to grow just over 1% per year over the next 30 years. This growth does not seem to be so great that it puts a strain on City finances and, thus, pose a risk to the City's bond ratings.

Median Family Income: A community with high-income taxpayers may have greater ability to cover the cost of debt. The City is almost exactly in the middle of the two threshold values that bound the second highest score on Moody's scale. Presumably, the large number of college students in Berkeley exert downward pressure on this measure. That said, we did not uncover a high probability risk that the City would fall out of the second-highest category over the next 30 years.

Finances

This factor considers a local government's cushion against the unexpected, the City's ability to meet existing financial obligations, and its flexibility to adjust to new ones. There are four sub-factors considered:

Fund Balance: Fund balance describes the net financial resources available to a municipality in the short term. It is essentially the "rainy day fund" or "self-insurance" to react to unplanned, unavoidable costs (like natural disasters). More fund balance would presumably reduce the risk of a local government failing to repay debt because of a natural disaster or other catastrophe. For the City, this measure is currently almost 2/3 above what is necessary to receive the highest score on Moody's scorecard (Aaa). That said, fund balance is not nearly as stable a quantity as the economic forces we reviewed above. For example, in the years 2007 to 2013 the City's annually available reserves were less than half of what they've been in the last few years. In fact, the City would have been in the Aa, rather than Aaa, equivalent tier for six of the last 15 years (though not too far below the Aaa tier, at least). This means that we shouldn't take for granted that the City will continue to maintain reserves high enough to receive Moody's highest scores for the entire 30-year analysis period. The Risk Model assumes the City has a chance of falling out of the Aaa equivalent tier for fund balance. That chance is determined by the City's historical experience. Over the last 15 years the City was below the Aaa threshold six times. So, the Risk Model assumes a six in 15 chance (or two in five chance) per year that the City falls below the Aaa tier.

Five-Year Dollar Change in Fund Balance as % of Revenues: The reason for this measure is much the same as stated above, except this takes longer-term perspective on fund balance. Fund balance can change fairly rapidly, year to year, compared to some of the other indicators in the Moody's scorecard. So, this measure checks to see if fund balance is growing or shrinking and by how much. Currently, the City is just above the threshold required for the highest score. However, this is an example of a measure that is highly relevant to the interest of bondholders, but not as well aligned with the interests of the people who live in Berkeley. From the perspective of bondholders, it would not be a bad thing if the City continued to build its fund balance indefinitely. That continues to reduce the risk of a default. However, from the citizens' perspective there is a clear upper limit on the amount of fund balance a local government should hold. At some point the opportunity cost (in terms of higher taxes or foregone services) is not worth the benefit the public receives from the City having a larger fund balance. Thus, given that the City already, by Moody's own standards, has a large fund balance, it is questionable whether the City would continue to grow the fund balance in the future at the same rate it has in the past. Thus, it seems unlikely the City would continue to achieve the highest score under the Moody's rating system. However, that said, Moody's documentation does imply that local governments with a strong fund balance might be given consideration for maintaining that fund balance rather than continuing to grow it - Moody's might adjust ratings upwards to reward maintaining stability of a high level of fund balance. This means that the City may not enjoy the top-rated scores it had gotten in the past on this measure, but if it maintains a high level of fund balance, it might only drop to the second highest score. The Risk Model gives the user the option to choose the growth rate, from maintaining a rate of growth equivalent to Aaa to remaining flat (equivalent to an A rating). For the purposes of this report, we chose to make this indicator equivalent to an Aa rating. The rationale is that the City probably can't keep historic levels of growth indefinitely, but the high amount of fund balance the City usually carries would, hopefully, be enough to avoid falling down to an A rating.

Cash Balance: Cash is a similar measure to fund balance – but focuses on "money in the bank", whereas fund balance can include some non-liquid resources. For the City, this measure is currently almost three times above what is necessary to receive the highest score on Moody's scorecard. At the City, cash balances and fund balance levels tend to mirror each other. So, just as the City did not have nearly the same level of fund balance in the past as it does today, it did not have the same level of cash either. Thus, like fund balance, this means that we shouldn't take for granted that the City will continue to maintain cash high enough to receive Moody's highest scores for the entire 30-year analysis period. That said, given that cash appears to be so far above what Moody's is looking for that it would take much more extraordinary circumstances for the City's cash to fall below Aaa equivalence. The Risk Model assumes that the City has a 2 in 15 chance of falling to the Aa tier, each year. This chance is smaller than fund balances falling to the Aa tier. The rationale is the City's cash amounts are very high above the Aaa threshold, so would have a long way to fall to reach Aa territory.

Five-Year Dollar Change in Cash Balance as % of Revenues: The rationale and issues related to this measure are much the same as discussed above. Cash is a more liquid resource for dealing with unplanned, unavoidable expenditures and this measure shows the rate and direction of growth. The City is currently well above the amount required for Moody's highest score, but, again, the same rate of growth probably cannot keep up indefinitely. Like fund balance, though, it seems possible that Moody's might not penalize the City for mere stability in its amounts of cash on hand, if the amounts on hand were kept high. The Risk Model uses identical assumptions for this measure as for the fund balance trend, described above.

Management

The legal structure of a local government and management under which it operates influence the government's ability to maintain a balanced budget, fund services, and continue to derive resources from the local economy. There are two measures in this category.

Institutional Framework: This factor measures the municipality's legal ability to match revenues with expenditures based on its constitutionally and legislatively conferred powers and responsibilities. For example, a local government with many mandated responsibilities, but with little ability to raise revenues would score poorly on this measure. Our examination of the City's prior Moody's bond ratings suggest that the City, for this measure, was rated consistently with is overall rating: Aa. In other words, the second best possible score. We found no high probability risk that the City's legal powers and responsibilities would change dramatically in the coming years, so we assume the City's score on this measure will remain constant throughout the analysis period.

Operating History: Operating history is essentially the extent to which the City runs annual surpluses or deficits. The City's current measure is well above what is required for Moody's highest score. However, because surpluses and deficits are determined annually, we shouldn't assume stability in this measure over a long-term period. We looked at the last 15 years of the City's history to see the size of surpluses (there were no deficits) and used those to simulate what surpluses will be in the future. This results in a more conservative assumption than simply continuing the most recent trends indefinitely into the future.

Debt / Pensions

Debt and pension burdens are measures of the financial leverage of a community. The more leveraged a tax base is, the more difficult it is to service existing debt and to afford additional debt, and the greater the likelihood there will be difficulties funding debt service. There are four measures in this category.

We gave this category the most analytical attention for a number of reasons. First, debt was the primary focus of the City in commissioning this study. The amount of debt the City is considering issuing will have a direct impact on some of the measures in this category. Second, as we will see, the City's current performance on debt indicators is already weak compared to the other indicators we have reviewed. Third, this section includes pensions, which, as we will see, are the weak spot in the City's performance on the Moody's scorecard.

We will first briefly overview the four measures in this category and then go into details on the assumptions made for future values of these indicators.

Debt to Full Value: This evaluates net direct debt relative to full value of the property in the City's tax base. This metric tells us how onerous future debt service payments could be to the tax base. Currently, the City is in the second best category for scoring on this measure.

Debt to Revenues: This compares debt to the City's regular revenue stream. Moody's does not subtract from the calculation any debt whose principal and interest is paid by taxes, even if those costs are external to the General Fund. Under this definition, the City gets a score on the Moody's scorecard equivalent to an "A" rating.

Three-year Average of Moody's-Adjusted Net Pension Liability to Full Value. This measures the magnitude of a local government's pension obligations relative to its tax base.⁶ Similar to the debt burden evaluation, the tax base serves as a proxy for future revenue-generating capacity to amortize accrued pension obligations. The City's score here is equivalent to a "Baa" bond rating.

Three-year Average of Moody's-Adjusted Net Pension Liability to Operating Revenues. This metric seeks to measure pension obligations relative to the size of the local government's budget. The metric attempts to reflect that amortization of accrued net pension obligations could divert revenues out of future budgets and lead to funding shortfalls. The City's score here is equivalent to a "Ba" bond rating (the second worst rating).

⁶ Note that Moody's adjusts the standard net pension liability measure found in government financial reports to include less favorable assumptions on the discount rate for pension investments. The details behind these calculations are available in the Risk Model supplied to the City by GFOA.

Assumptions for Future Indebtedness:

- The Risk Model includes all repayment schedules for the City's existing debt and assumes debt will be repaid in the times and amounts currently scheduled.
- The Risk Model includes three categories of "new" debt. The detailed assumptions behind the new debt are described in more detail later, but the general categories of new debt are:
 - Debt that the voters have previously authorized, but which the City has not issued. This is in the amount of \$117 million in principal.
 - Debt issued to support Vision 2050 or other programs. The user defines the amount of principal in the Risk Model. The Risk Model assumes that the number entered by the user will be approved by the voters.
 - Debt issued in the far future. Given we are taking a long-term (30 years) perspective, we should not assume that future City Councils will not issue any more debt. The amounts and timings of these simulate future debt issues are described as part of the following bullets.
- For all new debt, the user can choose the length of the repayment schedule. For the purposes of this report, we assumed 30 years. This is consistent with the City's past practices and current plans. We assume level repayment schedules (i.e., no front or back loading of repayment schedules). We assume no debt refunding, refinancing, etc.
- For all new debt, we simulate the interest rate, where historical rates are used as a model. Here are some key points:
 - We use forecasts of the yield on ten-year US Treasuries for the next two years to simulate the interest rate environment for the next two years. We do this so that the Risk Model does not generate short-term results that are divergent from short-term expectations.
 - After two years, the Risk Model randomly generates future interest rates, where the rate of change in the rates is entirely consistent with the rate of change in the interest rates for Aaa-rated GO bonds and US Treasuries since 1977. We used the historical rate of change to simulate downward, upward, and stable trajectories for long-term interest rates.
 - The Risk Model assumes bond interest rates will not go below zero. The user has the option to adjust this rate floor.
 - The Risk Model includes the City's informal policy that the City will not borrow if rates are above 5%. If rates are simulated to go above 5% in any year any simulated, then borrowing is deferred until rates go back below 5%.
 - For the purpose of this report, the Risk Model assumes that rates are just as likely to go up in the future as they are to go down, with the exception of the first two years. As discussed above, the next first years are determined by the 10-year US Treasury forecasts produced by other organizations. For the years after that, the user is able to adjust how likely rates are to go up or down to explore assumptions other than what we assumed for this report. So, if the user wanted the Risk Model to simulate an interest environment where it is twice as likely rates would go up, then that assumption could be entered. In no case will the rates rise at a greater rate of change than has been observed historically.

- The Risk Model assumes that the City will issue new debt that has been previously authorized by voters, but which have not yet been issued. This amounts to \$117 million in additional principal that is added to the City's debt burden over the next five years. The debt is issued according to a user-defined schedule.
- For the debt to support more borrowing, including the City of Berkeley Vision 2050, in the Risk Model, the user can choose the amount of debt the City will issue. The Risk Model allows the user to choose between the options below. The options are completely user definable so the City can add, change, or delete options as it likes:
 - An option for \$300 million in debt, which represents the lower end of what the City Council has discussed. Note that the City Council has discussed supplementing this amount of debt with a parcel tax. The parcel tax would not impact the City government's performance on the key indicators in the Moody's scorecard other than requiring the City issue less debt. Hence, the parcel tax is not included in the Risk Model.
 - An option for \$600 million in debt, which represents the upper end of what the City Council has discussed.
 - An option for \$900 million in debt. This is included just for demonstration purposes, so the user can see what a larger amount of debt would do to the model results.
- Debt issued to support more borrowing for the 2050 Vision Plan are assumed to be issued in increments evenly throughout the 30-year analysis period. The user can change this assumption and make the debt issued on any schedule they would like.
- We should not assume that the debt issued to support the City of Berkeley Vision 2050 will be the last debt the City issues for 30 years. Since 2000, the City has tried to gain voters' approval to issue new debt in seven of ten election years. Thus, we must assume that future City Councils will have plans to issue debt to support future projects. The model simulates this under the following assumptions:
 - The City will not try to issue new debt again until 2028. This assumption can be easily changed by the user.
 - For any election year after 2028, there is a 70% chance that the City will try to gain approval to issue new debt. This is based on the fact the City has historically tried in 70% of election years, though this assumption can be adjusted by users.
 - The amount of debt the City attempts to issue in any given election year varies between \$13 million and \$150 million. This is based on the inflation adjusted amounts the City has tried to issue in the past. The Risk Model adjusts this amount upwards in future years to account for the effects of inflation.
 - The public approves proposed new issues at the same rate it has in the past, including partial approvals.

Assumptions for Future Pension Liabilities

For pension liabilities, we developed a single alternative pension assumption, based on the work of the City's CPA firm. This assumption assumes a negative 1 percentage point adjustment to the discount rate applied to pension investments. So, if the baseline, status quo assumption is 7.15%, then the alternative would be 6.15%. The user can activate or deactivate the alternative assumption on the Risk Model

dashboard. If activated, the alternative assumption is applied across all of the thousands of scenarios the risk model produces. If is not activated, it is not applied to any of the scenarios.

The Risk Model also includes an assumption for annual increase in pension liability and the current annual rate of 3.96%. GFOA would like to acknowledge the assistance of Dan Matusiewicz, Senior Finance Consultant, at GovInvest for providing assistance on formulating this assumption, which is based on a 6.8% discount rate and wage growth of 2.5%.

Section 4 – Results of the Analysis and Recommendations

In this section, we will address the finding from our analysis, including recommendations to help the City retain its credit rating.

Let's Put Debt in Context of the Financial Indicators Used to Estimate Debt Affordability

The City's level of debt only impacts the financial indicators that comprise a total of 10% of the Moody's scorecard. Put another way, 90% of the scorecard result is determined by factors other than the City's debt! That means that long-term affordability of the City's debt will be influenced by things like how the City manages its tax base, fund balance, its pensions, and its budget. Exhibit 3.1 provided details on the relative importance of the different factors in the Moody's scorecard. To recap some of the more notable items:

- Pensions are equal to 10% of the scorecard result, or the same as debt.
- Fund balance and cash are equal to 30% or are three times the importance of debt.
- A balanced budget is equal to 10% of the scorecard result.
- Economic factors, like full value and median family income, are equal to 30% of the scorecard result.

According to our re-creation of the Moody's scoring method, today, the City is just short of a score that would be consistent with an Aaa rating. The City's pension liabilities are the main culprit for keeping the City from that score. This conclusion seems consistent with what bond analysts have conveyed to the City: that the City would have an Aaa rating if not for its pension situation. This means that the City has some "distance to fall" in order to get down to an A rating, at least according to the quantified scoring system and the assumptions we described in this report.

All this means that the City's decision to issue debt must be done in the context of the other factors that impact affordability when trying to determine the chance that additional debt will reduce the City's bond rating.

So, to review, the City' strengths are:

- The City's economic base is firmly in Aaa territory and there does not seem to be a plausible risk of it falling out of that tier. The economic base accounts for almost 1/3 of the rating.
- The City's fund balance and cash are firmly in Aaa territory as well. Even though these measures are, by nature, more volatile than the measures of the economic base there seems to be low risk that they would fall completely out of Aaa territory much less all the way down to an A-rating territory (assuming the City maintains a strong reserve policy, as further described in our recommendations). Fund balance and cash measures also constitute almost one-third of the rating.
- The City has also consistently maintained a balanced budget.

And, the City's weaknesses are:

- The City's pensions are in Baa territory currently. Some observers believe there is a case for a lower discount rate to estimate the City's pension liability. A lower discount rate would make the liability to go up substantially. The City's CPA firm produced the calculation for a 1 percentage point reduction and we included it in the Risk Model as an option for the user to activate, if they wish. If this scenario came to fruition, pensions would become an even greater drag on the City. In fact, the Risk Model shows a good chance that pensions reach B territory (the worst rating) well before the end of the 30-year analysis period. Finally, it is worth noting that the Risk Model shows that one of the pension measures in the scorecard (pension liabilities compared to revenues) is at risk of slipping down to a score equivalent to the next lower rating tier (Ba) within in the next five years. As we will discuss more later, a continued downward trajectory on pensions could influence bond ratings analysts to give the City a lower rating.
- Though the City's current indebtedness is not nearly the problem that pensions are, it is not helping the City's bond rating either. Currently, debt measures sit between Aa and A territory.

More debt reduces the City's score on the indicators. We can illustrate with the table below. The table shows the City's scores under different simulations, starting with the City's current score and ending with the City's simulated score at the end of 30 years. The simulation does not produce a single score for the end of 30 years, but rather produces a range of possible scores. For this reason, we show the average, optimistic, and pessimistic outcomes.⁷ The table uses assumptions identical to that described earlier in this report and assumes \$600 million of new debt in support of the City's programs, including Vision 2050, plus debt issued by future City Councils, as described earlier. We can see that the score at the end of the 30 years is worse than the City's current score under all three perspectives in the table (average, optimistic, pessimistic). The good news is that when we consider just debt, at least the scores do remain broadly consistent with an Aa rating. But, what about if we consider more than just debt? Other factors do enter into the final bond rating of course.

	Score for Each Rating Min Max		City's Current	Average Score at end of 30	Optimistic Score at end of	Pessimistic Score at end of
Rating			Min Max		Score	years
Aaa	0.05	1.5				
Aa	1.5	2.5	1.65	2.14	2.00	2.30
А	2.5	3.5				
Ваа	3.5	4.5				
Ва	4.5	5.5				
B or below	5.5	6.5				

Exhibit 4.1 – Simulated Results on Moody's Scorecard under the Assumptions Described Earlier in the Report

⁷ Optimistic and pessimistic are defined as the points at which 5% of the outcomes produced by the model are above or below the point indicated on the table.

To examine the other considerations that go into a rating, Exhibit 4.2 changes the assumptions in the Risk Model to be less favorable for the City, including: a lower discount rate on pensions (1 percentage point) and performance equivalent to an Aa rating for fund balances, cash balances, and operating history (which would be less favorable than the City's recent history would suggest). We can see that the City's scores now deteriorate enough that the pessimistic outcome places the City in the "A" rating equivalent scoring tier. What the table does not show is how the scores change for periods less than 30 years. The Risk Model tells us that the risk of a downgrade is present in the near-term future, not just the long-term future. This is because the City is close enough to the next lower tier of scoring for its debt and pension measures that it is plausible that the City will reach these lower tiers in five to ten years. We'll discuss this more detail in the next section. Over the long-term, the City's strong property tax base (and growth in that base) can balance out some of the neare-term challenges (assuming the challenges don't also get worse).

	Score for E	ach Rating	City's Current	Average Score at end of 30	Optimistic Score at end of	Pessimistic Score at end of
Rating	Min Max		Score	years	30 years	30 years
Aaa	0.05	1.5				
Aa	1.5	2.5	1.65	2.39	2.30	
А	2.5	3.5				2.50
Ваа	3.5	4.5				
Ва	4.5	5.5				
B or below	5.5	6.5				

Exhibit 4.2 – Simulated Results on Moody's Scorecard under Less Favorable Assumptions

The reader will notice that even on this second table, the scores are certainly not disastrous, by any means: the average score is still within the Aa equivalent tier. That said, we must remember that the final bond rating a municipality receives is not a purely mechanical exercise, where the key financial indicators dictate the bond rating. According to Moody's: "The scorecard is not a calculator. Its purpose is not to determine the final rating, but rather to provide a standard platform from which to begin viewing and comparing local government credits. It therefore acts as a starting point for a more thorough and individualistic analysis." Put another way, the rest of the rating is subject to a human element: the rating analyst. In a real-life scenario characterized by unfavorable performance across the indicators that Moody's looks at we can't discount the possibility that the analyst might decide to "put a thumb on the scale" and raise the chance of a downgrade. For example, perhaps a significant amount of new debt along with further deterioration in the City's pension situation dampens the rating analyst's enthusiasm for the City of Berkeley's debt even more than the Moody's scorecard suggests. Finally, it could be possible that rating agencies could change the weightings of the indicators they consider. GFOA has observed that the measures favored by rating agencies and the relative weight placed on them has evolved over time. It seems unlikely that debt and pensions would come to occupy a less important place in rating considerations given that they currently constitute a relatively small consideration compared to fund balance / cash and tax base. Given that pensions and debt are biggest risk to future debt affordability, we'll examine this risk more in the next subsection.

Finally, the model can address different interest rate environments and property markets. Some observers believe that sustained higher interest rates may result from efforts to combat inflation. This would result in economic stagnation and impact on the housing market. In fact, the Federal Reserve Bank of Dallas recently stated that the property market is showing "signs of a brewing U.S. housing bubble". The implication is that bubbles pop, with the types of consequences we saw in the 2008. To explore these concerns further, we adjusted the model assumptions to give more weight to a rising interest rate environment and to reduce, by half, the chances of growth in the City's revenue and property values. Note that the baseline assumptions in the Risk Model **did not** assume uninterrupted growth in property values, but did assume a good chance of a long-term upward trajectory. These new assumptions result in a good chance of long-term stagnation. Under these assumptions, unsurprisingly, the City's is at significantly greater risk of slipping below an Aa equivalent score. Interestingly, the City's informal policy of not borrowing at rates above 5% makes a noticeable difference in the high interest rate environment: the City stops borrowing at a certain point and pays back existing debt, which helps its score. The take-away is that unfavorable turns in the economic environment will have a noticeable impact on the financial indicators and increase the risk of a ratings downgrade.

Pension, Debt and the Risk Posed to the City's Bond Rating

Though pension and debt do not dominate the Moody's scorecard and are not the most important consideration in bond ratings, they still can influence bond ratings. For example, especially poor performance or notable deterioration from previous performance might capture the attention of the bond ratings analyst. To illustrate, the table below displays results from one of thousands of simulations the Risk Model produced, using the more unfavorable assumptions described in the previous section. We chose to illustrate using the more unfavorable assumptions because it helps make the point we wish to make more clearly. Also, keep in mind this is just one of the thousands of simulations we developed, so it's not intended to show generalizable results (unlike the tables in the last section which summarized results from across the thousands of simulations).

The top set of rows in the table shows the City's current values for the key financial indicators associated with debt and pension in the Moody's scorecard. The next set of rows shows the scores the indicators receive under the Moody's methodology. The scores can range from 1 to 6, where 1 is the best (Aaa equivalent) and 6 is the worst (equivalent to B or below). The final row is the average of all indicators in the Moody's scorecard, which includes indicators not shown in the rows above (e.g., tax base, fund balance, etc.). Remember that the average is weighted towards the indicators Moody's deems most important (see Exhibit 3.1).

We see that the City's current score across all indicators is a 1.65 (bottom left corner), consistent with a strong Aa rating. However, as we move to right and further into the future, we see City's score on debt and pensions deteriorate (the numbers on the 1 through 6 scale get higher). We can also see the average score move upwards. The movement upwards is not as dramatic because debt and pensions only account for 20% of the total score. The measures that account for the other 80% perform well, often in Aaa territory. Nevertheless, we see that although the City's score remains consistent with an Aa rating, it has become consistent with a weak Aa (or Aa3 in Moody's terminology). It should be noted that the cutoff

points used in the table to differentiate strong from weak come directly from Moody's documentation.⁸ With this in mind, it becomes more understandable why an analyst might decide to downgrade the City to an A rating, if they observe the City's scorecard result fall from a strong to a weak Aa. They might conclude that the possibility of continued decline, for example, merits a lower rating.

		Years into the Future									
	Now	3	4	5	6	7	8	9	10	11	12
VALUES FOR INDICATORS											
Net Direct Debt / Full Value	1.3%	2.2%	2.3%	2.2%	3.0%	2.9%	2.7%	3.5%	3.8%	3.8%	3.8%
Net Direct Debt / Operating revenues (x)	0.76	1.29	1.34	1.86	1.78	1.69	2.08	2.28	2.20	2.10	2.01
Adjusted Net Pension Liability (3-Year Average) to Full Value (%)	8.7%	13.7%	13.7%	13.8%	14.0%	14.1%	14.7%	15.2%	16.4%	17.7%	18.8%
Adjusted Net Pension Liability (3-Year Average) to Revenues (x)	5.24	7.73	8.26	8.49	8.72	8.90	8.80	9.17	9.44	9.67	9.93
SCORE FOR DEBT & PENSION INDICATORS (1 THRU 6 SCALE) Net Direct Debt / Full Value	2	3	3	3	3	3	3	3	3	3	3
· · · · ·	-	-	-	-	-	5	-	-	-	-	-
Net Direct Debt / Operating revenues (x)	3	3	3	3	3	3	3	3	3	3	3
Adjusted Net Pension Liability (3-Year Average) to Full Value (%)	4	5	5	5	5	5	5	5	5	5	6
Adjusted Net Pension Liability (3-Year Average) to Revenues (x)	4	5	5	6	6	6	6	6	6	6	6
SCORE FOR TOTAL OF ALL INDICATORS (1 THRU 6 SCALE)	1.65	2.2	2.2	2.25	2.25	2.25	2.25	2.25	2.25	2.25	2.3
	۸	^	^	^	^	^	۸	^	^	^	۸
	Strong	Weak	Weak	Weak	Weak	Weak	Weak	Weak	Weak	Weak	Weak
	Δa	Δa	Δa	Δa	Δa	Δa	Δa	Δa	Δa	Δa	Δa

Exhibit 4.3 – Example Results from a Simulation the Risk Model Produced

Finally, the Risk Model can be used to explore different weightings on financial indicators. For instance, we could give greater weight to pensions and debt and less to cash and fund balances (perhaps because cash and fund balance measures are very similar, so weighting both heavily in the analysis could be seen as "double counting"). This feature of the Risk Model could be used to mimic how a ratings analyst might decide to weigh the indicators differently than Moody's standard documentation suggests. Unsurprisingly, weighting debt and pensions more puts downward pressure on the City's scores.

Develop and Maintain Strong Financial Policies

Financial policies can help the City maintain its good bond rating. An example is the City's General Fund Reserve Policy. GFOA's review of the City's policy finds that it includes all the critical features of a good policy and calls for a reserve equal to Moody's Aaa equivalent threshold. That said, it is important to recall that Moody's looks across all "operating funds", which includes more than the General Fund. <u>Hence, there could be an argument for defining reserve policies for other critical operating funds.</u>

The City also has a debt policy. The policy has many of the features of a good policy, but there may be some opportunities for improvement. Particularly salient to our discussion of bond ratings is debt affordability. The City's debt policy notes that "the City is subject to debt capacity limit for its general obligation bonds: 15% of assessed value." This amount of debt would be equivalent to the second lowest rating, Ba, under Moody's scoring. <u>Hence, there may be a case for defining a more locally appropriate</u> <u>debt affordability policy.</u> For example, even under the most aggressive assumptions of how much debt the City might issue, the Risk Model did not show that there was a high chance that debt issued in support of the Vison 2050 would bring the City's scorecard result below an "A" equivalent score on the measure

⁸ Note that Moody's doesn't use the terms "strong" and "weak", but rather a numeric code. We elected to use the more descriptive terms of "strong" and "weak" in order to make the table more understandable.

comparing debt to property value of the tax base. The A rating is defined as debt equal to between 1.75% and 4% of property value. This might be a good starting point for defining a locally affordable limit. The City could "stress test" affordability by simulating larger issues to see how much pressure is placed on the scorecard result by increasing the amount of debt. It could be that the City's strong tax base and fund balance / cash practices would make it practical to incur debt beyond 4% of property value without putting the score at too much risk, but perhaps 15% is still too much. Of course, we must remind ourselves that bond ratings consider only the interest of the City's creditors. Just because creditors are willing to lend does not mean the City should borrow. More debt also places more of a burden on taxpayers. Taxpayer burden should be analyzed as part of developing a debt affordability policy. We'll discuss this more in one of our other recommendations, later in this report.

Another opportunity for improvement of the City's debt policy might be to define interest rate ceilings for issuing debt. GFOA understands that the City has an informal policy that considers "5%" the interest rate ceiling beyond which the City will not issue debt. Formalizing this policy, or something like it, could help make a positive impression on rating analysts. The GFOA Risk Model can be used to help the City stress test different policy choices because the user can customize the interest rate ceiling the Risk Model uses and adjust assumed behavior of the interest rate environment.

Finally, <u>a structurally balanced budget policy could be helpful</u>. The City has a good history of running budget surpluses. A municipal government is subject to legislative requirements to pass a balanced budget. However, the definition of a balanced budget is just that inflows equal outflows for the year and says nothing about the long-term sustainability of how the budget is balanced. For example, according to the law, an asset could be sold to pay for the compensation of permanent City staff positions. An asset is a one-time revenue while staff compensation is a recurring expenditure, so this strategy would not be advisable even if it is legal. A structurally balanced budget policy commits a local government to adopting a budget that is balanced using sustainable strategies. GFOA is happy to provide the City with templates for such a policy, if the City is interested in pursuing it. This kind of policy would support both a strong score in the "operating history" and, perhaps, the "institutional framework" measures in the Moody's system. For example, Moody's recognizes "unusually strong budget management and planning" as a "notching factor" that could justify a higher score for a municipality than the ratios in the scorecard might suggest. A structurally balanced budget policy could be an illustration strong budget management and planning.

Manage the Risk Posed by Pensions

As we've discussed, pensions are the Achilles' heel of the City's bond rating. The City has been considering strategies to manage its pension risk and has established an irrevocable supplemental (Section 115) pension trust. This could help support a good bond rating. This is supported by conversations the City's Finance Director has had with bond rating agencies: the City's current pension challenges has kept it from achieving an Aaa rating and continued deterioration in pension position could even lead to the City slipping to an A or a lower rating.

Support a Strong Tax Base

If pensions are the City's Achilles heel, then its aegis is its tax base. Not only is the tax base directly responsible for 30% of the City's score on the Moody's scorecard, it directly impacts other measures as well. For example, the Moody's scorecard method compares debt and pensions to the full value of taxable property in the City. Of course, the tax base also determines how much revenue the City can raise, which influences fund balances and the City's ability to balance its budget. Therefore, the City should take active steps to preserve and to enhance its tax base. GFOA has found that there are unrealized opportunities for municipal governments to better reflect the financial interests of municipal government in land use planning. After all, land use planning will have an important influence on how the tax base develops and how the tax base develops will have an important impact on the quality of life in Berkeley (like the City's ability to invest in infrastructure!). The City can learn more about GFOA's findings and recommendations for how to make the connection between land use planning and municipal finances has not be released to the public. It will be available soon].

Develop and Maintain Measures of Tax Burden

General Obligation (GO) debt is paid for by a special tax levy. Therefore, more GO debt does not place a direct pressure on the City's budget. It does, however, place burden on the City's taxpayers. Voters approve the City's ability to authorize debt. In that way, voters are speaking as to whether debt is affordable to them or not. However, voters are unlikely to have a perfect understanding of the long-term implications of debt for their tax burden. In the past, the City has developed measures that show the average tax burden for a City of Berkeley homeowner. It may be wise to develop the ongoing capacity to monitor and project tax burden, especially if the City plans to continue making use of GO bonds and tax measures. The scope of the GFOA Risk Model covers only City government finances, but the Risk Model does provide much of the information that the City would need to examine the tax burden placed on residents and businesses by future debt. For example, it gives the full range of principal and interest that would need to be covered by taxes every year of the 30-year analysis period. It also provides range of the potential size of the tax base.

Be Strategic about Debt Issuance

The City already has \$117 million in previously authorized debt that it plans to issue in the next few years. This is included in the Risk Model and in the information we've presented in this report. What the risk model doesn't capture is the City staff's capacity to manage the debt issuance and, critically, to manage

Page 27 of 30

the projects that the debt is intended to finance. Prioritizing projects to make sure the City doesn't take on more than it can handle will not only make the best use of limited staff capacity it will help limit the total amount of debt the City takes on. The City has old debt that will gradually be paid down in the coming years. There is some opportunity to moderate the increase in the City's total debt burden by timing the issuance of new debt with expiration of old debt. That said, we must recognize that the amounts of new debt being contemplated do significantly exceed the amount by which old debt will decrease in the next number of years. So, a total increase in the City's debt burden would be inevitable under the assumption that there \$117 million would be issued along with some significant additional amount to support other projects including the Vision 2050 project.

Section 5 – Conclusion and Summary

In conclusion, the City's performance on the key financial indicators used in the Moody's scorecard appears to be robust under a variety of circumstances. That said, the final bond rating the City receives is not purely a function of these indicators. Human judgment, applied by bond ratings analysts, determine the final score. Their judgment could be swayed, negatively, by the risks posed by debt and pensions, which we described earlier in this report. We have outlined a number of opportunities for the City to take proactive measures to preserve and protect its bond rating and, thus, its capacity to borrow at favorable interest rates.

To conclude, let's recap the key take-aways from this report.

- The City has important strengths that bolster its ability to borrow, including a strong tax base, fund balances, and a history of balanced budgets. That said, the City's current policy identifies a limit on borrowing equal to 15% of assessed value. Borrowing this much would place the City at the equivalent of a Ba score or the second lowest score for the key financial indicator of debt compared to the value of property in the City. That would, of course, exert strong downward pressure on the City's bond rating. The City should develop a more locally appropriate debt limit, rather than relying on statutory limits (which are set without regard to local context). For example, debt equal to 4% of property value would still provide room for the City to issue more debt (the City is currently at less than 2%), while keeping that measure with the scoring tier equivalent to an A rating. The GFOA Risk Model can be used to "stress test" different policies.
- An unfavorable turn in the economic environment could impact the City's bond rating. The Risk Model can be used to simulate high interest rate environments and stagnant (or even declining) housing markets. Unsurprisingly, these conditions increase the chances that the key financial indicators we analyzed will slip into territory associated with a lower bond rating. This is important because some observers believe that a higher interest rate environment and stagnant or declining property market are real possibilities.
- Growth in the City's tax base supports borrowing and repayment of debt. Hence, the City should consider how it can use the City's land use planning capabilities to support the financial capacity of City government. Land use planning could be used to improve the revenue productivity of the land uses in the City's jurisdiction.
- The City's pension liabilities are a drag on the City and its capacity to borrow. Pensions are clearly the weak spot in the City's bond rating given how the pensions stand today. Some observers believe that the current discount rates assumed for the pensions' investments may be too optimistic. Lower discount rates would increase the size of the liability even further. This emphasizes the need for the City to find ways to manage its pension debt.
- The City can adopt certain financial policies to maintain good management practices. This will help make a positive impression on bond rating analysts. It is important to remember that even though our Risk Models shows the City is likely to perform consistently with an Aa rating in most scenarios: A) in many scenarios the City's position deteriorates from strong Aa to a weak Aa; and B) ratings are ultimately the product of the judgment of the bond ratings analyst. An analyst's

enthusiasm for the City's debt might dampened enough by this deterioration that the analyst decides on a ratings downgrade for the City.

- Though our analysis focused on the direct impact of debt on the finances of City government, the City should also be mindful of the burden on taxpayers. The Risk Model provides much of the information the City would need to estimate burdens on taxpayers under different scenarios.
- The City already has \$117 million in previously authorized debt that it plans it issue in the next few years. Given the City's interest in issuing more debt to support the Vision 2050 and other programs, the City should remain mindful of the City staff's capacity to manage new debt issuance and, critically, to manage the projects that the debt is intended to finance. Prioritizing projects to make sure the City doesn't take on more than it can handle will not only make the best use of limited staff capacity, it will help limit the total amount of debt the City takes on.
- By following a prudent borrowing strategy, managing pensions, and following other recommendations in this report the City should have a good chance of making a positive impression on bond ratings analysts and maintaining its ratings, all while preserving some additional capacity for the City to borrow.

Appendix 1 – Limitations of GFOA's Analysis

This section highlights the most important limitations of our analysis.

Our analysis is not predictive. GFOA does not forecast bond ratings. Rather, our model generates hundreds or even thousands of different scenarios to show how the future could unfold. This helps the City think more broadly about risk so that it can be more prepared for whatever future event does eventually come to pass. Finally, it is important to note that low probability events are still possible events. Hence, even if our model says an event has a low probability, then that does not mean it won't occur.

GFOA is not a risk management consultant. We worked with the City to find out which risks to bond ratings are most salient and then modeled those risks quantitatively to judge the potential impact. It is not our place to determine what the City's attitude towards risk should be or to substitute GFOA's attitude towards risk for the City's. GFOA builds models to help you explore the questions, but ultimately you have to make the decisions.

Our analysis is based on historical records. Historical data is often a good way to model potential future outcomes. However, historical data will not be perfect.

Our analysis is not inclusive of every risk the City could possibly face. We examined the City's past history and worked with City staff to identify the risks that posed the most clear and present danger to the City's bond rating. However, it is possible that the City could experience a shock that no one was expecting or that the City could be impacted by a low probability, but high consequence event.

The calculation of the key indicators is subject to some interpretation. Though Moody's does produce detailed documentation of their methods, there is still some interpretation required. For example, the measure of fund balance is supposed to include all "operating funds". It is ultimately up to the analyst to decide which funds are operating funds and which aren't. It could be that GFOA would have a different interpretation than Moody's. That said, given that our Risk Model did duplicate the City's current score, our interpretation should at least be close.

Good decisions do not always lead to good outcomes. Excel simulation tools can enhances one's perception and understanding of uncertainty and risk.⁹ However, when dealing with uncertainty, even the best decision may not lead to a good outcome, if luck goes against you.¹⁰

⁹ "To survive in an increasingly unpredictable world, we need to train our brains to embrace uncertainty," Emre Soyer, Quartz Magazine, January 9, 2017 <u>https://qz.com/879162/to-survive-in-an-increasingly-unpredictable-world-we-need-to-train-our-brains-to-embrace-uncertainty/</u>.

¹⁰ This is one of the primary lessons in: Annie Duke. *Thinking in Bets: Making Smarter Decisions When You Don't Have All the Facts*. Portfolio. 2019.