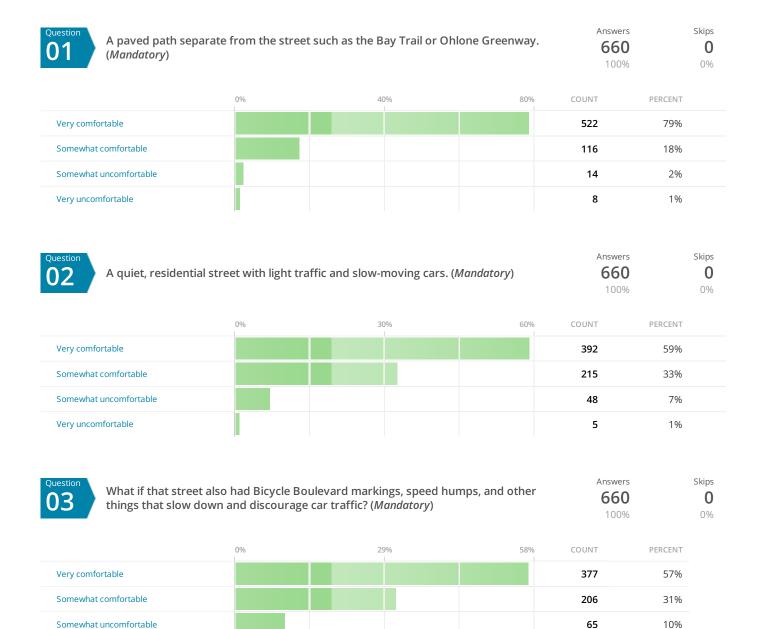


#### APPENDIX G.

Very uncomfortable

# Berkeley Market for Bicycling Survey Results



2%

12

A two-lane neighborhood commercial shopping street with faster, busier traffic, on- street car parking, and no bike lane. (Mandatory)

Answers 660 Skips 0 0%

100%

|                        | 0% | 219 | % | 42% | COUNT | PERCENT |
|------------------------|----|-----|---|-----|-------|---------|
| Very uncomfortable     |    |     |   |     | 271   | 41%     |
| Somewhat uncomfortable |    |     |   |     | 264   | 40%     |
| Somewhat comfortable   |    |     |   |     | 89    | 13%     |
| Very comfortable       |    |     |   |     | 36    | 5%      |

What if bike markings ("Sharrows") were added? (Mandatory)

Answers 660 Skips

100%

0 0%

|                        | 0% | 20% | 40% | COUNT | PERCENT |
|------------------------|----|-----|-----|-------|---------|
| Somewhat uncomfortable |    |     |     | 259   | 39%     |
| Somewhat comfortable   |    |     |     | 232   | 35%     |
| Very comfortable       |    |     |     | 93    | 14%     |
| Very uncomfortable     |    |     |     | 76    | 12%     |

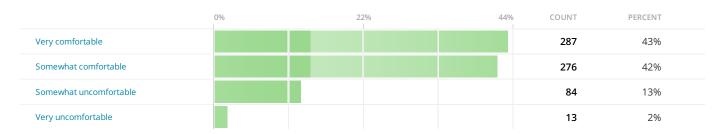


What if a bike lane was added? (Mandatory)

Answers

660 100% Skips 0

0%



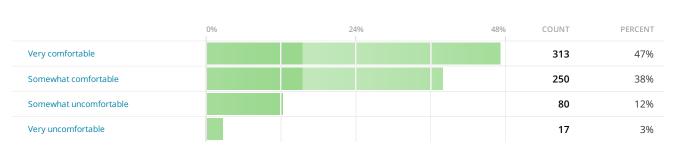


What if a buffered bike lane was added? (Mandatory)

Answers 660 100% Skips 0 0%

|                        | 0% | 34 | .5% | 69% | COUNT | PERCENT |
|------------------------|----|----|-----|-----|-------|---------|
| Very comfortable       |    |    |     |     | 454   | 69%     |
| Somewhat comfortable   |    |    |     |     | 168   | 25%     |
| Somewhat uncomfortable |    |    |     |     | 30    | 5%      |
| Very uncomfortable     |    |    |     |     | 8     | 1%      |

#### Answers What if a wide bike lane separated from traffic by a curb or parked cars was 660 added? (Mandatory) 100% 0% 46% 92% COUNT PERCENT Very comfortable 607 Somewhat comfortable 43 Somewhat uncomfortable 8 Very uncomfortable 2 Allsweis A major street with four lanes, on-street parking, faster, heavier traffic including 660 buses and trucks, and no bike lane. (Mandatory) 100% 0% 29.5% 59% COUNT PERCENT Very uncomfortable 383 Somewhat uncomfortable 181 Somewhat comfortable 71 Very comfortable 25 Answers What if a bike lane was added? (Mandatory) 660 100% 19% 38% COUNT PERCENT Somewhat comfortable 248 Somewhat uncomfortable 228 Very comfortable 127 Very uncomfortable 57



What if a buffered bike lane was added? (Mandatory)

Skips

0

0%

92%

7%

1%

0%

58%

27%

11%

4%

38%

35%

19%

9%

Answers 660

100%

Skips

0

0%

Skips

0

0%

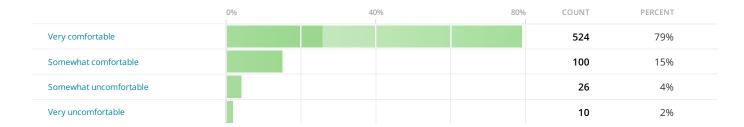
экірь

0

What if a wide bike lane separated from traffic by a curb or parked cars was added? (Mandatory)

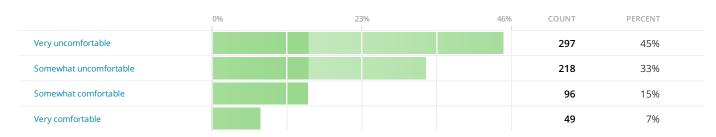
Answers 660 100%

Skips 0 0%



A major street with two lanes in each direction, a center divider, on-street parking, faster, heavier traffic including buses and trucks, and no bike lane. (Mandatory)

Answers 660 100% Skips 0 0%





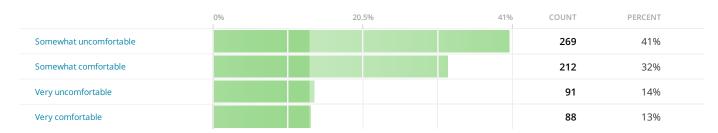
What if a striped bike lane was added? (Mandatory)

Answers 660

100%

Skips 0

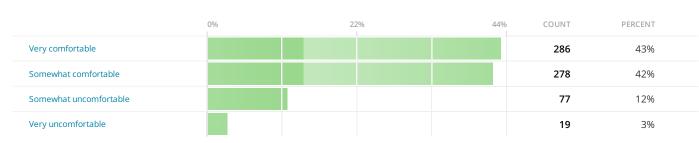
0%





What if a buffered bike lane was added? (Mandatory)

Answers 660 100% Skips 0 0%



Question 16

What if a wide bike lane separated from traffic by a curb or parked cars was added? (*Mandatory*)

Answers **660** 100%

Skips 0 0%

|                        | 0% | 4 | 2% | 84% | COUNT | PERCENT |
|------------------------|----|---|----|-----|-------|---------|
| Very comfortable       |    |   |    |     | 550   | 83%     |
| Somewhat comfortable   |    |   |    |     | 96    | 15%     |
| Somewhat uncomfortable |    |   |    |     | 7     | 1%      |
| Very uncomfortable     |    |   |    |     | 7     | 1%      |



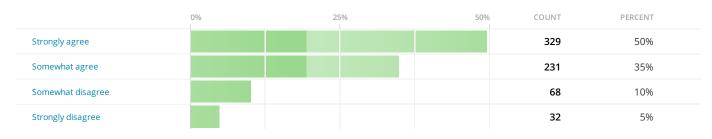
Do you agree or disagree (strongly/somewhat) with the statement, "I would like to travel by bike for my daily commute, errands, and other activities more than I do now." (Mandatory)

Answers 660

Skips 0

100%

0%



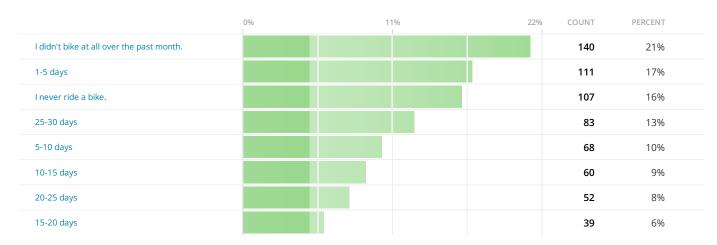
PAGE 4

Question 18

Over the past month about how many days did you bike? (Mandatory)

Answers **660** 100%

Skips 0 0%



Skips

247

Answers

413

| Question Of those days about how many                | Of those days about how many days did you ride a bike to work? (Mandatory) |    |    |     |       |         |
|--|--|----|----|-----|-------|---------|
|  | 0%   | 14 | 1% | 28% | COUNT | PERCENT |
| I didn't ride my bike to work over the past month.   |  |    |    |     | 113   | 27%     |
| Not applicable (I don't work, I work from home, etc) |  |    |    |     | 84    | 20%     |
| 1-5  |  |    |    |     | 54    | 13%     |
| 20-25  |  |    |    |     | 41    | 10%     |
| 25-30  |  |    |    |     | 31    | 8%      |
| 5-10   |  |    |    |     | 30    | 7%      |
| 10-15  |  |    |    |     | 30    | 7%      |
| 15-20  |  |    |    |     | 30    | 7%      |

|   | ,, | `   | ,   | 63%     | 37%     |
|---|----|-----|-----|---------|---------|
|   | 0% | 27% | 549 | 6 COUNT | PERCENT |
| Not applicable (I'm not a student, I'm taking a break from school, etc) |    |     |     | 220     | 53%     |
| I didn't ride my bike to school over the past month.                    |    |     |     | 79      | 19%     |
| 1-5   |    |     |     | 29      | 7%      |
| 10-15   |    |     |     | 22      | 5%      |
| 20-25   |    |     |     | 19      | 5%      |
| 25-30   |    |     |     | 19      | 5%      |
| 5-10  |    |     |     | 18      | 4%      |
| 15-20   |    |     |     | 7       | 2%      |

Of those days about how many days did you ride a bike to school? (Mandatory)

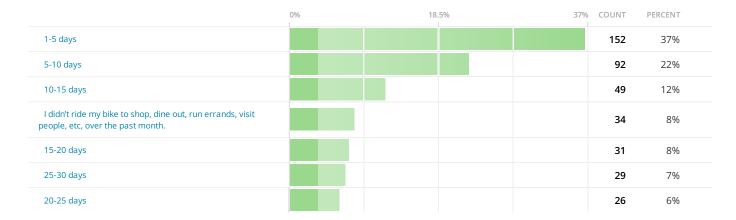
Of those days over the past month about how many days did you ride a bike to shop, dine out, run errands, visit people, go to a movie, or similar activities? (Mandatory)

Answers 413

Skips 247

63%

37%



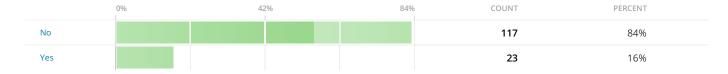


Do you bike for commuting or other transportation (to visit friends, run errands, dine out, etc.) at least once in a typical week? (Mandatory)

Answers 140 21%

Skips 520

79%



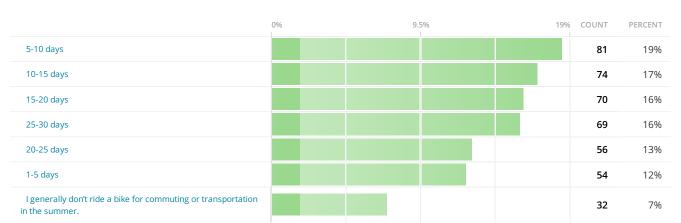


In a typical summer month from May through October, how many days do you ride a bicycle for commuting or other transportation (to visit friends, run errands, dine out, etc.)? (Mandatory)

Answers 436

66%

Skips 224 34%

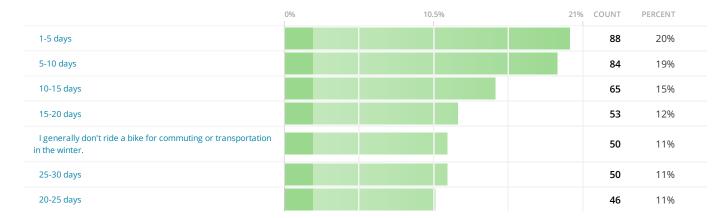


In a typical winter month from November through April, how many days do you ride a bicycle for commuting or other transportation? (*Mandatory*)

Answers **436** 66%

Skips **224** 34%

%

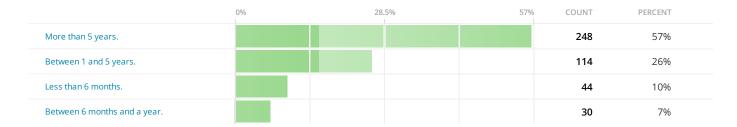


Question 26

About how long have you been bicycling for commuting or other transportation? (*Mandatory*)

Answers **436** 66%

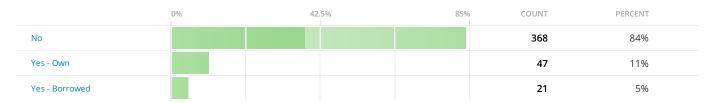
Skips **224** 34%



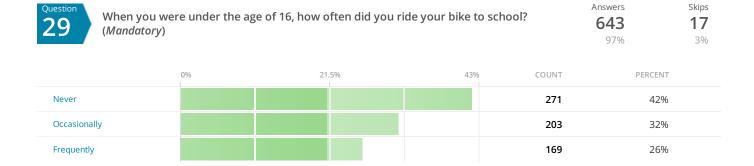


Do you ever use a cargo bike? (Mandatory)

436 66% Skips **224** 34%







|                                    | <i>,</i> | , |     |     | 97%   |         | 3% |
|------------------------------------|----------|---|-----|-----|-------|---------|----|
|                                    | 0%       |   | 27% | 54% | COUNT | PERCENT |    |
| None of the above                  |          |   |     |     | 405   | 54%     |    |
| Bike to Work Day                   |          |   |     |     | 155   | 21%     |    |
| Berkeley Sunday Streets            |          |   |     |     | 109   | 14%     |    |
| Free bike map give-aways           |          |   |     |     | 52    | 7%      |    |
| Bicycle rodeos or safety trainings |          |   |     |     | 20    | 3%      |    |
| Other Option                       |          |   |     |     | 14    | 2%      |    |

What city-sponsored bike events or services have you participated in or used, at

anytime in the past? (Mandatory)

Answers

643

Skips

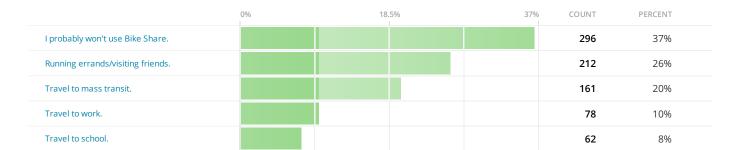
17

### Bay Area Bike Share is coming to Berkeley in 2016. What would you use Bike Share for? (Select all that apply)

Answers 637

97%

Skips **23** 3%





#### I like riding a bike. (Mandatory)

Answers **643** 97%

17 3%

0% 35% 70% COUNT PERCENT Strongly agree 70% 448 Somewhat agree 168 26% 2% Somewhat disagree 16 Strongly disagree 11 2%

25.5%



Strongly agree

Somewhat agree
Somewhat disagree

Strongly disagree

#### Biking can sometimes be easier for me than driving. (Mandatory)

0%

Answers **643** 97%

36

51%

Skips **17** 3%

COUNT PERCENT

325 51%

202 31%

80 12%

## Question 34

Riding a bike for daily travel from home would be easy for me. (Mandatory)

Answers **643** 

Skips **17** 3%

97%

19.5% 39% COUNT PERCENT 0% Strongly agree 247 38% Somewhat agree 225 35% Somewhat disagree 107 17% Strongly disagree 64 10%

21.5%



Somewhat agree

Strongly agree

Somewhat disagree
Strongly disagree

Traveling by car is safer overall than riding a bike. (Mandatory)

0%

Answers **643** 97%

43%

Skips **17** 3%

′%

271 42% 200 31% 127 20%

7%



There is so much traffic along the street I live on that it would make it difficult or unpleasant to bike. (*Mandatory*)

Answers **643** 97%

45

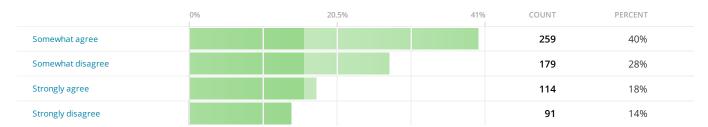
Skips **17** 3%

|                   | 0% | 16 | 5.5% | 33% | COUNT | PERCENT |  |
|-------------------|----|----|------|-----|-------|---------|--|
| Somewhat disagree |    |    |      |     | 210   | 33%     |  |
| Somewhat agree    |    |    |      |     | 168   | 26%     |  |
| Strongly disagree |    |    |      |     | 164   | 26%     |  |
| Strongly agree    |    |    |      |     | 101   | 16%     |  |

There is so much traffic along nearby streets that it would make it difficult or unpleasant to bike. (Mandatory)

Answers 643 Skips 17 3%

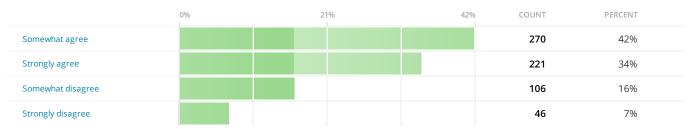
97%



There are bike lanes that are easy to get to in my neighborhood. (Mandatory)

Answers 643 97% Skips 17

3%

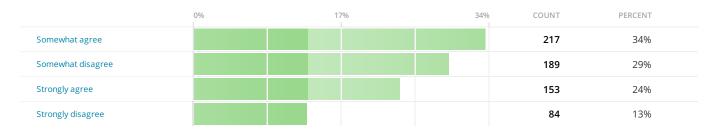


There are off-street bike trails or paved paths in or near my neighborhood that are easy to get to. (Mandatory)

Answers 643 Skips

97%

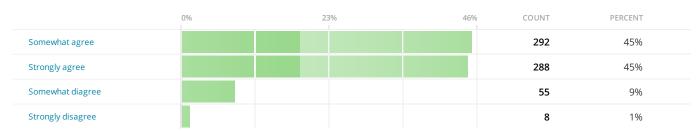
17 3%





There are quiet streets, without bike lanes, that are easy to get to on a bike. (Mandatory)

Answers 643 Skips 17 3%



Somewhat agree

Strongly agree

Strongly disagree

#### Answers Skips 643 17 There is a high crime rate in my neighborhood. (Mandatory) 97% 3% 19% 38% COUNT PERCENT Somewhat disagree 242 38% Somewhat agree 185 29% Strongly disagree 160 25% Strongly agree 56 9% Skips Answers The speed of traffic on most nearby streets is usually slow. (Mandatory) 643 17 97% 3% 0% 21% 42% COUNT PERCENT 270 42% Somewhat disagree Somewhat agree 251 39% Strongly disagree 83 13% Strongly agree 39 6% Answers Skips 643 17 Most drivers exceed the posted speed limits in my neighborhood. (Mandatory) 97% 3% 0% 21% COUNT PERCENT Somewhat agree 268 42% Strongly agree 210 33% Somewhat disagree 148 23% Strongly disagree 17 3% Skips Answers 643 17 Streets in my neighborhood are poorly maintained. (Mandatory) 97% 3% 19.5% COUNT PERCENT 0% 39% 38% Somewhat disagree 246

37%

13%

12%

238

84

75

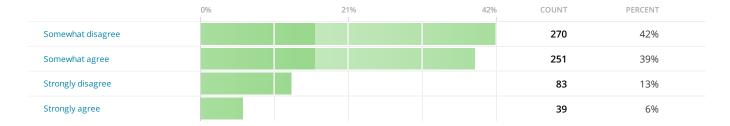
The speed of traffic on most nearby streets is usually slow. (Mandatory)

Answers 643

Skips 17

97%

**1**/ 3%



Question 43

Most drivers exceed the posted speed limits in my neighborhood. (Mandatory)

Answers 643

Skips 17

97%

3%

|                   | 0% | 2 | 1% | 42% | COUNT | PERCENT |  |
|-------------------|----|---|----|-----|-------|---------|--|
| Somewhat agree    |    |   |    |     | 268   | 42%     |  |
| Strongly agree    |    |   |    |     | 210   | 33%     |  |
| Somewhat disagree |    |   |    |     | 148   | 23%     |  |
| Strongly disagree |    |   |    |     | 17    | 3%      |  |



Streets in my neighborhood are poorly maintained. (Mandatory)

Answers 643

Skips 17

97%

3%

|                   | 0% | 19 | .5% | 39% | COUNT | PERCENT |
|-------------------|----|----|-----|-----|-------|---------|
| Somewhat disagree |    |    |     |     | 246   | 38%     |
| Somewhat agree    |    |    |     |     | 238   | 37%     |
| Strongly agree    |    |    |     |     | 84    | 13%     |
| Strongly disagree |    |    |     |     | 75    | 12%     |



Most people who are important to me, for example my family and friends, think I should bike more. (*Mandatory*)

Answers **643** 97%

Skips **17** 3%

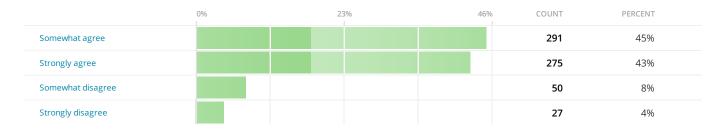
|                   | 0% | 16 | 5% | 329 | 6 COUNT | PERCENT |
|-------------------|----|----|----|-----|---------|---------|
| Somewhat agree    |    |    |    |     | 201     | 31%     |
| Somewhat disagree |    |    |    |     | 198     | 31%     |
| Strongly disagree |    |    |    |     | 145     | 23%     |
| Strongly agree    |    |    |    |     | 99      | 15%     |

46

Most people who are important to me, for example my family and friends, would support me in using a bike more. (Mandatory)

Answers 643 97%

Skips 17 3%



People I live with ride a bike to get to places, such as errands, shopping, and work. (Mandatory)

0%

Answers 643 97%

31%

Skips 17 3%

COUNT PERCENT 195 30% 185 29% 123 19%

Strongly agree Somewhat agree Strongly disagree Somewhat disagree 96 15% Not applicable (I live by myself) 44 7%

15.5%

Many of my friends ride a bike to get to places, such as errands, shopping, and work. (Mandatory)

Answers 643 97% Skips 17 3%

|                   | 0% | 21. | .5% | 43% | COUNT | PERCENT |  |
|-------------------|----|-----|-----|-----|-------|---------|--|
| Somewhat agree    |    |     |     |     | 272   | 42%     |  |
| Strongly agree    |    |     |     |     | 205   | 32%     |  |
| Somewhat disgree  |    |     |     |     | 120   | 19%     |  |
| Strongly disagree |    |     |     |     | 46    | 7%      |  |

Skips

17

3%

PERCENT

28%

26% 17%

16%

14%

PERCENT 43%

40%

13%

4%

Skips

17

3%



I feel a personal obligation to bicycle instead of driving for everyday travel. (*Mandatory*)

Answers **643** 97%

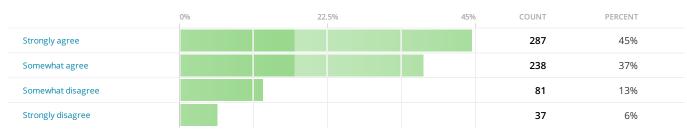
Skips **17** 3%

|                   | 0% | 17 | .5% | 35% | COUNT | PERCENT |  |
|-------------------|----|----|-----|-----|-------|---------|--|
| Somewhat agree    |    |    |     |     | 225   | 35%     |  |
| Strongly agree    |    |    |     |     | 171   | 27%     |  |
| Somewhat disagree |    |    |     |     | 162   | 25%     |  |
| Strongly disagree |    |    |     |     | 85    | 13%     |  |



I know where safe bike routes are in my neighborhood. (Mandatory)

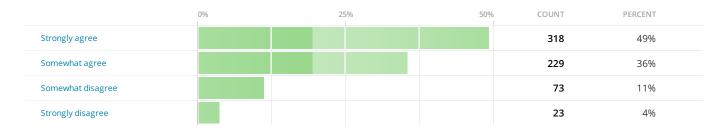
Answers **643** 97%



Many of the places I need to get to regularly are within biking distance of my home. (Mandatory)

Answers 643 97%

Skips 17 3%





I don't have time to bike places instead of driving. (Mandatory)

Answers 643 97%

Skips 17 3%

|                   | 0% | 18 | .5% | 37% | COUNT | PERCENT |  |
|-------------------|----|----|-----|-----|-------|---------|--|
| Somewhat disagree |    |    |     |     | 233   | 36%     |  |
| Somewhat agree    |    |    |     |     | 180   | 28%     |  |
| Strongly disagree |    |    |     |     | 175   | 27%     |  |
| Strongly agree    |    |    |     |     | 55    | 9%      |  |



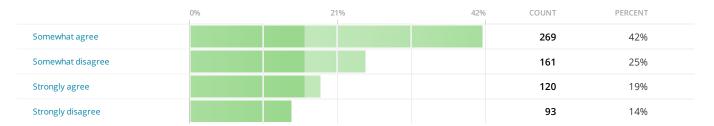
Biking for commuting or transportation requires me to wear different clothes than normal. (Mandatory)

Answers 643

97%

Skips

17 3%





I don't like wearing a bike helmet. (Mandatory)

Answers 643 Skips 17

97%

|                   | 0% | 20% | 40% | COUNT | PERCENT |
|-------------------|----|-----|-----|-------|---------|
| Strongly disagree |    |     |     | 252   | 39%     |
| Somewhat agree    |    |     |     | 169   | 26%     |
| Somewhat disagree |    |     |     | 112   | 17%     |
| Strongly agree    |    |     |     | 110   | 17%     |

I know how to ride a bike safely in traffic. (Mandatory)

Answers 643 Skips 17

97%

3%

|                   | 0% | 2 | 4% | 48% | COUNT | PERCENT |  |
|-------------------|----|---|----|-----|-------|---------|--|
| Strongly agree    |    |   |    |     | 303   | 47%     |  |
| Somewhat agree    |    |   |    |     | 232   | 36%     |  |
| Somewhat disagree |    |   |    |     | 77    | 12%     |  |
| Strongly disagree |    |   |    |     | 31    | 5%      |  |

I would like to learn how to ride more safely in traffic. (Mandatory)

Answers 643 97% Skips

17 3%

|                   | 0% | 21. | 5% | 43% | COUNT | PERCENT |  |
|-------------------|----|-----|----|-----|-------|---------|--|
| Somewhat agree    |    |     |    |     | 276   | 43%     |  |
| Somewhat disagree |    |     |    |     | 152   | 24%     |  |
| Strongly agree    |    |     |    |     | 123   | 19%     |  |
| Strongly disagree |    |     |    |     | 92    | 14%     |  |



There is secure, long-term bike parking at my work or school, such as bike lockers, a bike room/cage, or a bike parking station. (Mandatory)

Answers 643

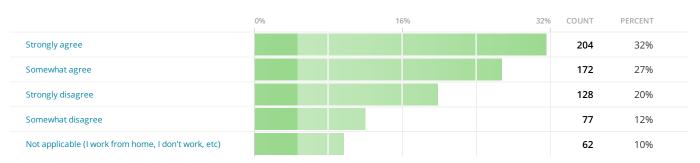
97%

Answers

Skips

17 3%

Skips





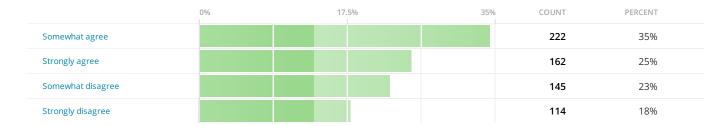
| 60 I would feel comfor | I would feel comfortable riding my bike when it is raining. ( <i>Mandatory</i> ) |    |      |     |       | <b>643</b> 97% | <b>17</b> 3% |
|------------------------|--|----|------|-----|-------|----------------|--------------|
|                        | 0%   | 15 | 5.5% | 31% | COUNT | PERCENT        |              |
| Strongly disagree      |  |    |      |     | 199   | 31%            |              |
| Somewhat agree         |  |    |      |     | 188   | 29%            |              |
| Somewhat disagree      |  |    |      |     | 175   | 27%            |              |
| Strongly agree         |  |    |      |     | 81    | 13%            |              |

## Question 61

I would feel comfortable riding my bike in my neighborhood after dark. (*Mandatory*)

Answers **643** 97%

17 3%





If or when I ride a bike I'm concerned about being hit by a motor vehicle. (*Mandatory*)

Answers 643

Skips 17

97%

3%

|                   | 0% | 26 | % | 52% | COUNT | PERCENT |  |
|-------------------|----|----|---|-----|-------|---------|--|
| Strongly agree    |    |    |   |     | 329   | 51%     |  |
| Somewhat agree    |    |    |   |     | 246   | 38%     |  |
| Somewhat disagree |    |    |   |     | 58    | 9%      |  |
| Strongly disagree |    |    |   |     | 10    | 2%      |  |



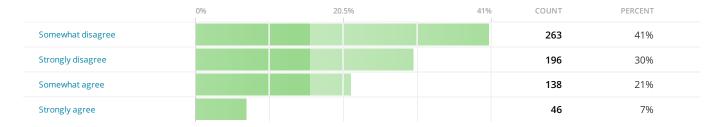
If or when I ride a bike I'm concerned about being hit by another bicyclist. (*Mandatory*)

Answers 643

Skips

97%

**17** 3%





If or when I ride a bike I'm concerned about falling off my bike. (Mandatory)

Answers 643

Skips

97%

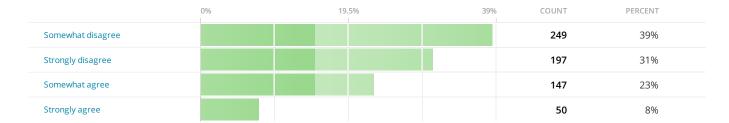
**17** 3%

|                   | 0% | 21 | 1.5% | 43% | COUNT | PERCENT |
|-------------------|----|----|------|-----|-------|---------|
| Strongly disagree |    |    |      |     | 273   | 42%     |
| Somewhat disagree |    |    |      |     | 191   | 30%     |
| Somewhat agree    |    |    |      |     | 128   | 20%     |
| Strongly agree    |    |    |      |     | 51    | 8%      |

If or when I ride a bike I'm concerned about not being able to quickly get home in case something comes up. (Mandatory)

Answers **643** 97%

17 3%



Question 66

If or when I ride a bike I'm concerned about having my bicycle stolen. (Mandatory)

Answers **643** 97%

Skips **17** 3%

COUNT PERCENT 0% 24% 48% 306 48% Strongly agree Somewhat agree 241 37% 69 11% Somewhat disagree Strongly disagree 27 4%



If or when I ride a bike I'm concerned about getting a flat tire or mechanical problem. (*Mandatory*)

Answers 643

17 3%

97% 3%

PERCENT

42%

|                   | 0% | 2 | 1% | 42% | COUNT | PERCENT |  |
|-------------------|----|---|----|-----|-------|---------|--|
| Somewhat agree    |    |   |    |     | 269   | 42%     |  |
| Somewhat disagree |    |   |    |     | 212   | 33%     |  |
| Strongly agree    |    |   |    |     | 81    | 13%     |  |
| Strongly disagree |    |   |    |     | 81    | 13%     |  |



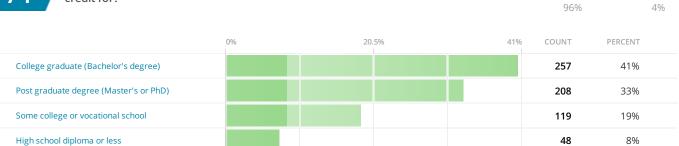
If or when I ride a bike I'm concerned about dealing with aggressive motorists (*Mandatory*)

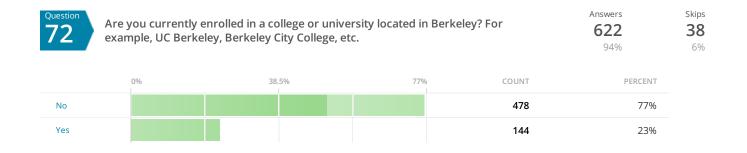
Answers **643** 97%

Skips **17** 

|                   | 0% | 2 | 2% | 44% | COUNT | PERCENT |  |
|-------------------|----|---|----|-----|-------|---------|--|
| Strongly agree    |    |   |    |     | 281   | 44%     |  |
| Somewhat agree    |    |   |    |     | 250   | 39%     |  |
| Somewhat disagree |    |   |    |     | 85    | 13%     |  |
| Strongly disagree |    |   |    |     | 27    | 4%      |  |







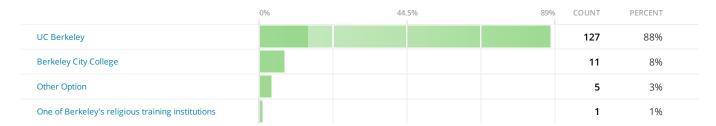
Which institution are you enrolled at? If you are enrolled at more than one, please select the school you take most of your classes at.

144

Skips **516** 

22%

516 78%



Question 74

What is your ethnicity?

Answers 626

Skips

95%

**34** 5%

|                        | 0% | 34 | 1.5% | 69% | COUNT | PERCENT |
|------------------------|----|----|------|-----|-------|---------|
| White/Caucasian        |    |    |      |     | 428   | 68%     |
| Asian                  |    |    |      |     | 88    | 14%     |
| Latino/Hispanic        |    |    |      |     | 41    | 7%      |
| Black/African American |    |    |      |     | 40    | 6%      |
| Other Option           |    |    |      |     | 15    | 2%      |
| American Indian        |    |    |      |     | 0     | 0%      |




Do you own or rent the house or apartment in which you live?

Answers **627** 95%

Skips

**33** 5%



What part of Berkeley do you live in? Select your zip code.

Answers 629 95%

Skips 31 5%

|       | 0% | 13% | 26% | COUNT | PERCENT |  |
|-------|----|-----|-----|-------|---------|--|
| 94702 |    |     |     | 162   | 26%     |  |
| 94703 |    |     |     | 148   | 24%     |  |
| 94704 |    |     |     | 109   | 17%     |  |
| 94705 |    |     |     | 88    | 14%     |  |
| 94707 |    |     |     | 45    | 7%      |  |
| 94720 |    |     |     | 30    | 5%      |  |
| 94709 |    |     |     | 24    | 4%      |  |
| 94710 |    |     |     | 20    | 3%      |  |
| 94706 |    |     |     | 2     | 0%      |  |
| 94701 |    |     |     | 1     | 0%      |  |
| 94708 |    |     |     | 0     | 0%      |  |
| 94712 |    |     |     | 0     | 0%      |  |

| Question | 1 |
|----------|---|
| 77       |   |
| //       | 7 |

Do you want to receive updates about bicycle improvements in Berkeley? If so, please provide an email.

Answers 132 20%

Skips 528