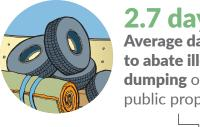
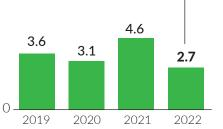
PERFORMANCE AND WORK MEASURES, APRIL 2023

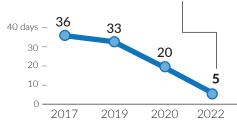
CUSTOMER SERVICE



2.7 days Average days to abate illegal **dumping** on public property

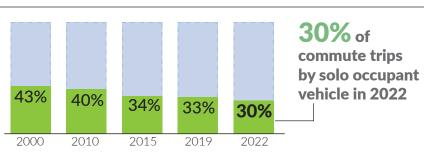


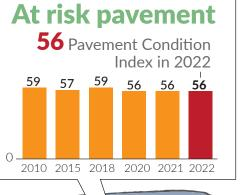
5 days Average days to fill pothole

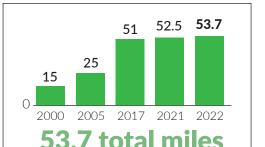





INFRASTRUCTURE PERFORMANCE







53.7 total miles of bicycle infrastructure

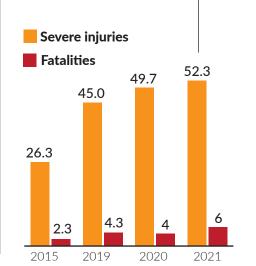


8.53 8.62 2010 lane 17.37 miles treated 2015 in 2022 11.39 miles 7.19 miles 8.53 2022 miles



80% drop in sidewalk backlog

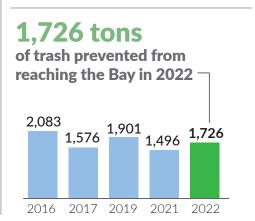
Three year average of severe injuries / fatalities on City streets in 2021



Environmental Compliance with Storm and Sewer Requirements

95% Storm and 100% Sewer

(2021: Storm 95%/ Sewer 100%, 2020: Storm 95%/ Sewer 100%, 2019:100%, 2015: 100%, 2010: 100% 2000: 95%/100%)



29 acres treated by Green Infrastructure in 2022

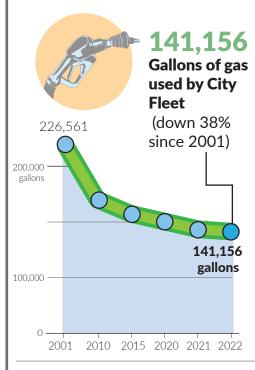


Less trash to landfills 73,075 landfilled tons in 2021 93,896 91.579 73,075 75,106 tons 65,990 2010 2018 2019 2020 2021

INTERNAL SERVICES

75 City Owned Electric Chargers as of March 2022. (2021: 51, 2015:0)







Accredited

by the American Public Works **Association?** Yes, in 2000 and re-accredited 2004, 2009, 2014, and 2018.

98.61% of staff time at work without injury in 2022 (2021: 99.3%, 2020: 99.89%, 2019: 98.5%, 2018: 99.54%)